

The following document was not prepared by the Office of the State Auditor, but was prepared by and submitted to the Office of the State Auditor by a private CPA firm. The document was placed on this web page as it was submitted. The Office of the State Auditor assumes no responsibility for its content or for any errors located in the document. Any questions of accuracy or authenticity concerning this document should be submitted to the CPA firm that prepared the document. The name and address of the CPA firm appears in the document.

City of Corinth Mississippi

TOMMY IRWIN, MAYOR VICKIE ROACH, CITY CLERK RALPH DANCE, CHIEF OF POLICE PHONE 662-286-6644 FAX 662-287-7240 EMAIL tommy@cityofcorinthms.com



BUILDING

300.CHILDS STREET P.O. BOX 669 CORINTH, MISSISSIPPI 38835-0669 ALDERMEN MIKE HOPKINS ANDREW "BUBBA" LABAS BEN ALBARRACIN A.L. "CHIP" WOOD, III J.C. HILL MICHAEL MCFALL

AT-LARGE WARD 1 WARD 2 WARD 3 WARD 4 WARD 5

June 18, 2018

State of Mississippi Office of the State Auditor P.O. Box 956 Jackson, MS 39205

Re: City of Corinth FY2017 Audit Report

Dear Sir:

Please find enclosed the city of Corinth's most recent audit (FY2017). If there is any additional information needed, please let me know.

Sincerely,

Vickie Roach City Clerk

Enclosure

RECEIVED JUN 2 1 2018

CITY OF CORINTH, MISSISSIPPI

AUDITED FINANCIAL STATEMENTS

FOR THE YEAR ENDED SEPTEMBER 30, 2017



JUN 2 1 2018

CITY OF CORINTH, MISSISSIPPI CORINTH, MISSISSIPPI

Table of Contents

INDEPENDENT AUDITORS' REPORT	1-3
MANAGEMENT'S DISCUSSION AND ANALYSIS	4
Management's Discussion and Analysis	5-12
DACIO FINIANICIAL CTATEMENTO	13
BASIC FINANCIAL STATEMENTS Government-wide Financial Statements	13
Statement of Net Position	14
Statement of Activities	15
Governmental Funds Financial Statements	
Balance Sheet - Governmental Funds	16
Reconciliation of Governmental Funds Balance Sheet	
to the Statement of Net Position	17
Statement of Revenues, Expenditures, and Changes in	
Fund Balances - Governmental Funds	18
Reconciliation of the Governmental Funds Statement	
of Revenues, Expenditures, and Changes in Fund Balances	
to the Statement of Activities	19
Proprietary Funds Financial Statements	
Statement of Net Position - Proprietary Funds	20
Statement of Revenues, Expenses, and Changes in Fund	0.1
Net Position - Proprietary Funds	21
Statement of Cash Flows - Proprietary Funds	22
Fiduciary Funds Financial Statements	23
Statement of Fiduciary Net Position Statement of Changes in Fiduciary Net Position	24
Notes to the Financial Statements	25-45
Notes to the financial Statements	20 40
REQUIRED SUPPLEMENTARY INFORMATION	46
Budgetary Comparison Schedule - General Fund	47
Schedule of the City's Proportionate Share of the Net Pension Liability	48
Schedule of City Contributions	49
Notes to the Required Supplementary Information	50-51
CURRIC EMENTARY INFORMATION	50
SUPPLEMENTARY INFORMATION Combining Release Charles Construence and Friends	52 53
Combining Balance Sheet - Other Governmental Funds Combining Statement of Revenues, Expenditures, and Changes in Fund	55
Balances - Other Governmental Funds	54
Schedule of Expenditures of Federal Awards	55-56
Schedule of Expericitation of Federal Arrando	00 00
OTHER INFORMATION	57
Schedule of Surety Bonds for Municipal Officials	58
REPORTS ON INTERNAL CONTROL AND COMPLIANCE	59
Independent Auditors' Report on Internal Control Over	
Financial Reporting and on Compliance and Other Matters	
Based on an Audit of Financial Statements Performed in	60-61
Accordance with Government Auditing Standards	00-01
Independent Auditors' Report on Compliance for Each Major Federal Program and Report on Internal Control Over Compliance Required by the Uniform Guidance	62-63
Report of internal control over compliance nequired by the official dutance	02-03
INDEPENDENT AUDITORS' REPORT ON COMPLIANCE WITH STATE LAWS AND REGULATIONS	64
Independent Auditors' Report on Compliance with State Laws and Regulations	65
SCHEDULE OF FINDINGS AND QUESTIONED COSTS	66
Schedule of Findings and Questioned Costs	67



Member of:

American Institute of Certified Public Accountants
Alabama Society of Certified Public Accountants
Mississippi Society of Certified Public Accountants

Certified Public Accountants

www.sparkscpas.com

INDEPENDENT AUDITORS' REPORT

Honorable Mayor and Board of Aldermen City of Corinth, Mississippi RECEIVED

JUN 2 1 2013

Report on the Financial Statements

We have audited the accompanying financial statements of the governmental activities, the business-type activities, each major fund, and the aggregate remaining fund information of the City of Corinth, Mississippi as of and for the year ended September 30, 2017, and the related notes to the financial statements, which collectively comprise the City of Corinth, Mississippi's basic financial statements as listed in the table of contents.

Management's Responsibility for the Financial Statements

Management is responsible for the preparation and fair presentation of these financial statements in accordance with accounting principles generally accepted in the United States of America; this includes the design, implementation, and maintenance of internal control relevant to the preparation and fair presentation of financial statements that are free from material misstatement, whether due to fraud or error.

Auditors' Responsibility

Our responsibility is to express opinions on these financial statements based on our audit. We conducted our audit in accordance with auditing standards generally accepted in the United States of America and the standards applicable to financial audits contained in *Government Auditing Standards*, issued by the Comptroller General of the United States. Those standards require that we plan and perform the audit to obtain reasonable assurance about whether the financial statements are free of material misstatement.

An audit involves performing procedures to obtain audit evidence about the amounts and disclosures in the financial statements. The procedures selected depend on the auditors' judgment, including the assessment of the risks of material misstatement of the financial statements, whether due to fraud or error. In making those risk assessments, the auditor considers internal control relevant to the entity's preparation and fair presentation of the financial statements in order to design audit procedures that are appropriate in the circumstances, but not for the purpose of expressing an opinion on the effectiveness of the entity's internal control. Accordingly, we express no such opinion. An audit also includes evaluating the appropriateness of accounting policies used and the reasonableness of significant accounting estimates made by management, as well as evaluating the overall presentation of the financial statements.

We believe that the audit evidence we have obtained is sufficient and appropriate to provide a basis for our unmodified and adverse audit opinions.

Basis for Adverse Opinion on the Aggregate Discretely Presented Component Units

The financial statements referred to above do not include financial data for the City's legally separate component units. Accounting principles generally accepted in the United States of America require financial data for those component units to be reported with financial data of the City's primary government unless the City also issues financial statements for the financial reporting entity that include the financial data for

Florence, Alabama Phone: (256)764-0991

Booneville, Mississippi Phone: (662)728-6172 **Red Bay, Alabama** Phone: (256)356-9375

Corinth, Mississippi Phone: (662)286-7082 Muscle Shoals, Alabama Phone: (256)314-5082

luka, Mississippi Phone: (662)423-5057 its component units. The City has not issued such reporting entity financial statements. Because of this departure from accounting principles generally accepted in the United States of America, the assets, deferred outflows of resources, liabilities, deferred inflows of resources, net position, revenues, and expenses of the aggregate discretely presented component units would have been presented as \$91,085,819, \$523,036, \$42,614,267, \$133,317, \$48,861,271, \$10,388,135, \$11,030,364, respectively.

Adverse Opinion

In our opinion, because of the significance of the matter described in the "Basis for Adverse Opinion on the Aggregate Discretely Presented Component Units" paragraph, the financial statements referred to above do not present fairly the financial position of the aggregate discretely presented component units of the City of Corinth, Mississippi, as of September 30, 2017, or the changes in financial position or cash flows thereof for the year then ended in accordance with accounting principles generally accepted in the United States of America.

Unmodified Opinions

In our opinion, the financial statements referred to above present fairly, in all material respects, the respective financial position of the governmental activities, the business-type activities, each major fund, and the aggregate remaining fund information of the City of Corinth, Mississippi, as of September 30, 2017, and the respective changes in financial position and, where applicable, cash flows thereof for the year then ended in accordance with accounting principles generally accepted in the United States of America.

Other Matters

Required Supplementary Information

Accounting principles generally accepted in the United States of America require that the management's discussion and analysis, budgetary comparison information, the Schedule of the City's Proportionate Share of the Net Pension Liability, and the Schedule of City Contributions on pages 5-12, 47, 48, and 49, respectively, be presented to supplement the basic financial statements. Such information, although not a part of the basic financial statements, is required by the Governmental Accounting Standards Board, who considers it to be an essential part of financial reporting for placing the basic financial statements in an appropriate operational, economic, or historical context. We have applied certain limited procedures to the required supplementary information in accordance with auditing standards generally accepted in the United States of America, which consisted of inquiries of management about the methods of preparing the information and comparing the information for consistency with management's responses to our inquiries, the basic financial statements, and other knowledge we obtained during our audit of the basic financial statements. We do not express an opinion or provide any assurance on the information because the limited procedures do not provide us with sufficient evidence to express an opinion or provide any assurance.

Other Information

Our audit was conducted for the purpose of forming opinions on the financial statements that collectively comprise the City of Corinth, Mississippi's basic financial statements. The accompanying Combining Balance Sheet – Other Governmental Funds, Combining Statement of Revenues, Expenditures and Changes in Fund Balances – Other Governmental Funds, Schedule of Expenditures of Federal Awards, as required by Title 2 U.S. Code of Federal Regulations Part 200, Uniform Administrative Requirements, Cost Principles, and Audit Requirements for Federal Awards, and the other information section, which includes the Schedule of Surety Bonds for Municipal Officials are presented for purposes of additional analysis and are not a required part of the basic financial statements.

The accompanying Combining Balance Sheet – Other Governmental Funds, Combining Statement of Revenues, Expenditures and Changes in Fund Balances – Other Governmental Funds, and Schedule of Expenditures of Federal Awards, as required by Title 2 U.S. Code of Federal Regulations Part 200, Uniform Administrative Requirements, Cost Principles, and Audit Requirements for Federal Awards are the responsibility of management and were derived from and relate directly to the underlying accounting and

other records used to prepare the basic financial statements. Such information has been subjected to the auditing procedures applied in the audit of the basic financial statements and certain additional procedures, including comparing and reconciling such information directly to the underlying accounting and other records used to prepare the basic financial statements or to the basic financial statements themselves, and other additional procedures in accordance with auditing standards generally accepted in the United States of America. In our opinion, the accompanying Combining Balance Sheet – Other Governmental Funds, Combining Statement of Revenues, Expenditures and Changes in Fund Balances – Other Governmental Funds, and Schedule of Expenditures of Federal Awards, as required by Title 2 U.S. Code of Federal Regulations Part 200, Uniform Administrative Requirements, Cost Principles, and Audit Requirements for Federal Awards are fairly stated, in all material respects, in relation to the basic financial statements as a whole.

The other information section, which includes the Schedule of Surety Bonds for Municipal Officials has not been subjected to the auditing procedures applied in the audit of the basic financial statements and, accordingly, we do not express an opinion or provide any assurance on it.

Other Reporting Required by Government Auditing Standards

The openers CPA Firm, t.C.

In accordance with *Government Auditing Standards*, we have also issued our report dated May 25, 2018, on our consideration of the City of Corinth, Mississippi's internal control over financial reporting and on our tests of its compliance with certain provisions of laws, regulations, contracts and grant agreements and other matters. The purpose of that report is solely to describe the scope of our testing of internal control over financial reporting and compliance and the results of that testing, and not to provide an opinion on the effectiveness of the City of Corinth, Mississippi's internal control over financial reporting or on compliance. That report is an integral part of an audit performed in accordance with *Government Auditing Standards* in considering City of Corinth, Mississippi's internal control over financial reporting and compliance.

The Sparks CPA Firm, P.C.

Certified Public Accountants Corinth, Mississippi

May 25, 2018

HECEIVED

MANAGEMENT'S DISCUSSION AND ANALYSIS

The following discussion and analysis of the City of Corinth, Mississippi's financial performance provides an overview of the City's financial activities for the year ended September 30, 2017. The intent of this discussion and analysis is to look at the City's performance as a whole. Readers are encouraged to review the financial statements and the notes to the financial statements to enhance their understanding of the City's financial performance.

FINANCIAL HIGHLIGHTS

- Total net position for 2017 decreased \$1,203,604, including a prior period adjustment of \$14,000, which represents a 4.74% decrease from fiscal year 2016. Total net position for 2016 decreased \$1,655,092, including a prior period adjustment of (\$337), which represents a 6.12% decrease from fiscal year 2015.
- General revenues amounted to \$12,221,760 and \$12,231,006, or 60.02% and 60.99% of all revenues for fiscal years 2017 and 2016, respectively. Program specific revenues in the form of charges for services and grants and contributions accounted for \$8,141,466 or 39.98% of total revenues for 2017, and \$7,822,694, or 39.01% of total revenues for 2016.
- The City had \$21,580,830 and \$21,708,455 in expenses for fiscal years 2017 and 2016; only \$8,141,466 for 2017 and \$7,822,694 for 2016 of these expenses was offset by program specific charges for services, grants and contributions. General revenues of \$12,221,760 for 2017 and \$12,231,006 were not adequate to provide for these programs.
- Among major funds, the General Fund had \$10,875,539 in revenues and \$10,467,504 in expenditures for 2017, and \$11,232,198 in revenues and \$10,925,488 in expenditures in 2016. The General Fund's fund balance increased by \$151,933 from 2016 to 2017 and increased by \$546,717 from 2015 to 2016.
- Capital assets, net of accumulated depreciation, decreased by \$1,376,124 for 2017 and increased by \$272,087 for 2016. The decrease for 2017 was due to the addition of land, buildings, mobile equipment, and furniture and equipment, and disposal of land, buildings, mobile equipment, and furniture and equipment coupled with the increase in accumulated depreciation.
- Long-term debt decreased by \$2,172,130 for 2017 and decreased by \$203,870 for 2016. The
 decrease for 2017 was due primarily to principal payments on outstanding long-term debt. The
 liability for compensated absences increased by \$4,657 for 2017 and decreased by \$54,136 for
 2016.

OVERVIEW OF THE FINANCIAL STATEMENTS

This discussion and analysis serves as an introduction to the City's basic financial statements, which include government-wide financial statements, fund financial statements, and notes to the financial statements. This report also contains required supplementary information, supplementary information, and other information.

Government-wide Financial Statements

The government-wide financial statements are designed to provide the reader with a broad overview of the City's finances. These statements consist of the Statement of Net Position and the Statement of Activities, which are prepared using the flow of economic resources measurement focus and the accrual basis of accounting. The current year's revenues and expenses are taken into account regardless of when cash is received or paid.

The Statement of Net Position presents information on all the City's nonfiduciary assets, deferred outflows, liabilities, and deferred inflows, with the differences between them reported as "net position." Over time, increases or decreases in the City's net position may serve as a useful indicator of whether its financial position is improving or deteriorating.

The Statement of Activities presents information showing how the City's net position changed during the most recent fiscal year. All changes in net position are reported as soon as the underlying event giving rise to the change occurs, regardless of the timing of related cash flows. Thus, revenues and expenses are reported in this statement for some items that will only result in cash flows in future fiscal periods.

The government-wide financial statements outline functions of the City that are principally supported by property taxes and sales taxes (governmental activities) and sewer and solid waste charges (business-type activities). The governmental activities of the City include general government, public safety, public works, culture and recreation, and interest on long-term debt.

Fund Financial Statements

A fund is a grouping of related accounts that is used to maintain control over resources that have been segregated for specific activities or objectives. The City uses fund accounting to ensure and demonstrate compliance with finance-related legal requirements. All of the funds of the City can be divided into three categories: governmental funds, proprietary funds, and fiduciary funds.

Governmental funds – Most of the City's general activities are reported in its governmental funds. Governmental funds are used to account for essentially the same functions reported as governmental activities in the government-wide financial statements. However, governmental funds are accounted for using the modified accrual basis of accounting and the flow of current financial resources measurement focus. The approach focuses on near-term inflows and outflows of spendable resources, as well as balances of spendable resources available at year end. The governmental fund statements provide a detailed view of the City's near-term financing requirements.

Because the focus of governmental funds is narrower than that of the government-wide financial statements, it is useful to compare the information presented for governmental funds with similar information presented for governmental activities in the government-wide financial statements. By doing so, the reader may gain a better understanding of the long-term impact of the City's near-term financing decisions. The governmental funds Balance Sheet is reconciled to the Statement of Net Position, and the governmental funds Statement of Revenues, Expenditures, and Changes in Fund Balances is reconciled to the Statement of Activities to facilitate this comparison between governmental funds and governmental activities.

Information is presented separately in the governmental funds Balance Sheet and in the governmental funds Statement of Revenues, Expenditures, and Changes in Fund Balances for all major funds. All non-major funds are combined and presented in these reports as other governmental funds.

Proprietary funds – Proprietary funds are used to account for the same functions reported as business-type activities in the government-wide financial statements, only in more detail. The City uses proprietary funds to account for the operations of the sewer system and solid waste system.

Fiduciary funds – Fiduciary funds are used to account for resources held for the benefit of parties outside the City. Fiduciary funds are not reflected in the government-wide financial statements because resources of those funds are not available to support the City's own programs. These funds are reported using the accrual basis of accounting. The City is responsible for ensuring that the assets reported in these funds are used for their intended purpose.

Reconciliation of Government-wide and Fund Financial Statements

The financial statements include two schedules that reconcile the amounts reported on the governmental funds financial statements (modified accrual basis of accounting) with government-wide financial statements (accrual basis of accounting). The following summarizes the major differences between the two statements:

Capital assets used in governmental activities are not reported on governmental funds financial statements.

Capital outlay spending results in capital assets on government-wide financial statements but is reported as expenditures on the governmental funds financial statements.

Bond and note proceeds result in liabilities on government-wide financial statements but are recorded as other financing sources on the governmental funds financial statements.

A net pension liability results in a liability on the government-wide financial statements but is not reported on governmental funds financial statements.

Certain other outflows represent either increases or decreases in liabilities on the government-wide financial statements but are reported as expenditures on the governmental funds financial statements.

Notes to the financial statements

The notes provide additional information that is essential to a full understanding of the data provided in the government-wide and fund financial statements. The notes to the financial statements can be found immediately following the basic financial statements.

Required Supplementary Information

In addition to the basic financial statements and accompanying notes, this report also presents budgetary comparison schedules, Schedule of the City's Proportionate Share of the Net Pension Liability, and Schedule of City Contributions as required supplementary information. The City adopts an annual operating budget for all governmental funds. A budgetary comparison schedule has been provided for the General Fund and each additional major special revenue fund as required by the Governmental Accounting Standards Board.

Supplementary Information

Additionally, a Schedule of Expenditures of Federal Awards as required by Title 2 U.S. Code of Federal Regulations Part 200, Uniform Administrative Requirements, Cost Principles, and Audit Requirements for Federal Awards, a Combining Balance Sheet - Other Governmental Funds, and a Combining Statement of Revenues, Expenditures, and Changes in Fund Balances - Other Governmental Funds can be found in this report.

Other Information

Although not a required part of the basic financial statements, the Schedule of Surety Bonds for Municipal Officials is presented for purposes of additional analysis as required by the Mississippi Office of the State Auditor.

GOVERNMENT-WIDE FINANCIAL ANALYSIS

Net position

Net position may serve over time as a useful indicator of the City's financial position. Assets and deferred outflows of resources exceeded liabilities and deferred inflows of resources by \$24,179,495 as of September 30, 2017.

The largest portion of the City's net position, 100.00%, reflects its investment in capital assets (e.g., land, buildings, infrastructure, and equipment), less any related debt used to acquire those assets that is still outstanding. The City uses these capital assets to provide services to its citizens; however, these assets are not available for future spending. Although the City's investment in capital assets is reported net of related debt, it should be noted that the resources needed to repay this debt must be provided from other sources, since the capital assets themselves cannot be used to liquidate these liabilities.

The City's financial position is a product of several financial transactions including the net result of activities, the acquisition and payment of debt, the acquisition and disposal of capital assets and the depreciation of capital assets.

Table 1 presents a summary of the City's net position at September 30, 2017 and September 30, 2016.

Table 1
City of Corinth's Statement of Net Position

	Governme	ntal Activities	Business-Typ	pe Activities	To	otal
	2017	2016	2017	2016	2017	2016
Current and Other Assets \$ Capital Assets, Net	12,131,677 14,219,612	\$ 12,756,313 \$ 13,720,717	4,412,663 \$ 44,293,712	4,388,350 46,168,731	\$ 16,544,340 58,513,324	\$ 17,144,663 59,889,448
Total Assets	26,351,289	26,477,030	48,706,375	50,557,081	75,057,664	77,034,111
Deferred Outflows of Resources	1,973,976	2,699,016	671,652	828,896	2,645,628	3,527,912
Current Liabilities Long-Term Debt Net Pension Liability	346,919 4,886,205 12,057,743	427,850 5,375,943 13,148,714	78,230 28,089,207 3,019,177	79,796 29,771,599 3,253,345	425,149 32,975,412 15,076,920	507,646 35,147,542 16,402,059
Total Liabilities	17,290,867	18,952,507	31,186,614	33,104,740	48,477,481	52,057,247
Deferred Inflows of Resources	4,612,806	2,990,674	433,510	131,003	5,046,316	3,121,677
Net Position Net Investment in Capital Assets Restricted Unrestricted	9,648,678 1,411,517 (4,638,603)	8,655,435 1,805,829 (3,228,399)	16,260,048 - 1,497,855	16,452,578 - 1,697,656	25,908,726 1,411,517 (3,140,748)	25,108,013 1,805,829 (1,530,743)
Total Net Position \$	6,421,592	\$_7,232,865_\$	5_17,757,903_\$	18,150,234	\$_24,179,495_	\$_25,383,099

Additional information on unrestricted net position:

In connection with the application of standards on accounting and financial reporting for pensions, management presents the following additional information:

Total unrestricted net position (deficit)	\$ (3, 140, 748)
Less unrestricted deficit in net position resulting from recognition of the net pension	
liability, including the deferred outflows and deferred inflows related to pensions	14,837,631
Unrestricted net position, exclusive of the net pension liability effect	\$ 11,696,883

The following are significant current year transactions that have had an impact on the Statement of Net Position.

- The increase in net capital assets in the amount of \$498,895 in the governmental activities.
- The decrease in net capital assets in the amount of \$1,875,019 in the business-type activities.
- The principal retirement of \$492,456 of long-term debt in the governmental activities and \$1,682,489 in the business-type activities.

Changes in net position

The City's total revenues for the fiscal years ended September 30, 2017 and September 30, 2016 were \$20,363,226 and \$20,053,700, respectively. The total cost of all programs and services was \$21,580,830 for 2017 and \$21,708,455 for 2016.

Table 2 presents a summary of the changes in net position for the fiscal years ended September 30, 2017 and September 30, 2016.

JUN 2 1 2018

Table 2
Changes in the City of Corinth's Net Position

	Governmenta	s in the City of al Activities	Business-Typ		Total			
	2017	2016	2017	2016	2017	2016		
Revenues Program Revenues:								
•	\$ 799,068 \$	1,115,247 \$	5,346,687 \$	4,807,000 \$	6,145,755 \$	5,922,247		
and Contributions Capital Grants	1,440,351	1,123,674	-	-	1,440,351	1,123,674		
and Contributions General Revenues:	555,360	501,119	-	275,654	555,360	776,773		
Sales Taxes	7,516,491	7,664,624	-	-	7,516,491	7,664,624		
Property Taxes	3,693,229	3,580,052	-	-	3,693,229	3,580,052		
Other	872,738	939,104	139,302	47,226	1,012,040	986,330		
Total Revenues	14,877,237	14,923,820	5,485,989	5,129,880	20,363,226	20,053,700		
Expenses								
General Government	2,198,361	2,075,234	-	-	2,198,361	2,075,234		
Public Safety	6,381,270	5,999,668	-	-	6,381,270	5,999,668		
Public Works	3,787,566	2,997,474	-	-	3,787,566	2,997,474		
Culture and Recreation	1,916,730	2,151,351	-	-	1,916,730	2,151,351		
Sewer	-	-	3,291,793	3,324,312	3,291,793	3,324,312		
Solid Waste	-	-	2,064,166	1,973,762	2,064,166	1,973,762		
Pension Expense Interest on Long-Term	1,276,304	2,460,489	· , ,	· · · ·	1,276,304	2,460,489		
Debt	142,279	174,463	522,361	551,702	664,640	726,165		
Total Expenses	15,702,510	15,858,679	5,878,320	5,849,776	21,580,830	21,708,455		
Increase (Decrease) in Net Position	(825,273)	(934,859)	(392,331)	(719,896)	(1,217,604)	(1,654,755)		
Net Position-Beginning, as previously stated	7,232,865	8,184,513	18,150,234	18,853,678	25,383,099	27,038,191		
Prior Period Adjustment	14,000	(16,789)	<u>. </u>	16,452	14,000	(337)		
Net Position-Beginning, as restated	7,246,865	8,167,724	18,150,234	18,870,130	25,397,099	27,037,854		
Net Position-Ending	\$ <u>6,421,592</u> \$	7,232,865 \$	17,757,903 \$	18,150,234_\$	24,179,495	25,383,099		

Governmental activities

Governmental activities decreased the City's net position by \$825,273. The largest funding sources for the City's governmental activities, as a percent of total revenues, are sales taxes of \$7,516,491, or 50.52%, property taxes of \$3,693,229, or 24.82%, and operating grants and contributions of \$1,440,351, or 9.68%. The largest expense categories for the City's governmental activities are public safety (40.64%), public works (24.12%), and general government (14.00%).

Business-type activities

Business-type activities decreased the City's net position by \$392,331. Charges for services are the major revenue categories for the proprietary funds. The business-type activities revenues are comprised of \$3,628,738 for the sewer system and \$1,717,949 for the sanitation fund.

FINANCIAL ANALYSIS OF THE CITY'S FUNDS

As noted earlier, the City uses fund accounting to ensure and demonstrate compliance with finance-related legal requirements.

Governmental funds. The focus of the City's governmental funds is to provide information on current inflows, outflows, and balances of spendable resources. Such information is useful in assessing the City's financing requirements. In particular, unassigned fund balance may serve as a useful measure of the City's net resources available for spending at the end of the fiscal year.

The financial performance of the City as a whole is reflected in its governmental funds. As the City completed the year, its governmental funds reported a combined fund balance of \$8,549,559, a decrease of \$742,557 from the prior year. \$6,605,547 or 77.26% of the fund balance constitutes unassigned fund balance, which is available for spending at the City's discretion. The remaining fund balance of \$1,944,012, or 22.74% is either nonspendable, restricted, committed, or assigned to indicate that it is not available for spending except only for the purposes to which it is restricted, committed, or assigned.

The General Fund is the principal operating fund of the City. The increase in fund balance in the General Fund for the fiscal year was \$151,933, or 2.02%. The fund balance of Other Governmental Funds showed a decrease in the amount of \$894,490, or 50.93%. There were no other major governmental funds presented in the current fiscal year.

Proprietary Funds. The focus of the City's proprietary funds is the same as is provided in the government-wide financial statements, only in more detail. Unrestricted net position of the Sewer System Fund at year-end amounted to \$2,230,807. The decrease in net position amounted to \$178,040. Unrestricted net position of the Sanitation Enterprise Fund at year-end amounted to (\$732,952). The decrease in net position amounted to \$214,291.

BUDGETARY HIGHLIGHTS

During the year, the City revised the annual operating budget. Budget revisions were made to address and correct the original budgets to reflect more accurately the sources and uses of funding for the City.

A schedule showing the original and final budget amounts compared to the City's actual financial activity for the General Fund and each major special revenue fund is provided in this report as required supplementary information.

CAPITAL ASSETS AND DEBT ADMINISTRATION

Capital Assets. As of September 30, 2017, the City's total capital assets were \$86,841,701, including land, buildings, construction in progress, infrastructure, and equipment. This amount represents an increase of \$639,257 from the previous year, due primarily to infrastructure additions and purchase of equipment. Total accumulated depreciation as of September 30, 2017, was \$28,328,377, and total depreciation expense for the year was \$2,675,441, resulting in total net capital assets of \$58,513,324.

Table 3
City's Capital Assets, Net of Accumulated Depreciation

	Governmenta	al Activities	Business-Typ	oe Activities	Tot	al
	2017	2016	2017	2016	2017	2016
Land \$	674,483 \$	674,483	62,493 \$	62,493 \$	736,976 \$	736,976
Construction in Progress	931,047	530,187	-	-	931,047	530,187
Buildings	6,006,174	6,018,564	-	-	6,006,174	6,018,564
Infrastructure - Streets	9,133,756	8,348,746	-	-	9,133,756	8,348,746
Mobile Equipment	4,035,692	4,233,422	2,615,185	2,936,686	6,650,877	7,170,108
Furniture and Equipment	596,890	589,726	615,545	650,091	1,212,435	1,239,817
Sewer plant and building:	-	-	62,170,436	62,158,046	62,170,436	62,158,046
Less: Accumulated						
Depreciation	(7,158,430)	(6,674,411)	(21,169,947)	(19,638,585)	(28,328,377)	(26,312,996)
Total \$	14,219,612 \$	13,720,717	44,293,712 \$	46,168,731 \$	58,513,324 \$	59,889,448

Additional information on the City's capital assets can be found in Notes 1 and 5 included in this report.

Debt Administration. At September 30, 2017, the City had \$32,975,412 in outstanding long-term debt, of which \$2,225,840 is due within one year. The liability for compensated absences increased \$4,657 from the prior year.

Table 4
City's Outstanding Long-Term Debt

		Governme	nta	al Activities	 Business-Type Activities				Tot		
	_	2017		2016	 2017	_	2016		2017		2016
General obligation											
bonds payable	\$	4,010,000	\$	4,405,000	\$ -	\$	-	\$	4,010,000 \$;	4,405,000
Bond Premium		8,993		13,685	-		-		8,993		13,685
Bond Discount		(5,462)		(8,312)	-		-		(5,462)		(8,312)
Other loans payable		296,011		313,722	27,938,087		29,590,025		28,234,098	2	29,903,747
Capital leases payable		261,392		341,137	95,577		126,128		356,969		467,265
Compensated absences	S										
payable	_	315,271		310,711	 55,543	_	55,446		370,814	_	366,157
Total	\$_	4,886,205	\$ <u></u>	5,375,943	\$ 28,089,207	_ \$	29,771,599	\$	32,975,412 \$		35,147,542

Additional information on the City's long-term debt can be found in Notes 1 and 6 included in this report.

CURRENT ISSUES

The City of Corinth, Mississippi is financially stable.

The City has committed itself to financial excellence for many years. The City's system of financial planning, budgeting and internal financial control is well regarded. The City plans to continue its sound fiscal management to meet the challenges of the future.

The City actively pursues grant funding to supplement the local, state, and federal revenues.

CONTACTING THE CITY'S FINANCIAL MANAGEMENT

If you have any questions about this report or need additional financial information, contact the Mayor's Office of the City of Corinth, Mississippi, 300 Childs Street, Corinth, MS 38834.

BASIC FINANCIAL STATEMENTS

CITY OF CORINTH, MISSISSIPPI Statement of Net Position September 30, 2017

	Primary Government					
	Governmental	Business-type				
	Activities	Activities	Total			
ASSETS						
Cash and cash equivalents	\$ 7,936,239 \$	3,964,370 \$	11,900,609			
Property taxes receivable	2,639,977	-	2,639,977			
Accounts receivable		445,860	445,860			
Intergovernmental receivables	823,703	-	823,703			
Fines receivable (net of allowance for uncollectibles						
of \$414,647)	621,971	-	621,971			
Other receivables	105,787	-	105,787			
Due from other funds	4,000	2,433	6,433			
Capital assets, non-depreciable:	,	,	,			
Land	674,483	62,493	736,976			
Construction in progress	931,047		931,047			
Capital assets, net of accumulated depreciation	001,017		001,017			
Sewer plant and buildings		43,540,586	43,540,586			
Buildings	3,833,561		3,833,561			
•	7,304,102		7,304,102			
Infrastructure	1,284,929	612,607	1,897,536			
Mobile equipment						
Furniture and equipment	191,490	78,026	269,516			
Total Assets	26,351,289	48,706,375	75,057,664			
PETERDED OUTELOWS OF PEOOLIDOES						
DEFERRED OUTFLOWS OF RESOURCES	1 072 076	671 650	2 645 620			
Deferred outflows related to pensions	1,973,976 1,973,976	671,652 671,652	2,645,628			
Total Deferred Outflows of Resources	1,973,976	6/1,652	2,645,628			
LIABILITIES						
Accounts payable	230,986	23,898	254,884			
Accrued liabilities	69,917	8,092	78,009			
Amounts held in custody for others	16,834	0,032	16,834			
•	2,433	4,000	6,433			
Due to other funds	26,749	42,240	68,989			
Accrued interest payable	20,749	42,240	00,303			
Long-term liabilities	10.057.740	0.010.177	15 070 000			
Net pension liability	12,057,743	3,019,177	15,076,920			
Due within one year:	E44.070	4 740 007	0.005.040			
Capital debt	511,973	1,713,867	2,225,840			
Due in more than one year:						
Capital debt	4,058,961	26,319,797	30,378,758			
Non-capital debt	315,271	55,543	370,814			
Total Liabilities	17,290,867	31,186,614	48,477,481			
DEFENDED IN ELONG OF DECOURAGE						
DEFERRED INFLOWS OF RESOURCES	4 070 000	400 540	0.400.000			
Deferred inflows related to pensions	1,972,829	433,510	2,406,339			
Property taxes for future reporting period	2,639,977		2,639,977			
Total Deferred Inflows of Resources	4,612,806	433,510	5,046,316			
NET DOCITION						
NET POSITION	0.640.670	16,260,048	25 009 726			
Net investment in capital assets	9,648,678	10,200,040	25,908,726			
Restricted:						
Expendable:	000 000		050,000			
Debt service	256,908	•	256,908			
Public safety	351,918	-	351,918			
Culture and recreation	802,691		802,691			
Unrestricted	(4,638,603)	1,497,855	(3,140,748)			
Total Net Position	\$ 6,421,592 \$	17,757,903 \$	24,179,495			

The notes to the financial statements are an integral part of this statement.

CITY OF CORINTH, MISSISSIPPI Statement of Activities For the Year Ended September 30, 2017

		F	rogram Revenues	3	Net (Expense) F	Revenue and Changes in	Net Position
			Operation	Conital		Primary Government	
		Charges for	Operating Grants and	Capital Grants and	Governmental	Business-type	
Functions/Programs	Expenses	Services	Contributions	Contributions	Activities	Activities	Total
Primary government:							
Governmental activities:					(0.000.004)		(0.000.004)
General government	\$ 2,198,361	168,000	-	-	(2,030,361)		(2,030,361)
Public safety	6,381,270	623,434	295,478	-	(5,462,358)		(5,462,358)
Public works	3,787,566	7,634	810,420	555,360	(2,414,152)		(2,414,152)
Culture and recreation	1,916,730	•	334,453	•	(1,582,277)		(1,582,277)
Interest on long-term debt	142,279	•	-	-	(142,279)		(142,279)
Pension expense	1,276,304_				(1,276,304)		(1,276,304)
Total Governmental Activities	15,702,510	799,068	1,440,351	555,360	(12,907,731)		(12,907,731)
Business-type activities:							
Sewer	3,291,793	3,628,738	•	-	•	336,945	336,945
Solid waste	2,064,166	1,717,949	-	-	-	(346,217)	(346,217)
Interest on long-term debt	522,361					(522,361)	(522,361)
Total Business-Type Activities	5,878,320	5,346,687				(531,633)	(531,633)
Total Primary Government	\$ 21,580,830	6,145,755	1,440,351	555,360	(12,907,731)	(531,633)	(13,439,364)
	General revenue	es and transfers					
	Taxes:			\$;		
	Property				3,214,293		3,214,293
	Sales				7,516,491		7,516,491
	Franchise				472,780	-	472,780
	Gasoline				13,564	-	13,564
	Pro-rata roa	d			160,751		160,751
	In-lieu of tax	es			215,825	-	215,825
2	Homestead	reimbursement			263,111		263,111
•	Other permi	its and taxes			142,423		142,423
*-:5		ontributions not res	tricted to specific p	orograms	7,267	-	7,267
	Investment ea			•	9,242	1,982	11,224
· · ·		sale of capital ass	ets		(37,545)	161,284	123,739
	Other				79,317	975	80,292
ここス	Transfers				24,939	(24,939)	-
	Total Gener	al revenues and tra	ansfers		12,082,458	139,302	12,221,760
NO PT	Changes in Net	Position			(825,273)	(392,331)	(1,217,604)
~ EIVED	Net Position - B	eginning			7,232,865	18,150,234	25,383,099
> <		adjustment			14,000	-	14,000
V ⊏1		eginning, as restat	ed		7,246,865	18,150,234	25,397,099
∞ □	Net Position - E	inding		•	6,421,592	17,757,903	24,179,495

The notes to the financial statements are an integral part of this statement.

CITY OF CORINTH, MISSISSIPPI Balance Sheet - Governmental Funds September 30, 2017

	-	Major Fund General Fund	-	Other Governmental Funds		Total Governmental Funds
Assets:	-	, and		1 41145	•	1 0.100
Cash and cash equivalents Property taxes receivable Intergovernmental receivables Fines receivable, net Other receivables Due from other funds	\$	6,104,404 1,939,424 542,203 621,971 105,787 1,075,100	\$	1,831,835 700,553 281,500 - - - 5,097	\$	7,936,239 2,639,977 823,703 621,971 105,787 1,080,197
Total Assets	\$_	10,388,889	\$	2,818,985	\$	13,207,874
Liabilities: Accounts payable	\$	46,764	\$	184,222	\$	230,986 69,917
Accrued liabilities Amounts held in custody for others Due to other funds		69,917 16,834 6,222		1,072,408		16,834 1,078,630
Total Liabilities		139,737		1,256,630		1,396,367
Deferred Inflows of Resources: Unavailable revenue - property taxes Unavailable revenue - fines	_	1,939,424 621,971		700,553		2,639,977 621,971
Total Deferred Inflows of Resources		2,561,395		700,553		3,261,948
Fund Balances: Restricted:	•				•	251.010
Public safety Culture and recreation Debt service Committed:		- - -		351,918 802,691 283,657		351,918 802,691 283,657
Culture and recreation Unassigned	_	- 7,687,757		505,746 (1,082,210)		505,746 6,605,547
Total Fund Balances	_	7,687,757		861,802		8,549,559
Total Liabilities, Deferred Inflows, and Fund Balances	\$.	10,388,889	\$	2,818,985	\$	13,207,874

CITY OF CORINTH, MISSISSIPPI Reconciliation of Governmental Funds Balance Sheet to the Statement of Net Position September 30, 2017

		-	Amount
Total f	und balances for governmental funds	\$	8,549,559
	nts reported for governmental activities in the statement of net position are nt because:		
1.	Certain assets are not available to pay current period expenditures and therefore are not reported in the funds but are reported in the Statement of Net Position.		621,971
2.	Capital assets used in governmental activities are not financial resources and therefore are not reported in the funds:		
	Land Construction in progress Buildings Infrastructure - Streets Mobile equipment Furniture and equipment Accumulated depreciation	674,483 931,047 6,006,174 9,133,756 4,035,692 596,890 (7,158,430)	14,219,612
3.	Some liabilities, including net pension obligations, are not due and payable in the current period and, therefore, are not reported in the funds:		
	Net pension liability	(12,057,743)	
	Deferred outflows and inflows of resources related to pensions are applicable to future periods and, therefore, are not reported in the funds:		
	Deferred outflows of resources related to pensions Deferred inflows of resources related to pensions	1,973,976 (1,972,829)	(12,056,596)
4.	Long-term liabilities and related accrued interest are not due and payable in the current period and, therefore, are not reported in the funds:		
	General obligation bonds payable Other loans payable Capital leases payable Compensated absences payable Accrued interest payable Bond premium	(4,010,000) (296,011) (261,392) (315,271) (26,749) (8,993)	
	Bond discount	5,462	(4,912,954)
Net po	sition of governmental activities	\$ _	6,421,592

CITY OF CORINTH, MISSISSIPPI Statement of Revenues, Expenditures and Changes in Fund Balances Governmental Funds For the Year Ended September 30, 2017

	_	Major Fund				
		General		Other Governmental		Total Governmental
		Fund		Funds		Funds
Revenues:	-	T GIIG		1 41145	-	T dilido
Property taxes	\$	2,410,696	\$	833,982	\$	3,244,678
Licenses and permits		615,203		-		615,203
Intergovernmental revenues		6,956,715		3,185,620		10,142,335
Charges for services		182,339		-		182,339
Fines and forfeitures		623,113		-		623,113
Miscellaneous revenues	-	87,473		813	-	88,286
Total Revenues	-	10,875,539		4,020,415	-	14,895,954
Expenditures:						
Current:						
General government		2,150,153		-		2,150,153
Public safety		6,193,733		96,988		6,290,721
Public works		2,037,504		2,578,256		4,615,760
Culture and recreation		-		1,923,427		1,923,427
Debt service:		70.745		440.744		400.450
Principal		79,745		412,711		492,456
Interest Other		6,369		156,577 3,320		162,946 3,320
Total Expenditures	-	10,467,504		5,171,279	-	15,638,783
	•		• •		-	
Excess (Deficiency) of Revenues		400.005		(4.450.004)		(740,000)
Over (Under) Expenditures	-	408,035		(1,150,864)	-	(742,829)
Other Financing Sources (Uses):						
Proceeds from sale of capital assets		272		<u>.</u>		272
Operating transfers in		-		256,374		256,374
Operating transfers out	-	(256,374)			_	(256,374)
Total Other Financing Sources (Uses)	-	(256,102)		256,374	-	272
Net Change in Fund Balances	-	151,933		(894,490)	_	(742,557)
Fund Balances:						
October 1, 2016	_	7,535,824		1,756,292	_	9,292,116
September 30, 2017	\$_	7,687,757	\$	861,802	\$_	8,549,559

CITY OF CORINTH, MISSISSIPPI

Reconciliation of the Governmental Funds Statement of Revenues, Expenditures and Changes in Fund Balances to the Statement of Activities For the Year Ended September 30, 2017

			Amount
Net char	nge in fund balances - total governmental funds	:	(742,557)
	reported for governmental activities in the statement les are different because:		
1.	Governmental funds report capital outlays as expenditures; however, in the statement of activities, the cost of capital assets is allocated over their estimated useful lives as depreciation expense. In the current period, these amounts are: Capital outlay Depreciation expense	\$ 1,323,301 (825,800)	497,501
2.	In the statement of activities, only the gain/loss on the sale of assets is reported, while in the governmental funds, the proceeds from the sale increases financial resources. Thus, the change in net position differs from the change in fund balance by the cost of the assets sold.		(37,545)
3.	In the statement of activities, capital assets reassigned from proprietary funds are reported as transfers, while there is no reporting in the governmental funds.		24,939
4.	In the statement of activities, revenues related to court fines receivable are reported; however, these revenues do not provide current financial resources and are not reported as revenues in the funds.		(6,383)
5.	This issuance of long-term debt provides current financial resources to governmental funds, while the repayment of the principal of long-term debt consumes the current financial resources of governmental funds. Neither transaction, however, has any effect on net position:		
	Payments of debt principal Accrued interest payable	492,456 22,145	514,601
6.	Some items relating to pensions and reported in the statement of activities do not provide or require the use of current financial resources and, therefore, are not reported as revenues/expenditures in the governmental funds. These activities include: Pension expense for the current year	(1,276,304)	
	Pension contributions made subsequent to the measurement date	203,193	(1,073,111)
7.	Some items reported in the statement of activities do not provide or require the use of current financial resources and therefore are not reported as revenues/expenditures in governmental funds. These activities include:		
	Change in compensated absences Amortization of bond premiums	(4,560) 4,692	
	Amortization of bond discounts	(2,850)	(2,718)
Change	in net position of governmental activities		\$ (825,273)

CITY OF CORINTH, MISSISSIPPI Statement of Net Position Proprietary Funds September 30, 2017

Business-type Activities

		Proprietary Funds				
	•	Sewer System		Sanitation Enterprise		
		Fund		Fund	_	Totals
Assets:	•				_	
Current assets:						
Cash and cash equivalents	\$	3,360,641	\$	603,729	\$	3,964,370
Accounts receivable		302,547		143,313		445,860
Due from other funds	_			2,433	_	2,433
Total current assets	-	3,663,188		749,475	_	4,412,663
Noncurrent assets:						
Capital assets:						
Land		17,500		44,993		62,493
Construction in progress		-		•		-
Sewer plant and buildings		62,170,436		-		62,170,436
Mobile equipment		1,099,452		1,515,733		2,615,185
Furniture and equipment		611,817		3,728		615,545
Less accumulated depreciation	_	(19,981,610)		(1,188,337)	_	(21,169,947)
Total net capital assets		43,917,595		376,117		44,293,712
Total noncurrent assets		43,917,595		376,117		44,293,712
Total assets		47,580,783		1,125,592	_	48,706,375
Deferred outflows of resources:						
Deferred outflow - pension		325,216		346,436		671,652
Total deferred outflows of resources	•	325,216		346,436	-	671,652
Total deferred outflows of resources	•	020,210		040,400	-	071,002
Total assets and deferred outflows of resources	\$.	47,905,999	\$	1,472,028	\$ _	49,378,027
Liabilities:						
Current liabilities:						
Accounts payable	\$	23,898	\$	-	\$	23,898
Accrued liabilities		2,800		5,292		8,092
Due to other funds		4,000		-		4,000
Accrued interest payable		42,240		-		42,240
Capital leases, due within one year		-		31,196		31,196
Notes payable, due within one year		1,682,671				1,682,671
Total current liabilities		1,755,609		36,488		1,792,097
Noncurrent liabilities:						
Compensated absences payable		22,682		32,861		55,543
Capital leases, due in more than one year		-2,002		64,381		64,381
Notes payable, due in more than one year		26,255,416				26,255,416
Net pension liability		1,498,959		1,520,218		3,019,177
Total noncurrent liabilities	•	27,777,057		1,617,460	-	29,394,517
Total liabilities		29,532,666		1,653,948		31,186,614
Deferred inflows of resources:						
Deferred inflow - pension		163,018		270,492		433,510
Total deferred inflows of resources		163,018		270,492	•	433,510
Total deletted lilliows of resources		103,010			-	700,010
Net position:						
Net investment in capital assets		15,979,508		280,540		16,260,048
Unrestricted		2,230,807		(732,952)		1,497,855
Total net position		18,210,315		(452,412)	-	17,757,903
Total liabilities, deferred inflows of resources,	Ф	47 OOE OOO	¢	1 472 020	•	40 379 027
and net position	\$	47,905,999	\$	1,472,028	\$ _	49,378,027

CITY OF CORINTH, MISSISSIPPI Statements of Revenues, Expenses and Changes in Fund Net Position Proprietary Funds For the Year Ended September 30, 2017

Business-type	Activities
---------------	------------

		Proprietary Funds			
	_	Sewer System	Sanitation Enterprise		
	_	Fund	Fund		Totals
Operating revenues:	_				
Charges for services	\$_	3,628,738	\$1,717,949	\$_	5,346,687
Total operating revenues	_	3,628,738	1,717,949		5,346,687
Operating expenses:					
Salaries and benefits		621,509	1,226,257		1,847,766
Materials and supplies		234,418	135,982		370,400
Repairs and maintenance		217,178	46,589		263,767
Other operating expenses		458,302	566,083		1,024,385
Depreciation and amortization	_	1,760,386	89,255		1,849,641
Total operating expenses	-	3,291,793	2,064,166		5,355,959
Operating income	_	336,945	(346,217)		(9,272)
Nonoperating revenues (expenses):					
Gain (loss) on sale of capital assets		-	161,284		161,284
Miscellaneous revenues		965	10		975
Interest income		1,588	394		1,982
Interest expense		(520,016)	(2,345)		(522,361)
Total nonoperating revenues (expenses)	-	(517,463)	159,343	-	(358,120)
Income before contributions and transfers		(180,518)	(186,874)		(367,392)
Capital contributions and transfers	_	2,478	(27,417)		(24,939)
Change in net position		(178,040)	(214,291)		(392,331)
Net position - beginning		18,388,355	(238,121)		18,150,234
Net position - ending	\$_	18,210,315	\$ (452,412)	\$	17,757,903

CITY OF CORINTH, MISSISSIPPI Statement of Cash Flows Proprietary Funds For the Year Ended September 30, 2017

Business-type Activities

		Propriotony Funds			
	Proprietary Funds Sewer System Sanitation Enterprise				
		Fund		Fund	Totals
Cash flows from operating activities:		- 1 0110			
Cash receipts from customers	\$	3,599,436	\$	1,719,500 \$	5,318,936
Cash payments to suppliers for goods and services	*	(234,027)		(135,982)	(370,009)
Cash payments to employees for services		(547,762)		(1,076,860)	(1,624,622)
Cash payments to vendors for other services and charges		(675,478)		(612,672)	(1,288,150)
Net cash provided (used) by operating activities		2,142,169		(106,014)	2,036,155
Net cash provided (used) by operating activities		2,142,103		(100,014)	2,000,100
Cash flows from noncapital financing activities:					
Cash receipts from other revenue		965_		10_	975_
Net cash provided (used) by noncapital financing activities		965		10	975
Cash flows from capital and related financing activities:				(07.070)	(07.070)
Acquisition of capital assets		-		(37,373)	(37,373)
Principal paid on long-term debt		(1,651,938)		(30,551)	(1,682,489)
Interest paid on debt		(523,439)		(4,778)	(528,217)
Proceeds from sale of capital assets				199,096	199,096
Net cash provided (used) by capital and related					(0.010.000)
financing activities		(2,175,377)		126,394	(2,048,983)
Cash flows from investing activities:					
Interest received on investments		1,588		394	1,982
Net cash provided (used) by investing activities	-	1,588		394	1,982
The same provided (accept of the same same same same same same same sam	•		•		
Net increase (decrease) in cash and cash equivalents		(30,655)		20,784	(9,871)
Cash and cash equivalents at beginning of year	_	3,391,296		582,945	3,974,241
Cash and cash equivalents at end of year	\$_	3,360,641	\$	603,729 \$	3,964,370
Reconciliation of operating income (loss) to net cash					
provided (used) by operating activities:					
	•	000.045	•	(0.40 0.47) · •	(0.070)
Operating income (loss)	\$_	336,945	. \$.	(346,217) \$	(9,272)
Adjustments to reconcile operating income (loss) to net cash					
provided (used) by operating activities:				00.055	1 040 044
Depreciation expense		1,760,386		89,255	1,849,641
Changes in assets and liabilities:		(00.000)			(07.754)
(Increase) decrease in accounts receivable		(29,302)		1,551	(27,751)
(Increase) decrease in deferred outflows - pensions		58,727		98,517	157,244
Increase (decrease) in accounts payable		(81)		-	(81)
Increase (decrease) in accrued liabilities		(1,195)		(867)	(2,062)
				4,421	97
				195,576	302,507
Increase (decrease) in net pension liability					(234,168)
Total adjustments	-	1,805,224		240,203	2,045,427
Net cash provided (used) by operating activities	\$	2,142,169	\$	(106,014) \$	2,036,155
Increase (decrease) in compensated absences payable Increase (decrease) in deferred inflows - pensions Increase (decrease) in net pension liability	- - \$_	(4,324) 106,931 (85,918) 1,805,224 2,142,169		4,421 195,576 (148,250)	97 302,507 (234,168) 2,045,427

CITY OF CORINTH, MISSISSIPPI Statement of Fiduciary Net Position September 30, 2017

	Private-Purpose Trust Funds	Agency Funds	
Assets Cash and cash equivalents	\$\$_	52,689	
Total Assets	29,214 \$	52,689	
Liabilities Amounts held for others Total Liabilities	\$_ - \$_	52,689 52,689	
Net Position Held in trust	29,214		
Total Net Position	\$29,214_		

RECEIVED
JUN 2 1 2018

CITY OF CORINTH, MISSISSIPPI Statement of Changes in Fiduciary Net Position September 30, 2017

	Private-PurposeTrust Funds
Additions	
Interest income	\$ 17
Lot sales	2,450
Total Additions	2,467
Deductions	
Other	6,422
Total Deductions	6,422
Change in Net Position	(3,955)
Net Position	
October 1, 2016	33,169
September 30, 2017	\$29,214

RECEIVED
JUN 2 1 2018

Note 1 - Summary of Significant Accounting Policies

Except as described below under "A. Financial Reporting Entity", the accompanying financial statements of the City of Corinth, Mississippi, have been prepared in conformity with generally accepted accounting principles (GAAP) as prescribed by the Governmental Accounting Standards Board (GASB). GASB is the accepted standard-setting body for governmental accounting and financial reporting principles. The most significant of the City's accounting policies are described below.

The City of Corinth was incorporated March, 1855, and operates under an Aldermen-Mayor form of government. The City's major operations include public safety (fire and police protection), public works (street and drainage services), culture and recreation, and general government. In addition, the City owns and operates a sewer system and solid waste system.

A. Financial Reporting Entity

These financial statements present the City's primary government only. Management has chosen to omit from these financial statements the following component units, which have a significant operational or financial relationship with the City. Accordingly, the financial statements do not purport to, and do not, present fairly the financial position of the reporting entity of the City of Corinth, Mississippi, and the changes in its financial position and its cash flows, where applicable, as of and for the year ended September 30, 2017, in conformity with accounting principles generally accepted in the United States of America.

Corinth Utility Commission

Corinth Library Commission

B. Basis of Presentation

The City's basic financial statements consist of government-wide statements, including a statement of net position and a statement of activities, and fund financial statements, which provide a more detailed level of financial information for the primary government.

Government-Wide Financial Statements:

The Statement of Net Position and Statement of Activities display information about the primary government as a whole. They include all funds of the primary government except for fiduciary funds. Governmental activities generally are financed through taxes, intergovernmental revenues, and other nonexchange revenues. Business-type activities rely to a significant extent on fees and charges for support. Governmental and business-type activities are reported separately.

The Statement of Net Position presents the financial condition of the City by activity type at year-end. The government-wide Statement of Activities presents a comparison between direct expenses and program revenues for each function or program of the City's activities. Direct expenses are those that are specifically associated with a service, program, or department and therefore, clearly identifiable to a particular function. Program revenues include charges paid by the recipient of the goods or service offered by the program and grants and contributions that are restricted to meeting the operational or capital requirements of a particular program. Revenues not classified as program revenues are presented as general revenues of the City with certain limited exceptions. The comparison of direct expenses with program revenues identifies the extent to which each function is self-balancing or draws from the general revenues of the City.

Fund Financial Statements:

Fund financial statements of the primary government are organized into funds, each of which are considered to be separate accounting entities. Each fund is accounted for by providing a separate set of self-balancing accounts that constitute its assets, deferred outflows of resources, liabilities, deferred inflows of resources, fund equity, revenues, and expenditures/expenses. Funds are organized into three

major categories: governmental, business-type, and fiduciary. An emphasis is placed on major funds within governmental and business-type categories.

C. Measurement Focus and Basis of Accounting

In the government-wide Statement of Net Position and Statement of Activities, activities are presented using the economic resources measurement focus and the accrual basis of accounting. Revenues are recognized when earned and expenses are recorded when the liability is incurred or economic asset used. Revenues, expenses, gains, losses, assets, and liabilities resulting from exchange and exchange-like transactions are recognized when the exchange takes place. Program revenues on the Statement of Activities consist primarily of charges for services and state and federal awards.

The revenues and expenses of Proprietary Funds are classified as operating or nonoperating. Operating revenues and expenses generally result from providing services in connection with a Proprietary Fund's primary operations. All other revenues and expenses are reported as nonoperating.

In the fund financial statements, governmental funds and agency funds are presented using the current financial resources measurement focus and the modified accrual basis of accounting. Revenues are recognized when "measurable and available." Measurable means knowing or being able to reasonably estimate the amount. Available means collectible within the current period or within sixty days after year end. Property taxes, state appropriations and federal awards associated with the current fiscal period are all considered to be susceptible to accrual and so have been recognized as revenues of the current fiscal period. Expenditures (including capital outlay) are recorded when the related fund liability is incurred, except for general obligation bond principal and interest which is reported when due.

The City reports the following major governmental funds:

<u>General Fund</u> – This is the City's primary operating fund. It accounts for all financial resources of the City, except those required to be accounted for in another fund.

All other governmental funds not meeting the criteria established for major funds are presented in the other governmental column of the fund financial statements.

Additionally, the City reports the following fund types and funds, when applicable:

GOVERNMENTAL FUNDS

<u>Special Revenue Funds</u> – Special Revenue Funds are used to account for the proceeds of specific revenue sources (other than capital projects) that are legally restricted for specific expenditure purposes.

<u>Debt Service Funds</u> – Debt Service Funds are used to account for the accumulation of resources for, and the payment of, general long-term debt principal, interest, and related costs.

<u>Capital Projects Funds</u> – Capital Projects Funds are used to account for financial resources to be used for the acquisition or construction of major capital facilities.

FIDUCIARY FUNDS

<u>Private-Purpose Trust Funds</u> – Private-purpose trust funds are used to report all trust arrangements, other than those reported elsewhere, under which the principal and income benefit individuals, private organizations, or other governments.

Agency Funds - Agency Funds are used to report resources held by the City in a purely custodial capacity (assets equal liabilities) and do not involve measurement of results of operations.

C. Measurement Focus and Basis of Accounting (continued)

PROPRIETARY FUNDS

<u>Sewer System Fund</u> – This fund accounts for the activities of the City's sewer systems operations.

<u>Sanitation Enterprise Fund</u> – This fund accounts for the activities of the City's solid waste operations.

D. Capital Assets

Capital assets, which include property, plant, equipment, and infrastructure (e.g., roads, bridges, sidewalks, drainage systems, and similar items), are reported in the applicable governmental or business-type activities columns in the government-wide financial statements. Governmental activities capital assets, other than infrastructure assets, are defined by the government as assets with an estimated useful life greater than one year, an initial, individual cost greater than \$5,000 for furniture and equipment, \$25,000 for building improvements and improvements other than buildings, and \$50,000 for buildings. These capitalization thresholds are consistent with the suggested thresholds in the *Mississippi Municipal Audit and Accounting Guide*, issued by the Mississippi Office of the State Auditor. Business-type activities capital assets are defined as assets with an initial cost greater than \$500 and an estimated useful life greater than one year.

As allowable under GASB 34 for Phase III governments, the City has elected to report only prospectively the cost of general infrastructure assets.

All property, plant and equipment are valued at historical cost or estimated historical cost if actual historical cost is not available. Donated property, plant and equipment are valued at their estimated fair market value on the date donated.

Depreciation is calculated on the straight-line basis using the following useful lives.

Land
Buildings
Building Improvements
Improvements other than Buildings
Infrastructure
Furniture and Equipment
Sewer System Infrastructure

N/A
40 years
20 years
3 – 10 years
50 years

E. Long-Term Liabilities and Bond Discounts/Premiums

In the government-wide financial statements and proprietary fund types in the fund financial statements, outstanding debt is reported as a liability in the applicable governmental activities, business-type activities, or proprietary fund type statement of net position. Bond discounts or premiums, and the difference between reacquisition price and the net carrying value of refunded debt are capitalized and amortized over the terms of the respective bonds using a method that approximates the effective interest method.

In the fund financial statements, governmental fund types recognize bond premiums and discounts, as well as bond issuance costs, during the current period. The face amount of the debt issued is reported as other financing sources. Premiums received on debt issuances are reported as other financing sources while discounts on debt issuances are reported as other financing uses. Issuance costs, whether or not withheld from the actual debt proceeds received, are reported as debt service expenditures. See Note 6 for details.

F. Encumbrances

Encumbrance accounting, under which purchase orders, contracts, and other commitments for the expenditure of monies are recorded in order to reserve that portion of the applicable appropriation, is not employed as an extension of formal budgetary integration of the City funds.

G. Cash and Other Deposits

The City deposits excess funds in the financial institutions selected by the City board. State statutes specify how these depositories are to be selected.

State law authorizes the City to invest in interest-bearing time certificates of deposit for periods of fourteen days to one year with depositories and in obligations of the U.S. Treasury, State of Mississippi, or any City, municipality or school district of the state.

Cash consists of amounts on deposit in demand accounts. Other deposits consist of certificates of deposit and other highly liquid investments. Cash and other deposits are valued at cost.

H. Allowance for Doubtful Accounts

All receivables that historically experience uncollectible accounts are shown net of an allowance for doubtful accounts. This allowance is estimated by analyzing the allowance for doubtful accounts percentage of receivables from prior years.

I. Compensated Absences

Employees of the City accumulate sick and personal leave at a minimum amount as required by state law or at a greater amount provided by City policy. The City pays for unused personal leave for employees as provided by City policy for each department.

The liability for these compensated absences is recorded as a long-term liability in the government-wide statements.

J. Statement of Cash Flows

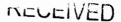
For the purpose of cash flows, the proprietary funds consider all liquid investments (including restricted assets) with a maturity of three months or less when purchased to be cash equivalents.

K. Equity Classifications

Government-Wide Financial Statements:

Equity is classified as Net Position and displayed in three components:

- Net Investment in capital assets Consists of capital assets including restricted assets, net
 of accumulated depreciation and reduced by the outstanding balances of any bonds,
 mortgages, notes or other borrowings that are attributable to the acquisition, constructions or
 improvement of those assets.
- Restricted net position Consists of net position with constraints placed on the use either by
 (1) external groups such as creditors, grantors, contributors, or laws or regulations of other
 governments; or (2) law through constitutional provisions or enabling legislation.
- Unrestricted net position All other net position that does not meet the definition of "restricted" or "net investment in capital assets.



Governmental Financial Statements:

In the fund financial statements, governmental funds report aggregate amounts for five classifications of fund balances based on the constraints imposed on the use of these resources. The nonspendable fund balance classification includes amounts that cannot be spent because they are either (a) not in spendable form – prepaid items or inventories; or (b) legally or contractually required to be maintained intact.

The spendable portion of the fund balance compromises the remaining four classifications: restricted, committed, assigned, and unassigned.

Restricted fund balance. This classification reflects the constraints imposed on resources either (a) externally by creditors, grantors, contributors, or laws or regulations of other governments; or (b) imposed by law through constitutional provisions or enabling legislation.

Committed fund balance. These amounts can only be used for specific purposes pursuant to constraints imposed by formal resolutions or ordinances of the City Board of Alderman – the government's highest level of decision making authority. Those committed amounts cannot be used for any other purpose unless the City Board removes the specified use by taking the same type of action imposing the commitment. This classification also includes contractual obligations to the extent that existing resources in the fund have been specifically committed for use in satisfying those contractual requirements.

Assigned fund balance. This classification reflects the amounts constrained by the City's "intent" to be used for specific purposes but are neither restricted nor committed. The City Board and City Clerk have the authority to assign amounts to be used for specific purposes. Assigned fund balances include all remaining amounts (except negative balances) that are reported in governmental funds, other than the General Fund, that are not classified as nonspendable and are neither restricted nor committed. No amounts have been assigned as of September 30, 2017.

Unassigned fund balance. This fund balance is the residual classification for the General Fund. It is also used to report negative fund balances in other governmental funds.

When both restricted and unrestricted resources are available for use, it is the City's policy to use externally restricted resources first, then unrestricted resources, committed, assigned, and unassigned, in order as needed. It is the City's general policy to consider these resources to have been spent in the same order as needed.

L. Inter-fund Transactions and Balances

During the course of normal operations, numerous transactions occur between individual funds that may result in amounts owed between funds. These receivables and payables are classified as "due from other funds" or "due to other funds" on the governmental funds balance sheet. These interfund balances are eliminated in the Statement of Net Position.

M. Property Tax Revenues

Numerous statutes exist under which the Board of Aldermen may levy property taxes. The selection of authorities is made based on the objectives and responsibilities of the City. Restrictions associated with property tax levies vary with the statutory authority. The amount of increase in certain property taxes is limited by state law. Generally, this restriction provides that these tax levies shall produce no more than 110% of the amount which resulted from the assessments of the previous year.

The Board of Aldermen, each year in September, levies property taxes for the ensuing fiscal year which begins October 1. Real property taxes become a lien on January 1 of the current year, and personal property taxes become a lien on March 1 of the current year. Taxes on both real and personal property, however, are due on or before February 1 of the next succeeding year. Taxes on motor vehicles and mobile homes become a lien and are due in the month that coincides with the month of original purchase.

Accounting principles generally accepted in the United States of America require property taxes to be recognized at the levy date if measurable and available. All property taxes are recognized as revenue in the year for which they are levied. Motor vehicle and mobile home taxes do not meet the measurability and collectibility criteria for property tax recognition because the lien and due date cannot be established until the date of original purchase occurs.

Section 35-57-1 et seq., Mississippi Code 1972, requires that the City levy and collect all taxes for and on behalf of the municipal separate school district. Section 39-3-7, Mississippi Code 1972, authorized the City to levy and collect a tax not in excess of three mills for the support of any public library system located within the municipality. Ad valorem taxes collected and settled in accordance with the above-noted statutory authorities are not recognized as revenues and expenditures of the City.

N. Intergovernmental Revenues in Governmental Funds

Intergovernmental revenues, consisting of grants, entitlements and shared revenues, are usually recorded in the Governmental Funds when measurable and available. However, the "available" criterion applies for certain federal grants and shared revenues when the expenditure is made because the expenditure is the prime factor for determining eligibility. Similarly, if cost sharing or matching requirements exist, revenue recognition depends on compliance with these requirements.

O. Estimates

Management uses estimates and assumptions in preparing these financial statements in accordance with generally accepted accounting principles. Those estimates and assumptions affect the reported amounts of assets and liabilities, the disclosure of contingent assets and liabilities, and the reported revenues and expenditures/expenses. Actual results could vary from the estimates that were used. Significant estimates used in preparing these financial statements include those assumed in computing the depreciation expense and the net pension liability. It is at least reasonably possible that the significant estimates used will change within the next year.

P. Deferred Outflows/Inflows of Resources

In addition to assets, the statement of net position will sometimes report a separate section for deferred outflows of resources. This separate financial statement element, deferred outflows of resources, represents a consumption of net position that applies to future periods and so will not be recognized as an outflow of resources (expense/expenditure) until then. The City has four types of deferred outflows all related to the City's pension: (1) differences between expected and actual experience, (2) net difference between projected and actual earnings on pension plan investments, (3) changes of assumptions, and (4) City contributions subsequent to the measurement date. See Note 10 for further details.

In addition to liabilities, the statement of net position will sometimes report a separate section for deferred inflows of resources. This separate financial statement element, deferred inflows of resources, represents an acquisition of net position that applies to future periods and so will not be recognized as an inflow of resources (revenue) until that time. The City has six types of deferred outflows, four of which are related to the City's pension: (1) differences between expected and actual experience, (2) net difference between projected and actual earnings on pension plan investments, (3) changes of assumptions, (4) changes in the proportion and the differences between the City's contributions and the proportionate share of contributions, (5) property tax for future reporting period/unavailable revenue — property taxes, and (6) Unavailable revenue — fines. See Note 10 for further details.

KELEIVED

Property tax for future reporting period/unavailable revenue – property taxes – Deferred inflows of resources should be reported when resources associated with imposed non-exchange revenue transactions are received or reported as a receivable before the period which property taxes are levied.

Unavailable revenue – fines – When an asset is recorded in the governmental fund financial statements, but the revenue is not available, the government should report a deferred inflow of resources until such time as the revenue becomes available.

Q. Pensions

For purposes of measuring the net pension liability, deferred outflows of resources and deferred inflows of resources related to pensions, and pension expense, information about the fiduciary net position of the Public Employee's Retirement System of Mississippi (PERS), and additions to/deductions from PERS' fiduciary net position have been determined on the same basis as they are reported by PERS. For this purpose, benefit payments (including refunds of employee contributions) are recognized when due and payable in accordance with the benefit terms. Investments are reported at fair value.

R. Reclassifications

Certain reclassifications have been made to the 2016 financial statements to conform to the 2017 financial statement preparation. The reclassifications had no effect on net position or changes in net position.

S. Changes in Accounting Standards

The City implemented the following standards issued by the Governmental Accounting Standards Board (GASB) in the current fiscal year as required: GASB Statement No. 77, *Tax Abatement Disclosures* and GASB Statement No. 82, *Pension Issues – an amendment of GASB Statements No. 67, No. 68, and No. 73.* The provisions of these standards have been incorporated into the financial statements and notes.

Note 2 - Cash and Other Deposits

Deposits:

The carrying amount of the City's total deposits with financial institutions at September 30, 2017, was \$11,982,512, and the bank balance was \$13,085,523. The collateral for public entities' deposits in financial institutions is held in the name of the State Treasurer under a program established by the Mississippi State Legislature and is governed by Section 27-105-5, Miss. Code Ann. (1972). Under this program, the entity's funds are protected through a collateral pool administered by the State Treasurer. Financial institutions holding deposits of public funds must pledge securities as collateral against those deposits. In the event of failure of a financial institution, securities pledged by that institution would be liquidated by the State Treasurer to replace the public deposits not covered by the Federal Deposit Insurance Corporation (FDIC).

Custodial Credit Risk - Deposits. Custodial credit risk is the risk that in the event of the failure of a financial institution, the City will not be able to recover deposits or collateral securities that are in the possession of an outside party. The City does not have a formal policy for custodial credit risk. In the event of failure of a financial institution, securities pledged by that institution would be liquidated by the State Treasurer to replace the public deposits not covered by the Federal Deposit Insurance Corporation (FDIC). Deposits above FDIC coverage are collateralized by the pledging financial institution's trust department or agent in the name of the Mississippi State Treasurer on behalf of the City. As of September 30, 2017, none of the City's bank balance of \$13,085,523 was exposed to custodial credit risk.

Interest Rate Risk. The City does not have a formal investment policy that limits investment maturities as a means of managing its exposure to fair value losses arising from increasing interest rates.

Note 3 - Interfund Transactions and Balances

The following is a summary of inter-fund transactions and balances at September 30, 2017:

A. Due From/To Other Funds:

Receivable Fund	Payable Fund	-	Amount
General Fund	Other Governmental Funds	\$	1,071,100
General Fund	Sewer System Fund		4,000
Other Governmental Funds	Other Governmental Funds		1,308
Other Governmental Funds	General Fund		3,789
Sanitation Enterprise Fund	General Fund	_	2,433
Total		\$_	1,082,630

These inter-fund loans represent temporary loans to other funds to cover expenditures in those funds. All inter-fund balances are expected to be repaid within one year from the date of the financial statements.

B. Transfers In/Out:

Transfers In	Transfers Out	_	Amount
Other Governmental Funds	General Fund	\$	256,374
Total		\$	256,374

The principal purpose of interfund transfers was to provide funds for operating expenses. All interfund transfers were routine and consistent with the activities of the fund making the transfer.

Note 4 - Intergovernmental Receivables

Intergovernmental receivables at September 30, 2017 consisted of the following:

Governmental Activities:

Description		Amount
Due From State - Sales Tax	_ \$ _	469,607
Due From State - Tourism Tax		110,894
Due From State - Grant Reimbursements		4,953
Due From State - Liquor Privilege Tax		900
Due from Alcorn County - Ad Valorem Taxes		48,260
Due from Airport - Multi Modal Grant		94,224
Due from Corinth Housing Authority - In Lieu of Taxes		30,385
Due from Federal - FAA Grant		49,914
Due from Federal - Brownfields Grant	_	14,566
Total Governmental Activities	\$_	823,703

Note 5 - Capital Assets

The following is a summary of changes in governmental activities capital assets during the fiscal year:

	Balance 10/1/2016	Additions	Retirements	Adjustments/ Completed Construction	Balance 9/30/2017	
Governmental Activities						
Non-depreciable capital assets						
Land	\$ 674,483	\$ -	\$ -	\$ -	\$ 674,483	
Construction in progress	530,187	1,185,870		(785,010)	931,047	
Total non-depreciable						
capital assets	1,204,670	1,185,870		(785,010)	1,605,530	
Depreciable capital assets:						
Buildings	6,018,564	-	-	(12,390)	6,006,174	
Infrastructure - Streets	8,348,746	-	-	785,010	9,133,756	
Mobile equipment	4,233,422	130,267	375,432	47,435	4,035,692	
Furniture and equipment	589,726	7,164			596,890	
Total depreciable capital assets	19,190,458	137,431	375,432	820,055	19,772,512	
Less accumulated depreciation						
Buildings	2,078,279	104,246	-	(9,912)	2,172,613	
Infrastructure - streets	1,522,872	306,782	-	-	1,829,654	
Mobile equipment	2,710,825	371,807	337,887	6,018	2,750,763	
Furniture and equipment	362,435	42,965	-	-	405,400	
Total accumulated depreciation	6,674,411	825,800	337,887	(3,894)	7,158,430	
Total depreciable						
capital assets, net	12,516,047	(688,369)	37,545	823,949	12,614,082	
Total Governmental activities						
capital assets, net	\$ 13,720,717	\$ 497,501	\$ 37,545	\$ 38,939	\$ 14,219,612	

Adjustments were made to capital assets to transfer assets between governmental and business-type activities and also to record a prior period adjustment for the addition of a confiscated asset.

Depreciation expense was charged to the following governmental functions:

General Government	\$	74,310
Public Safety		366,194
Public Works		385,296
Total governmental activities depreciation expense	\$_	825,800

Commitments on construction contracts at September 30, 2017, are as follows:

Drainage Assessment Project \$ 4,327,166

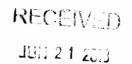
The following is a summary of changes in business-type activities capital assets during the fiscal year:

		Balance 0/1/2016	Additions			tirements	Co	ustments/ empleted estruction	Balance 9/30/2017		
Business-type Activities											
Non-depreciable capital assets	Φ	60.400	φ		Φ		\$		Ф	62 402	
Land	\$	62,493	\$	-	\$	-	Ф	-	\$	62,493	
Construction in progress						<u>-</u>					
Total non-depreciable											
capital assets		62,493								62,493	
Depreciable capital assets:											
Sewer plant and buildings	(52,158,046		-		-		12,390		62,170,436	
Mobile equipment		2,936,686		37,373		325,439		(33,435)		2,615,185	
Furniture and equipment		650,091				34,546				<u>615,545</u>	
Total depreciable capital assets	(55,744,823		37,373		359,985		(21,045)		65,401,166	
Less accumulated depreciation											
Sewer plant and buildings		16,966,096		1,653,842		-		9,912		18,629,850	
Mobile equipment		2,133,621		167,838		292,863		(6,018)		2,002,578	
Furniture and equipment		538,868		27,961		29,310		-		537,519	
Total accumulated depreciation		19,638,585		1,849,641		322,173		3,894		21,169,947	
Total depreciable											
capital assets, net	4	16,106,238	((1,812,268)		37,812		(24,939)		44,231,219	
Total Business-type activities											
capital assets, net	\$ 4	46,168,731	\$ ((1,812,268)	\$	37,812	\$	(24,939)	\$	44,293,712	

Adjustments were made to capital assets to transfer assets between governmental and business-type activities.

Depreciation expense was charged to the following business-type functions:

Sewer	\$	1,760,386
Solid Waste	_	89,255
Total business-type activities depreciation expense	\$_	1,849,641



Note 6 - Long-Term Debt

The following is a summary of changes in long-term debt of the City's governmental activities for the year ended September 30, 2017:

		Balance					Balance		ounts due rithin one
		10/1/16	_Ac	ditions	Reductions_		9/30/17	year	
Α.	General Obligation								
	Bonds Payable	\$ 4,405,000	\$	-	\$	395,000	\$ 4,010,000	\$	410,000
	Add: Bond Premiums	13,685		-		4,692	8,993		4,691
	Less: Bond Discounts	(8,312)		-		(2,850)	(5,462)		(2,850)
B.	Other Loans Payable	313,722		-		17,711	296,011		18,704
C.	Capital Leases	341,137		-		79,745	261,392		81,428
D.	Compensated Absences			-		-			
	Payable	310,711		4,560			315,271		
	Total	\$ 5,375,943	\$_	4,560	\$	494,298	\$ 4,886,205	_\$_	511,973

A. General Obligation Bonds Payable.

Debt currently outstanding is as follows:

	Interest	Issue	Maturity		Amount	Amount
Description	Rate	Date	Date	_	Issued	 Outstanding
Series 2011	2.0 - 2.5%	9/6/2011	4/1/2018	\$	2,280,000	\$ 180,000
Series 2009	3.3 - 4.7%	12/28/2009	12/1/2029		3,200,000	2,390,000
Series 2013	3.30- 3.5%	12/19/2013	12/1/2028		1,600,000	1,440,000
				\$	7,080,000	\$ 4,010,000

The following is a schedule by years of the total payments due on this debt:

Year Ending			
September 30,	Principal	Interest	Total
2018	\$ 410,000	\$ 135,967	\$ 545,967
2019	240,000	122,713	362,713
2020	250,000	114,432	364,432
2021	255,000	105,900	360,900
2022	270,000	97,213	367,213
2023-2027	1,570,000	336,065	1,906,065
2028-2030	1,015,000	52,945	 1,067,945
Total	\$ 4,010,000	\$ 965,235	\$ 4,975,235

The general obligation bonds were issued to provide funds for the construction of major capital facilities. These bonds are direct obligations and pledge the full faith and credit of the City.

This debt will be retired from the Municipal Bond and Interest Fund.



B. Other Loans Payable

Other loans payable consists of the following:

	Interest	Issue	Maturity	Amount	Amount
Description	Rate	Date	Date	_lssued_	Outstanding
CAP Loan	3.00%	11/1/2010	11/1/2030 \$	411,265	296,011

The following is a schedule by years of the total payments due on this debt:

Years Ending				
September 30,	_	Principal	 Interest	 Total
2018	- \$	18,704	\$ 8,666	\$ 27,370
2019		19,273	8,097	27,370
2020		19,859	7,511	27,370
2021		20,463	6,907	27,370
2022		21,085	6,285	27,370
2023-2027		115,445	21,405	136,850
2028-2031		81,182	 4,222	 85,404
Total	\$	296,011	\$ 63,093	\$ 359,104

The CAP Loan was issued to provide funds for the construction of a new fire station.

The debt will be retired from the Municipal Fire Protection Fund.

C. Capital Leases Payable

Capital lease payable consists of the following:

	Interest	Issue	Maturity	Amount	Amount
Description	Rate	Date	Date	Issued	Outstanding
Wheel Loader	2.09%	9/17/2015	9/17/2020 \$	138,499	\$ 84,828
Excavation	2.09%	10/16/2015	10/15/2020	64,676	40,676
Motor Grader	2.09%	12/2/2015	12/2/2020	205,327	135,888
			\$	408,502	\$ 261,392

The following is a schedule by years of the total payments due on this debt:

Years Ending			
September 30,	 Principal	 Interest	 Total
2018	\$ 81,428	\$ 4,686	\$ 86,114
2019	83,146	2,968	86,114
2020	84,900	1,214	86,114
2021	11,918	 39	 11,957
Total	\$ 261,392	\$ 8,907	\$ 270,299

The capital leases were issued to provide funds for the purchase of equipment. The debt will be retired from the General Fund.

The following is a summary of changes in long-term debt of the City's business-type activities for the year ended September 30, 2017:

		Balance			Balance		Amounts due within one
		10/1/2016	Additions	Reductions	9/30/2017		year
A. Other Loans Payable	\$	29,590,025	\$ -	\$ 1,651,938	\$ 27,938,087	\$	1,682,671
 B. Capital Lease Payable 		126,128	-	30,551	95,577		31,196
C. Compensated Absences	i			-			
Payable		55,446	 97	 -	 55,543		
Total	\$	29,771,599	\$ 97	\$ 1,682,489	\$ 28,089,207	\$_	1,713,867

A. Other Loans Payable.

Other loans payable consists of three loans from the Mississippi Department of Environmental Quality State Revolving Loan Fund. Payments for these loans are withheld from sales tax payments due to the City.

Debt currently outstanding is as follows:

Description	Interest Rate	Issue Date	Maturity Date	Amount Issued	Amount Outstanding
State Revolving Loan					
Fund Loan Payable	1.75%	5/22/2012	3/14/2034 \$	20,250,866 \$	17,895,662
State Revolving Loan					
Fund Loan Payable	2.00%	10/6/2006	12/1/2027	12,655,057	7,187,675
State Revolving Loan					
Fund Loan Payable	1.75%	8/8/2014	12/8/2036	3,430,760	2,854,750
			\$	36,336,683 \$	27,938,087

The following is a schedule by years of the total payments due on this debt.

Year Ending						
September 30,		Principal		Interest		Total
2018	- \$	1,682,671	\$	492,706	\$	2,175,377
2019		1,713,978		461,399		2,175,377
2020		1,745,871		429,506		2,175,377
2021		1,778,359		397,018		2,175,377
2022		1,811,455		363,922		2,175,377
2023-2027		9,575,770		1,301,115		10,876,885
2028-2032		6,636,926		553,247		7,190,173
2033-2036	_	2,993,057		62,436		3,055,493
Total	\$_	27,938,087	\$.	4,061,349	\$_	31,999,436

This debt will be retired from the Sewer System Fund.

B. Capital Leases Payable

Capital leases payable consists of the following:

	Interest	Issue	Maturity	Amount	Amount
Description	Rate	Date	Date	Issued	Outstanding
Bulldozer	2.09%	9/17/2015	9/17/2020 \$	156,048 \$	95,577

The following is a schedule by years of the total payments due on this debt:

Year Ending				
September 30,	_	Principal	Interest	Total
2018	\$	31,196	\$ 1,700	\$ 32,896
2019		31,854	1,042	32,896
2020		32,527	369	32,896_
Total	\$	95,577	\$ 3,111	\$ 98,688

The debt will be retired from the Sanitation Fund.

C. Compensated Absences Payable.

As more fully explained in Note 1(I), compensated absences payable is adjusted on an annual basis as required by Section 37-7-307(5), Miss. Code Ann. (1972). Compensated absences will be paid from the fund from which the employees' salaries were paid.

Note 7 - No Commitment Debt (Not Included in Financial Statements)

No commitment debt is repaid only by the entities for whom the debt was issued and includes debt that either bears the City's name or for which a moral responsibility may exist that is not an enforceable promise to pay. No commitment debt explicitly states the absence of obligation by the City other than possibly an agreement to assist creditors in exercising their rights in the event of default. The City of Corinth and Alcorn County issued this debt on a basis of 45% City and 55% County. Because a default may adversely affect the City's own ability to borrow, the principal amount of such debt outstanding at year end is disclosed as follows:

	Balance at	City
	9/30/2017_	Share
Hospital Revenue Bonds, Series 2011 A	\$ 75,780,000 \$	34,101,000

Note 8 - Property Taxes

The millage rate for the City for October 1, 2016, through September 30, 2017, was 95.0 mills, broken down as follows:

as ionorio.		
School: Public School Purposes	44.00	Mills
School: School Three Mill Notes	3.00	Mills
School: General Obligation Bonds	11.00	Mills
School: Vo-Tech Fund	1.20	Mills
General Revenue and General Improvement	26.30	Mills
Corinth Library	1.50	Mills
Parks and Playgrounds	2.00	Mills
Municipal bond and Interest	6.00	Mills
Total	95.00	Mills

The distribution of taxes to funds was found to be in accordance with prescribed tax levies, and uncollected taxes were determined to be properly handled.

Note 9 - Joint Ventures

The City of Corinth is a participant with Alcorn County in a joint venture, authorized by Section 61-3-5, Miss. Code Ann. (1972), to operate the Corinth-Alcorn County Airport. The joint venture was created to provide an airport for the area and is governed by a five-member board of commissioners appointed as follows: Alcorn County, two; City of Corinth, two; jointly, one. The City contributed \$496,371, including the local match, federal, and state expenditures from grants, to support the operation of this joint venture during the year ended September 30, 2017. Complete financial statements for the Corinth-Alcorn County Airport can be obtained from the Corinth-Alcorn County Airport, 56 County Road 613, Corinth, MS 38834.

The City of Corinth is a participant with Alcorn County in a joint venture to operate the Siege and Battle of Corinth Commission. The joint venture was created to promote tourism and is governed by a five-member Board appointed as follows: Alcorn County, two; City of Corinth, two; jointly, one. Complete financial statements for the Siege and Battle of Corinth Commission can be obtained from Siege and Battle of Corinth Commission, P.O. Box 45, Corinth, MS 38835.

The City of Corinth is a participant with Alcorn County in a joint venture, authorized by Section 41-13-15, Miss. Code Ann. (1972), to operate the Magnolia Regional Health Center. The joint venture was created to provide a community hospital for the area and is governed by a five-member board of directors, two appointed by the City board of supervisors, two appointed by the City and one jointly appointed. Complete financial statements for the Magnolia Regional Health Center can be obtained from Magnolia Regional Health Center, 611 Alcorn Drive, Corinth, MS 38834.

The City of Corinth is a participant with Alcorn County in a joint venture, authorized by Section 55-9-1, Miss. Code Ann. (1972), to operate the Corinth-Alcorn County Recreation Commission. The joint venture was created to provide recreational opportunities for the area and is governed by a five-member board. Each entity appoints two of the five board members, and the fifth is jointly appointed. The City contributed \$252,000 to support the operation of this joint venture during the year ended September 30, 2017. Complete financial statements for the Corinth-Alcorn County Recreation Commission can be obtained from Corinth-Alcorn County Recreation Commission, P.O. Box 1372, Corinth, MS 38835.

The City of Corinth is a participant with Alcorn County in a joint venture, established by local and private legislation (Senate Bill 3219), 1997 Session, to operate the Corinth Area Convention and Visitors Bureau. The joint venture was created to promote tourism and is governed by a seven-member board of directors. Each entity appoints one board member, the Corinth Area Restaurant Association appoints three board members and the Corinth Area Hotel-Motel-Inn-Bed and Breakfast Association appoints three board members. The joint venture is funded with one-half of a 2 percent sales tax on motel and food and beverage sales within the City of Corinth. Complete financial statements for the Corinth Area Convention and Visitors

Bureau can be obtained from Corinth Area Convention and Visitors Bureau, P.O. Box 2158, Corinth, MS 38835.

The City of Corinth is a participant with Alcorn County in a joint venture, established by local and private legislation (Senate Bill 3219), 1997 Session, to operate the Crossroads Arena. The joint venture was created to operate an arena for various events and is governed by a seven-member board of directors. Each entity appoints three board members, and the seventh is jointly appointed. The City contributed \$-0- to support the operation of this joint venture during the year ended September 30, 2017. Complete financial statements for the Crossroads Arena can be obtained from Crossroads Arena, 2800 Harper Road, Corinth, MS 38834.

Note 10 - Defined Benefit Pension Plan

General Information about the Pension Plan

Plan Description. The City contributes to the Public Employees' Retirement System of Mississippi (PERS), a cost-sharing multiple-employer defined benefit pension plan. PERS provides retirement and disability benefits, annual cost-of-living adjustments, and death benefits to plan members and beneficiaries. Plan provisions and the Board of Trustees' authority to determine contribution rates are established by Miss. Code Ann. Section 25-11-1 et seq., (1972, as amended) and may be amended only by the Mississippi Legislature. PERS issues a publicly available financial report that includes financial statements and required supplementary information. That report may be obtained by writing to Public Employees' Retirement System of Mississippi, PERS Building, 429 Mississippi Street, Jackson, MS 39201 or by calling (601) 359-3589 or 1-800-444-PERS.

Benefits provided. Membership in PERS is a condition of employment granted upon hiring for qualifying employees and officials of the State of Mississippi, state universities, community and junior colleges, and teachers and employees of the public school districts. For those persons employed by political subdivisions and instrumentalities of the State of Mississippi, membership is contingent upon approval of the entity's participation in PERS by the PERS' Board of Trustees. If approved, membership for the entity's employees is a condition of employment and eligibility is granted to those who qualify upon hiring. Participating members who are vested and retire at or after age 60 or those who retire regardless of age with at least 30 years of creditable service (25 years of creditable service for employees who became members of PERS before July 1, 2011), are entitled, upon application, to an annual retirement allowance payable monthly for life in an amount equal to 2.0 percent of their average compensation for each year of creditable service up to and including 30 years (25 years for those who became members of PERS before July 1, 2011), plus 2.5 percent for each additional year of creditable service with an actuarial reduction in the benefit for each year of creditable service below 30 years or the number of years in age that the member is below 65, whichever is less. Average compensation is the average of the employees' earnings during the four highest compensated years of creditable service. Benefits vest upon completion of eight years of membership service (four years of membership service for those who became members of PERS before July 1, 2007). PERS also provides certain death and disability benefits. A Cost-of-Living Adjustment (COLA) payment is made to eligible retirees and beneficiaries. The COLA is equal to 3.0 percent of the annual retirement allowance for each full fiscal year of retirement up to the year in which the retired member reaches age 60 (55 for those who became members of PERS before July 1, 2011), with 3.0 percent compounded for each fiscal year thereafter. Plan provisions are established and may be amended only by the State of Mississippi Legislature.

Contributions. PERS members are required to contribute 9.00% of the annual covered salary, and the City is required to contribute at an actuarially determined rate. The employer's rate as of September 30, 2017 was 15.75% of annual covered payroll. Plan provisions and the Board of Trustees' authority to determine contribution rates are established by Section 25-11-1 of the Mississippi Code of 1972, as amended, and may be amended only by the Mississippi Legislature. The City's contributions to amended, and may be amended only by the Mississippi Legislature. The City's contributions to PERS for the fiscal years ending September 30, 2017, 2016, and 2015 were \$917,431, \$960,609, and \$889,499, respectively, which equaled the required contributions for each year.

Pension Liabilities, Pension Expense, and Deferred Outflows of Resources and Deferred Inflows of Resources Related to Pensions

At September 30, 2017, the City reported a liability of \$15,076,920 for its proportionate share of the net pension liability. The net pension liability was measured as of June 30, 2017, and the total pension liability used to calculate the net pension liability was determined by an actuarial valuation as of that date. The City's proportion of the net pension liability was based on a projection of the City's long-term share of contribution to the pension plan relative to projected contributions of all participating entities, actuarially determined. The City's proportionate share used to calculate the September 30, 2017 net pension liability was 0.090697 percent, which was based on a measurement date of June 30, 2017. This was a decrease of 0.001127 percent from its proportionate share used to calculate the September 30, 2016 net pension liability, which was based on a measurement date of June 30, 2016.

For the year ended September 30, 2017, the City recognized pension expense of \$1,544,601. At September 30, 2017, The City reported deferred outflows of resources and deferred inflows of resources related to pensions from the following sources:

	of Resources	of Resources
Differences between expected and actual experience Net difference between projected and actual earnings	\$ 420,178 \$	92,924
on pension plan investments	1,071,125	154,861
Changes of assumptions	908,418	38,221
Changes in the proportion and differences between the City's contributions and proportionate share of		0.400.000
contributions City contributions subsequent to the measurement	-	2,120,333
date	245,907	
	\$ 2,645,628 \$	2,406,339

\$245,907 reported as deferred outflows of resources related to pensions resulting from City contributions subsequent to the measurement date will be recognized as a reduction to the net pension liability in the year ended September 30, 2018. Other amounts reported as deferred outflows of resources and deferred inflows of resources related to pensions will be recognized in pension expense as follows:

Year ending September 30,	
2018	\$ 229,568
2019	(154,453)
2020	(43,018)
2021	(38,715)
	\$ (6,618)

Actuarial Assumptions. The total pension liability in the June 30, 2017 actuarial valuation was determined using the following actuarial assumptions, applied to all periods included in the measurement:

Inflation	3.00 percent
Salary increases	3.75 - 18.50 percent, including inflation
Investment rate of return	7.75 percent, net of pension plan investment expense, including inflation

Mortality rates were based on the RP-2014 Healthy Annuitant Blue Collar Table Projected with Scale BB to 2022, with males' rates set forward one year.

The actuarial assumptions used in the June 30, 2017 valuation were based on the results of an actuarial experience study for the period July 1, 2012 to June 30, 2016. The experience report is dated April 18, 2017.

The long-term expected rate of return on pension plan investments was determined using a log-normal distribution analysis in which best-estimate ranges of expected future real rates of return (expected nominal returns, net of pension plan investment expense and the assumed rate of inflation) are developed for each major asset class. These ranges are combined to produce the long-term expected rate of return by weighting the expected future real rates of return by the target asset allocation percentage and by adding expected inflation.

The target asset allocation and best estimates of arithmetic real rates of return for each major asset class as of June 30, 2017, are summarized in the following table:

	Target	Long-Term Expected Real
Asset Class	Allocation	Rate of Return
U.S. Broad	27.00 %	4.60 %
International Eqity	18.00	4.50
Emerging Markets Equity	4.00	4.75
Global	12.00	4.75
Fixed Income	18.00	0.75
Real Assets	10.00	3.50
Private Equity	8.00	5.10
Emerging Debt	2.00	2.25
Cash	1.00	0.00
Total	100.00 %	

Discount rate. The discount rate used to measure the total pension liability was 7.75 percent. The projection of cash flows used to determine the discount rate assumed that plan member contributions will be made at the current contribution rate (9.00%) and that employer contributions will be made at the current employer contribution rate (15.75%). Based on those assumptions, the pension plan's fiduciary net position was projected to be available to make all projected future benefit payments of current plan members. Therefore, the long-term expected rate of return on pension plan investments was applied to all periods of projected benefit payments to determine the total pension liability.

Sensitivity of the City's Proportionate Share of the Net Pension Liability to Changes in the Discount Rate. The following presents the City's proportionate share of the net pension liability calculated using the discount rate of 7.75 percent, as well as what the City's proportionate share of the net pension liability would be if it were calculated using a discount rate that is 1-percentage-point lower (6.75 percent) or 1-percentage-point higher (8.75 percent) than the current rate:

			Current	
		1% Decrease	Discount	1% Increase
		(6.75%)	Rate (7.75%)	(8.75%)
City's proportionate share	_			
of the net pension liability	\$	19,774,387	\$ 15,076,920	\$ 11,177,001

Pension Plan Fiduciary Net Position. Detailed information about the pension plan's fiduciary net position is available in the separately issued PERS financial report.

Note 11 - Commitments and Contingencies

Litigation - The City of Corinth is party to legal proceedings, many of which occur in the normal course of governmental operations. It is not possible at the present time to estimate outcome or liability, if any, of the City with respect to the various proceedings. However, the City's legal counsel does not expect any liability resulting from these lawsuits will have a material adverse effect on the financial condition of the City.

Federal Grants - The City participates in numerous federal grant programs, which are governed by various rules and regulations of the grantor agencies. Costs charged to the respective grant programs are subject to audit and adjustment by the grantor agencies; therefore, to the extent that the City has not complied with the rules and regulations governing the grants, refunds of any money received may be required. Accordingly, no provision for any liability that may result has been recognized in the City's financial statements.

See Note 5 for commitments on construction contracts.

Note 12 - Risk Management

The City is exposed to various risks of loss related to torts, theft of, damage to, and destruction of assets, errors and omissions, injuries to employees, and natural disasters. Except as described below, the City carries commercial insurance for these risks. Settled claims resulting from these insured risks have not exceeded commercial insurance coverage in any of the past three fiscal years.

Participation in Public Entity Risk Pool

The City is a member of the Mississippi Municipal Workers' Compensation Group (MMWCG) and the Mississippi Municipal Liability Plan (MMLP), both of which are administered by Municipal Services, Inc. Both groups are risk-sharing pools. Such a pool is frequently referred to as a self-insurance pool.

MMWCG covers risk of loss arising from injuries to the City's employees. The Mississippi Workers' Compensation Commission requires that an indemnity agreement be executed by each member in a workers' compensation self-insurance pool for the purpose of jointly and severally binding the pool and each of the employers comprising the group to meet the workers' compensation obligations of each member. Each member of the MMWCG contributes quarterly to a fund held in trust. The funds in the trust account are used to pay any employee claim. If total claims during a year were to deplete the trust account, then the pool members would be required to pay for the deficiencies. The City has not had an additional assessment for excess losses incurred by the pool.

MMLP covers the risk of loss related to torts and other liability claims. The general policy limit is \$500,000 per occurrence, but the policy also tracks the Mississippi tort claims law for municipalities which limits the City's liability to \$250,000 per occurrence. The policy also covers up to \$1,000,000 in federal claims. As with the MMWCG, pool members would be required to pay for the deficiency should total claims for the year exceed member contributions. The City has received no assessments for excess losses incurred by the pool.

Note 13 - Operating Leases

As Lessor:

On November 1, 2007, the City entered into a non-cancellable operating lease agreement with AbilityWorks, Inc. for the lease of a building owned by the City for the purpose of conducting the business activities of AbilityWorks, Inc. The operating lease stipulated that the lease would pay approximately \$4,000 per month in lease payments commencing November 1, 2007 for a term of 15 years. At the end of the lease term, the lessee has the right to renew for an additional 3 months.

The City receives income from property it leases under non-cancellable operating leases. Total income from such leases was \$48,000 for the year ended September 30, 2017.

The future minimum lease receivables for these leases are as follows:

Year Ending September 30	 Amount
2018	48,000
2019	48,000
2020	48,000
2021	48,000
2022	48,000
2023	4,000
Total Minimum Payments Required	\$ 244,000

Note 14 - Deficit Fund Balances of Individual Funds

The following funds reported deficits in fund balances at September 30, 2017:

FUND	<u>AMOUNT</u>
CDBG Fund	\$ 13,400
EDA Drainage Project Fund	482,834
2018 GO Bond Fund	585,976
	\$ 1,082,210

Note 15 - Prior Period Adjustments

A summary of significant Net Position/Fund Balance adjustments is as follows:

Exhibit B - Statement of Activities (Governmental Activities)

Explanation	Amount
To correct beginning balances in mobile equipment capital assets Total prior period adjustments - governmental activities	\$ <u>14,000</u> \$ <u>14,000</u>

Note 16 - Tax Abatements

For the year beginning October 1, 2016, the Governmental Accounting Standards Board (GASB) implemented Statement 77, *Tax Abatement Disclosures*. This statement requires governmental entities to disclose the reduction in tax revenues resulting from an agreement between one or more governments and an individual or entity in which (a) one or more governments promise to forgo tax revenues to which they are otherwise entitled and (b) the individual or entity promises to take a specific action after the agreement has been entered into that contributes to economic development or otherwise benefits the governments or the citizens of those governments.

The Board of Aldermen negotiate property tax abatements on an individual basis. All abatements are either for seven or ten years and are for economic development purposes. The City had tax abatement agreements with nine entities as of September 30, 2017.

The City had two types of abatements, none of which provides for the abatement of school or state tax levies:

Section 27-31-101, Miss. Code (Ann.) 1972 All allowable property tax levies.

There are three companies that have tax abatements under this statute.

The total amount of taxes abated during the fiscal year under this statute was \$161,132.

Section 17-21-5, Miss. Code (Ann.) 1972 All allowable property tax levies.

There are six companies that have tax abatements under this statute.

The total amount of taxes abated during the fiscal year under this statute was \$7,231.

Note 17 - Effects of Deferred Amounts on Net Position

The governmental activities' unrestricted net position amount of (\$4,638,603) includes the effect of deferred inflows/outflows of resources related to pensions. A portion of the deferred outflow of resources related to pension in the amount of \$203,193 resulting from City contributions subsequent to the measurement date will be recognized as a reduction of the net pension liability in the year ended September 30, 2017. The \$1,973,976 balance of the deferred outflow of resources related to pensions at September 30, 2017, will be recognized in pension expense over the next three years. The \$1,972,829 balance of the deferred inflow of resources related to pension at September 30, 2017, will be recognized in pension expense over the next four years.

The business-type activities' unrestricted net position amount of \$1,497,855 includes the effect of deferred inflows/outflows of resources related to pensions. A portion of the deferred outflow of resources related to pension in the amount of \$42,714 resulting from City contributions subsequent to the measurement date will be recognized as a reduction of the net pension liability in the year ended September 30, 2017. The \$671,652 balance of the deferred outflow of resources related to pensions at September 30, 2017, will be recognized in pension expense over the next three years. The \$433,510 balance of the deferred inflow of resources related to pension at September 30, 2017, will be recognized in pension expense over the next four years.

Please reference Note 10 for details on amortization of deferred outflows/inflows related to pensions.

Note 18 - Subsequent Events

Events that occur after the Statement of Net Position date but before the financial statements were available to be issued must be evaluated for recognition or disclosure. The effects of subsequent events that provide evidence about conditions that existed at the Statement of Net Position date are recognized in the accompanying financial statements. Subsequent events which provide evidence about conditions that existed after the Statement of Net Position date require disclosure in the accompanying notes. Management has evaluated the activity of the City through May 25, 2018, (the date the financial statements were available to be issued) and determined that the following subsequent events have occurred that would require disclosure in the notes to the financial statements. No adjustments were considered necessary to the financial statements.

- On January 9, 2018, the Board approved the issue of a general obligation bond in the amount of \$2,000,000. The proceeds will be used for infrastructure improvements.
- On February 21, 2018, the Board approved the issue of a capital lease payable in the amount of \$136,000 for the purchase of a knuckle boom truck and trash body with chassis.
- On March 27, 2018, the Magnolia Regional Health Center's bond rating was downgraded from Ba3 to Baa3 by Moody's Investors Service. A default may adversely affect the City's own ability to borrow.

REQUIRED SUPPLEMENTARY INFORMATION

CITY OF CORINTH, MISSISSIPPI Budgetary Comparison Schedule - General Fund For the Year Ended September 30, 2017

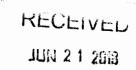
							Variances								
		Budge	Amounts		Actual		Positive	egative)							
		Original	Final	1)	Non-GAAP Basis	s) .	Original to Final		Final to Actual						
Revenues:			-												
Taxes	\$	2,541,000	\$	2,544,000	\$	2,373,515	\$	3,000	\$	(170,485)					
Licenses and Permits		605,200	•	619,200	·	630,159		14,000		10,959					
Intergovernmental		6,812,300		6,804,040		6,998,172		(8,260)		194,132					
Charges for Services		177,000		181,500		182,339		4,500		839					
Fines and Forfeits		645,000		635,000		623,113		(10,000)		(11,887)					
Other		71,685		79,590		87,473		7,905		7,883					
Total Revenues	_	10,852,185	_	10,863,330		10,894,771		11,145		31,441					
Expenditures:															
General Government		2,730,157		2,340,524		2,150,153		389,633		190,371					
Public Safety		6,888,878		6,746,450		6,193,733		142,428		552,717					
Public Works		2,014,388		2,200,400		2,037,504		(186,012)		162,896					
Culture and Recreation		-				-		-		-					
Debt Service:		-		-		-		-		-					
Principal		76,500		84,500		79,745		(8,000)		4,755					
Interest		-				6,369		-		(6,369)					
Other				-		-		-		-					
Total Expenditures	_	11,709,923	_	11,371,874		10,467,504		338,049		904,370					
Excess (Deficiency) of Revenues															
Over (Under) Expenditures	_	(857,738)		(508,544)		427,267		349,194		935,811					
Other Financing Sources (Uses):															
Proceeds from sale of capital assets		-		-		272		-		272					
Operating transfers in		-		600,000		-		600,000		(600,000)					
Operating transfers out				(900,000)		(256,374)		(900,000)		643,626					
Total Other Financing Sources (Uses)	_	-	_	(300,000)		(256,102)		(300,000)		43,898					
Net Change in Fund Balances	_	(857,738)		(808,544)		171,165		49,194		979,709					
Fund Balances:															
October 1, 2016	_	7,535,824	_	7,535,824		7,535,824				-					
September 30, 2017	\$_	6,678,086	. \$_	6,727,280	\$_	7,706,989	\$	49,194	\$	979,709					

CITY OF CORINTH, MISSISSIPPI SCHEDULE OF THE CITY'S PROPORTIONATE SHARE OF THE NET PENSION LIABILITY PERS Last 10 Fiscal Years*

City's proportion of the net pension liability (asset)	-	2017 0.090697%	-	2016 0.091820%	-	2015 0.089430%	2014 0.091881%
City's proportionate share of the net pension liability (asset)	\$	15,076,920	\$	16,402,059	\$	13,824,114 \$	10,924,352
City's covered payroll	\$	5,818,286	\$	6,099,105	\$	5,647,613 \$	5,629,460
City's proportionate share of the net pension liability (asset) as a percentage of its covered payroll		259.13%		268.93%		244.78%	194.06%
Plan fiduciary net position as a percentage of the total pension liability		61.49%		57.47%		61.70%	67.21%

^{*} The amounts presented for each fiscal year were determined as of the measurement date of 6/30 of the year prior to the fiscal year presented.

This schedule is presented to illustrate the requirement to show information for 10 years. However, GASB 68 was implemented in FYE 9/30/15, and, until a full 10-year trend is compiled, the City has only presented information for the years in which information is available.



CITY OF CORINTH, MISSISSIPPI SCHEDULE OF CITY CONTRIBUTIONS PERS Last 10 Fiscal Years*

Contractually required contribution Contributions in relation to the	\$ 2017 917,431 \$	2016 960,609 \$	2015 889,499 \$	2014 886,640
contractually required contribution Contribution deficiency (excess)	\$ (917,431)	(960,609)	(889,499)	(886,640)
City's covered payroll Contributions as a percentage of	5,824,959	6,099,105	5,647,613	5,629,460
covered payroll	15.75%	15.75%	15.75%	15.75%

This schedule is presented to illustrate the requirement to show information for 10 years. However, GASB 68 was implemented in FYE 9/30/15, and, until a full 10-year trend is compiled, the City has only presented information for the years in which information is available.

RECEIVED
JUN 2 1 253

CITY OF CORINTH, MISSISSIPPI Notes to the Required Supplementary Information For the Year Ended September 30, 2017

Budgetary Comparison Schedule

(1) Basis of Presentation.

The Budgetary Comparison Schedule presents the original legally adopted budget, the final legally adopted budget, the actual data on the GAAP basis, variances between the original budget and the final budget, and variances between the final budget and the actual data. This schedule is presented for the General Fund and each major special revenue fund.

Budget/GAAP Reconciliation

The major differences between the budgetary basis and the GAAP basis are:

- 1. Revenues are recorded when received in cash (budgetary) as opposed to when susceptible to accrual (GAAP).
- 2. Expenditures are recorded when paid in cash (budgetary) as opposed to when susceptible to accrual (GAAP).

The following schedule reconciles the amounts on the Budgetary Comparison Schedule - General Fund to the amounts on the Statement of Revenues, Expenditures and Changes in Fund Balances - Governmental Funds:

		Net Change in Fund Balance General Fund
	•	a on oran and
Budget (Cash Basis)	\$	171,165
Net adjustments for Revenue Accruals		(19,232)
GAAP Basis	\$	151,933

(2) Budget Amendments and Revisions.

Statutory requirements dictate how and when the City's budget is to be prepared. Generally, in the month of August, prior to the ensuing fiscal year beginning each October 1, the Board of Aldermen of the City, using historical and anticipated fiscal data and proposed budgets submitted by the City Clerk, Police Chief, Fire Chief and Public Works Director for his or her respective department, prepares an original budget for each of the Governmental Funds and Proprietary Funds for said fiscal year. The completed budget for the fiscal year includes for each fund every source of revenue, each general item of expenditure, and the unencumbered cash and investments balances. When during the fiscal year it appears to the Board of Aldermen that budgetary estimates will not be met, it may make revisions to the budget.

The City's budget is prepared principally on the cash basis of accounting. All appropriations lapse at year end, and there are no encumbrances to budget because state law does not require that funds be available when goods or services are ordered, only when payment is made.

CITY OF CORINTH, MISSISSIPPI Notes to the Required Supplementary Information For the Year Ended September 30, 2017

Pension Schedules

(1) Change of assumptions.

2015:

The expectation of retired life mortality was changed to the RP-2014 Healthy Annuitant Blue Collar Table projected to 2016 using Scale BB rather than the RP-2000 Mortality Table, which was used prior to 2015.

The expectation of disabled mortality was changed to the RP-2014 Disabled Retiree Table, rather than the RP-2000 Disabled Mortality Table, which was used prior to 2015.

Withdrawal rates, pre-retirement mortality rates, disability rates and service retirement rates were also adjusted to more closely reflect actual experience.

Assumed rates of salary increase were adjusted to more closely reflect actual and anticipated experience.

The price inflation and investment rate of return assumptions were changed from 3.50% to 3.00% and 8.00% to 7.75% respectively.

2016:

The assumed rate of interest credited to employee contributions was changed from 3.50% to 2.00%.

2017:

The expectation of retired life mortality was changed to the RP-2014 Healthy Annuitant Blue Collar Mortality Table projected with Scale BB to 2022. Small adjustments were also made to the Mortality Table for disabled lives.

The wage inflation assumption was reduced from 3.75% to 3.25%.

Withdrawal rates, pre-retirement mortality rates, disability rates and service retirement rates were also adjusted to more closely reflect actual experience.

The percentage of active member disabilities assumed to be in the line of duty was increased from 6% to 7%.

(2) Changes in benefit provisions

2016:

Effective July 1, 2016, the interest rate on employee contributions shall be calculated based on the money market rate as published by the Wall Street Journal on December 31 of each preceding year with a minimum rate of one percent and a maximum rate of five percent.

KECEIVED

SUPPLEMENTARY INFORMATION

CITY OF CORINTH, MISSISSIPPI Combining Balance Sheet - Other Governmental Funds September 30, 2017

	Fire Protection Fund	 Library Fund	Park and Playground Fund	Tourism Construction Fund	 Tourism Budget Fund	 CDBG Fund	EDA Drainage Project Fund	_	2018 GO Bond Fund	Municipal B & I Fund	_(Total Other Governmental
Assets Cash and cash equivalents Property taxes receivable Intergovernmental receivables Due from other funds	\$ 350,610 - - 1,308	\$ 244,744 110,614 1,879	\$ 256,615 147,485 2,508	\$ 691,416 - 55,447	\$ 381 - 55,447	\$ 9,637 - 158,704 3,789	\$ - \$ - -		2,290 - - -	\$ 276,142 442,454 7,515	\$	1,831,835 700,553 281,500 5,097
Total Assets	\$ 351,918	\$ 357,237	\$ 406,608	\$ 746,863	\$ 55,828	\$ 172,130	\$ \$	_	2,290	\$ 726,111	\$ _	2,818,985
Liabilities and Fund Balances												
Liabilities: Accounts payable Due to other funds Total Liabilities	\$ -	\$ <u>-</u>	\$ <u>-</u>	\$ 	\$ <u>.</u>	\$ 184,222 1,308 185,530	\$ 482,834 482,834	_	588,266 588,266	\$ - ; 	\$ 	184,222 1,072,408 1,256,630
Deferred Inflows of Resources Unavailable revenue - property taxe Total Deferred Inflows of Resource	<u>-</u> _	 110,614 110,614	147,485 147,485		 <u> </u>	<u></u>		_	<u> </u>	442,454 442,454	-	700,553 700,553
Fund Balances: Restricted:												
Public safety	351,918	-	-	-	-	-	-		-	-		351,918
Public works	-	-	-	740,000	- FF 000	-	-		•	-		-
Culture and recreation Debt service Committed:	-	-	-	746,863	55,828 -	-	-		-	283,657		802,691 283,657
Culture and recreation Unassigned	-	 246,623	259,123	- -	-	(13,400)	(482,834)	_	(585,976)	-	_	505,746 (1,082,210)
Total Fund Balance	351,918	 246,623	259,123	746,863	55,828	(13,400)	(482,834)	_	(585,976)	283,657	_	861,802
Total Liabilities and Fund Balances	\$ 351,918	\$ 357,237	\$ 406,608	\$ 746,863	\$ 55,828	\$ 172,130	\$ \$; _	2,290	\$ 726,111	\$_	2,818,985

The notes to the financial statements are an integral part of this statement.

CITY OF CORINTH, MISSISSIPPI Combining Statement of Revenues, Expenditures and Changes in Fund Balances - Other Governmental Funds For the Year Ended September 30, 2017


	Fire Protection Fund	Library Fund	Park and Playground Fund		Tourism Construction Fund		Tourism Budget Fund	CDBG Fund		EDA Drainage Project Fund		2018 GO Bond Fund	Municipal B & 1 Fund	Total Other Governmental
Revenues: Property taxes Intergovernmental revenues Miscellaneous revenues Total Revenues	\$ 96,933 176 97,109	\$ 131,683 10,524 148 142,355	\$ 175,577 350,240 149 525,966	\$ -	672,557 198 672,755	\$	672,557 672,557	\$ 1,338,080 23 1,338,103	\$ -	- - - -	\$ -	-	\$ 526,722 44,729 119 571,570	\$ 833,982 3,185,620 813 4,020,415
Expenditures: Current: Public safety Public works Culture and recreation	96,988 - -	- - 169,252	- - 480,852		- - 602,238		- - 671,085	- 1,509,446 -		- 482,834 -		- 585,976 -		96,988 2,578,256 1,923,427
Debt Service: Principal Interest Other Total Expenditures	17,711 9,659 - 124,358	 169,252	480,852		602,238	=	671,085	1,509,446	-	482,834	-	- - - 585,976	395,000 146,918 3,320 545,238	412,711 156,577 3,320 5,171,279
Excess (Deficiency) of Revenues Over (Under) Expenditures Other Financing Sources (Uses):	(27,249)	 (26,897)	45,114		70,517	_	1,472	(171,343)	-	(482,834)	-	(585,976)	26,332	(1,150,864)
Operating Transfers In Total Other Financing Sources (Uses)	-	 		-	-	=		256,374 256,374	-		-	-	<u> </u>	256,374 256,374
Net Change in Fund Balances Fund Balances:	(27,249)	 (26,897)	45,114	-	70,517	_	1,472	85,031	-	(482,834)	-	(585,976)	26,332	(894,490)
October 1, 2016 September 30, 2017	\$ 379,167 351,918	\$ 273,520 246,623	\$ 214,009 259,123	\$.	676,346 746,863	- \$ _	54,356 55,828	\$ (98,431)	- \$ _	(482,834)	- \$_	(585,976)	\$ 257,325 283,657	\$ 1,756,292 861,802

The notes to the financial statements are an integral part of this statement.

CITY OF CORINTH, MISSISSIPPI Schedule of Expenditures of Federal Awards For the Year Ended September 30, 2017

	Catalog of Federal Domestic Assistance No.	Pass-Through Entity Number	Federal Expenditures
U.S. Department of Justice			
Passed-through Mississippi Department of Public Safety:	16.738	15HS2071 \$	10 141
Edward Byrne Memorial Justice Assistance Grant Program	16.738	15H52071 \$	18,141 5,990
Edward Byrne Memorial Justice Assistance Grant Program	16.738	14HS2072	89.481
Edward Byrne Memorial Justice Assistance Grant Program	10.730	14052072	113,612
Total passed through Mississippi Department of Public Safety Total U.S. Department of Justice			113,612
Total 0.5. Department of Justice			110,012
U.S. Department of Transportation			
Direct Grants			
Airport Improvement Program	20.106	N/A	357,726
Total direct grants			357,726
, ota a o g. ato			,
Passed-through Mississippi Department of Transportation:			
Highway Planning and Construction*	20.205	STP-0120-00 (016)	555,360
Highway Planning and Construction*	20.205	STP-999-09 (051)	27,700
Total passed through Mississippi Department of Transportation			583,060
Total U.S. Department of Transportation			940,786
U.S. Environmental Protection Agency			
Direct Grants			
Brownfields Assessment and Cleanup Cooperative Agreements	66.818	N/A	65,487
Total U.S. Environmental Protection Agency			65,487
U.S. Department of Homeland Security			
Direct Grants	07.044	A1/A	45 000
Assistance to Firefighters Grant	97.044	N/A	15,338
Total U.S. Department of Homeland Security			15,338
Total for All Federal Awards		\$	1,135,223
TOTAL TOTAL TOTAL ATTAINS		Ψ	1,100,220

^{* -} Denotes major program



CITY OF CORINTH, MISSISSIPPI Notes to the Supplementary Information For the Year Ended September 30, 2017

Schedule of Expenditures of Federal Awards:

Note 1 - Basis of Presentation

The accompanying schedule of expenditures of federal awards (the "Schedule") includes the federal award activity of the City of Corinth, Mississippi under programs of the federal government for the year ended September 30, 2017. The information in this schedule is presented in accordance with the requirements of Title 2 U.S. Code of Federal Regulations Part 200, *Uniform Administrative Requirements, Cost Principles, and Audit Requirements for Federal Awards* (Uniform Guidance). Because the schedule presents only a selected portion of the operations of the City of Corinth, Mississippi, it is not intended to and does not present the financial position, changes in net position or cash flows of the City of Corinth, Mississippi.

Note 2 - Summary of Significant Accounting Policies

Expenditures reported on the Schedule are reported on the modified accrual basis of accounting. Such expenditures are recognized following the cost principles contained in the Uniform Guidance, wherein certain types of expenditures are not allowable or are limited as to reimbursement. Negative amounts show on the Schedule represent adjustments or credits made in the normal course of business to amounts reported as expenditures in prior years.

Note 3 - Indirect Cost Rate

The City of Corinth, Mississippi has not elected to use the 10-percent de minimis indirect cost rate allowed under the Uniform Guidance.

OTHER INFORMATION

CITY OF CORINTH, MISSISSIPPI Schedule of Surety Bonds for Municipal Officials September 30, 2017

Name	Position	Company	_	Bond
Tommy Irwin	Mayor	Western Surety Company	\$	100,000
Vickie Roach	City Clerk/Tax Collector	Western Surety Company	\$	100,000
Benjamin Albarracin	Alderman	Travelers Casualty & Surety Co of America	\$	100,000
Chip Wood	Alderman	Travelers Casualty & Surety Co of America	\$	100,000
Mike Hopkins	Alderman	Travelers Casualty & Surety Co of America	\$	100,000
Micheal McFall	Alderman	Travelers Casualty & Surety Co of America	\$	100,000
Andrew Labas	Alderman	Travelers Casualty & Surety Co of America	\$	100,000
J. C. Hill	Alderman	Travelers Casualty & Surety Co of America	\$	100,000
John C. Ross	City Judge	Western Surety Company	\$	50,000
Brandy Smith	Deputy City Clerk	Western Surety Company	\$	100,000
Christe Bennett	Deputy City Clerk	Western Surety Company	\$	100,000
Alicia Walker	Deputy City Clerk	Western Surety Company	\$	100,000
Greg Tyson	Building Inspector	Western Surety Company	\$	25,000
Greg Tyson	Building Official	Western Surety Company	\$	50,000
Zane Elliott	Court Clerk	Western Surety Company	\$	100,000
Ginger Seawright	Deputy Court Clerk	Western Surety Company	\$	100,000
Missy Wilbanks	Deputy Court Clerk	Western Surety Company	\$	100,000
Deena Willis	Deputy Court Clerk	Western Surety Company	\$	100,000
Donna Null	Deputy Tax Collector	Western Surety Company	\$	100,000
Ralph Dance	Chief of Police	Western Surety Company	\$	50,000
Kim Ratliff	Project Coordinator	Western Surety Company	\$	50,000

REPORTS ON INTERNAL CONTROL AND COMPLIANCE

JUN 2 1 2018



Member of:

American Institute of Certified Public Accountants Alabama Society of Certified Public Accountants Mississippi Society of Certified Public Accountants

Certified Public Accountants

www.sparkscpas.com

INDEPENDENT AUDITORS' REPORT ON INTERNAL CONTROL OVER FINANCIAL REPORTING AND ON COMPLIANCE AND OTHER MATTERS BASED ON AN AUDIT OF FINANCIAL STATEMENTS PERFORMED IN ACCORDANCE WITH GOVERNMENT AUDITING STANDARDS

Honorable Mayor and Board of Aldermen City of Corinth, Mississippi

We have audited, in accordance with the auditing standards generally accepted in the United States of America and the standards applicable to financial audits contained in *Government Auditing Standards* issued by the Comptroller General of the United States, the financial statements of the governmental activities, the business-type activities, each major fund, and the aggregate remaining fund information of the City of Corinth, Mississippi, as of and for the year ended September 30, 2017, and the related notes to the financial statements, which collectively comprise the City of Corinth, Mississippi's basic financial statements, and have issued our report thereon dated May 25, 2018.

Internal Control Over Financial Reporting

In planning and performing our audit of the financial statements, we considered the City of Corinth, Mississippi's internal control over financial reporting (internal control) to determine the audit procedures that are appropriate in the circumstances for the purpose of expressing our opinions on the financial statements, but not for the purpose of expressing an opinion on the effectiveness of the City of Corinth, Mississippi's internal control. Accordingly, we do not express an opinion on the effectiveness of the City of Corinth, Mississippi's internal control.

A deficiency in internal control exists when the design or operation of a control does not allow management or employees, in the normal course of performing their assigned functions, to prevent, or detect and correct misstatements on a timely basis. A material weakness is a deficiency, or a combination of deficiencies, in internal control, such that there is a reasonable possibility that a material misstatement of the entity's financial statements will not be prevented, or detected and corrected on a timely basis. A significant deficiency is a deficiency, or a combination of deficiencies, in internal control that is less severe than a material weakness, yet important enough to merit attention by those charged with governance.

Our consideration of internal control was for the limited purpose described in the first paragraph of this section and was not designed to identify all deficiencies in internal control that might be material weaknesses or significant deficiencies. Given these limitations, during our audit we did not identify any deficiencies in internal control that we consider to be material weaknesses. However, material weaknesses may exist that have not been identified.

Compliance and Other Matters

As part of obtaining reasonable assurance about whether the City of Corinth, Mississippi's financial statements are free from material misstatement, we performed tests of its compliance with certain provisions of laws, regulations, contracts, and grant agreements, noncompliance with which could have a direct and material effect on the determination of financial statement amounts. However, providing an opinion on compliance with those provisions was not an objective of our audit, and accordingly, we do not express such an opinion.

Florence, Alabama Phone: (256)764-0991

Booneville, Mississippi Phone: (662)728-6172 Red Bay, Alabama Phone: (256)356-9375

Corinth, Mississippi Phone: (662)286-7082 Muscle Shoals, Alabama Phone: (256)314-5082

luka, Mississippi Phone: (662)423-505**7** The results of our tests disclosed no instances of noncompliance or other matters that are required to be reported under Government Auditing Standards.

Purpose of this Report

The purpose of this report is solely to describe the scope of our testing of internal control and compliance and the results of that testing, and not to provide an opinion on the effectiveness of the entity's internal control or on compliance. This report is an integral part of an audit performed in accordance with Government Auditing Standards in considering the entity's internal control and compliance. Accordingly, this communication is not suitable for any other purpose.

The openess CPA Finn, P.C. The Sparks CPA Firm, P.C. Certified Public Accountants

Corinth, Mississippi

May 25, 2018

KEULIVED JUN 2 1 2013



Member of:

American Institute of Certified Public Accountants
Alabama Society of Certified Public Accountants
Mississippi Society of Certified Public Accountants

Certified Public Accountants

www.sparkscpas.com

INDEPENDENT AUDITORS' REPORT ON COMPLIANCE FOR EACH MAJOR FEDERAL PROGRAM AND REPORT ON INTERNAL CONTROL OVER COMPLIANCE REQUIRED BY THE UNIFORM GUIDANCE

Honorable Mayor and Board of Aldermen City of Corinth, Mississippi

Report on Compliance for Each Major Federal Program

We have audited the City of Corinth, Mississippi's compliance with the types of compliance requirements described in the *OMB Compliance Supplement* that could have a direct and material effect on each of the City of Corinth, Mississippi's major federal programs for the year ended September 30, 2017. City of Corinth, Mississippi's major federal programs are identified in the summary of auditors' results section of the accompanying schedule of findings and questioned costs.

Management's Responsibility

Management is responsible for compliance with federal statutes, regulations, and the terms and conditions of its federal awards applicable to its federal programs.

Auditors' Responsibility

Our responsibility is to express an opinion on compliance for each of the City of Corinth, Mississippi's major federal programs based on our audit of the types of compliance requirements referred to above. We conducted our audit of compliance in accordance with auditing standards generally accepted in the United States of America; the standards applicable to financial audits contained in *Government Auditing Standards*, issued by the Comptroller General of the United States; and the audit requirements of Title 2 U.S. *Code of Federal Regulations* Part 200, *Uniform Administrative Requirements, Cost Principles, and Audit Requirements for Federal Awards* (Uniform Guidance). Those standards and the Uniform Guidance require that we plan and perform the audit to obtain reasonable assurance about whether noncompliance with the types of compliance requirements referred to above that could have a direct and material effect on a major federal program occurred. An audit includes examining, on a test basis, evidence about the City of Corinth, Mississippi's compliance with those requirements and performing such other procedures as we considered necessary in the circumstances.

We believe that our audit provides a reasonable basis for our opinion on compliance for each major federal program. However, our audit does not provide a legal determination of the City of Corinth, Mississippi's compliance.

Opinion on Each Major Federal Program

In our opinion, the City of Corinth, Mississippi complied, in all material respects, with the types of compliance requirements referred to above that could have a direct and material effect on each of its major federal programs for the year ended September 30, 2017.

Florence, Alabama Phone: (256)764-0991

Booneville, Mississippi Phone: (662)728-6172 **Red Bay, Alabama** Phone: (256)356-9375

Corinth, Mississippi Phone: (662)286-7082 Muscle Shoals, Alabama Phone: (256)314-5082

luka, Mississippi Phone: (662)423-505**7**

Report on Internal Control Over Compliance

Management of the City of Corinth, Mississippi is responsible for establishing and maintaining effective internal control over compliance with the types of compliance requirements referred to above. In planning and performing our audit of compliance, we considered the City of Corinth, Mississippi's internal control over compliance with the types of requirements that could have a direct and material effect on each major federal program to determine the auditing procedures that are appropriate in the circumstances for the purpose of expressing an opinion on compliance for each major federal program and to test and report on internal control over compliance in accordance with the Uniform Guidance, but not for the purpose of expressing an opinion on the effectiveness of internal control over compliance. Accordingly, we do not express an opinion on the effectiveness of the City of Corinth, Mississippi's internal control over compliance.

A deficiency in internal control over compliance exists when the design or operation of a control over compliance does not allow management or employees, in the normal course of performing their assigned functions, to prevent, or detect and correct, noncompliance with a type of compliance requirement of a federal program on a timely basis. A material weakness in internal control over compliance is a deficiency, or combination of deficiencies, in internal control over compliance, such that there is a reasonable possibility that material noncompliance with a type of compliance requirement of a federal program will not be prevented, or detected and corrected, on a timely basis. A significant deficiency in internal control over compliance is a deficiency, or a combination of deficiencies, in internal control over compliance with a type of compliance requirement of a federal program that is less severe than a material weakness in internal control over compliance, yet important enough to merit attention by those charged with governance.

Our consideration of internal control over compliance for the limited purpose described in the first paragraph of this section and was not designed to identify all deficiencies in internal control over compliance that might be material weaknesses or significant deficiencies. We did not identify any deficiencies in internal control over compliance that we consider to be material weaknesses. However, material weaknesses may exist that have not been identified.

The purpose of this report on internal control over compliance is solely to describe the scope of our testing of internal control over compliance and the results of that testing based on the requirements of the Uniform Guidance. Accordingly, this report is not suitable for any other purpose.

The Sparks CPA Firm, P.C. Certified Public Accountants

The opports CPA Firm, P.C.

Corinth, Mississippi

May 25, 2018

INDEPENDENT AUDITORS' REPORT ON COMPLIANCE WITH STATE LAWS AND REGULATIONS

JUN 2 1 200



Member of:

American Institute of Certified Public Accountants Alabama Society of Certified Public Accountants Mississippi Society of Certified Public Accountants

Certified Public Accountants

www.sparkscpas.com

INDEPENDENT AUDITORS' REPORT ON COMPLIANCE WITH STATE LAWS AND REGULATIONS

Honorable Mayor and Board of Aldermen City of Corinth, Mississippi

We have audited the financial statements of the governmental activities, the business-type activities, each major fund, and the aggregate remaining fund information of the City of Corinth, Mississippi as of and for the year ended September 30, 2017, which collectively comprise the City of Corinth, Mississippi's basic financial statements and have issued our report thereon dated May 25, 2018. We conducted our audit in accordance with auditing standards generally accepted in the United States of America and the standards applicable to financial audits contained in *Government Auditing Standards*, issued by the Comptroller General of the United States.

As required by the state legal compliance audit program prescribed by the Office of the State Auditor, we have also performed procedures to test compliance with certain other state laws and regulations. However, providing an opinion on compliance with all state laws and regulations was not an objective of our audit and, accordingly, we do not express such an opinion.

The results of those procedures and our audit of the financial statements did not disclose any instances of noncompliance with state laws and regulations.

This report is intended solely for the information and use of the mayor, board of aldermen, management, federal awarding agencies and pass-through entities and the Office of the State Auditor and is not intended to be and should not be used by anyone other than these specified parties. However, this report is a matter of public record and its distribution is not limited.

The Sparks CPA Firm, P.C. Certified Public Accountants

The opports CPA Finn, F.C.

Corinth, Mississippi

May 25, 2018

JE.: 21 2013

Florence, Alabama Phone: (256)764-0991

Booneville, Mississippi

Phone: (662)728-6172

Red Bay, Alabama Phone: (256)356-9375

Corinth, Mississippi Phone: (662)286-7082 Muscle Shoals, Alabama Phone: (256)314-5082

łuka, Mississippi Phone: (662)423-505**7** SCHEDULE OF FINDINGS AND QUESTIONED COSTS

RECEIVED
JUN 2 1 2018

CITY OF CORINTH, MISSISSIPPI Schedule of Findings and Questioned Costs For the Year Ended September 30, 2017

Section 1: Summary of Auditors' Results

Financial Statements:

1. Type of auditors' report issued:
Governmental Activities:
Business-Type Activities:
General Fund:
Sewer System Fund:
Sanitation Enterprise Fund:
Aggregate Remaining Fund Information:
Aggregate Discretely Presented Component Units:

Unmodified
Unmodified
Unmodified
Unmodified
Adverse

2. Internal control over financial reporting:

a. Material weaknesses identified?

b. Significant deficiency identified?

3. Noncompliance material to financial statements noted? No

Federal Awards:

4. Internal control over major programs:

a. Material weaknesses identified?

b. Significant deficiencies identified?

 Type of auditors' report issued on compliance for major programs:
 Unmodified

6. Any audit findings disclosed that are required to be reported in accordance with 2 CFR 200.516(a) No

7. Identification of major programs:

CFDA Numbers Name of Federal Program or Cluster

20.205 Highway Planning and Construction

8. Dollar threshold used to distinguish between type A and type B: \$750,000

9. Auditee qualified as low-risk auditee?

Section II: Financial Statement Findings

The results of our tests did not disclose any findings related to the financial statements that are required to be reported by *Government Auditing Standards*.

-67-

Section III: Federal Award Findings and Questioned Costs

The results of our tests did not disclose any findings and questioned costs related to federal awards.

NECEIVED

JUN 2 1 2013

* a. . .