

The following document was not prepared by the Office of the State Auditor, but was prepared by and submitted to the Office of the State Auditor by a private CPA firm. The document was placed on this web page as it was submitted. The Office of the State Auditor assumes no responsibility for its content or for any errors located in the document. Any questions of accuracy or authenticity concerning this document should be submitted to the CPA firm that prepared the document. The name and address of the CPA firm appears in the document.


FINANCIAL REPORT

TOWN OF MANTACHIE, MISSISSIPPI Year Ended September 30, 2018



TABLE OF CONTENTS

INDEPENDENT AUDITORS' REPORT	2
MANAGEMENT'S DISCUSSION AND ANALYSIS	5
BASIC FINANCIAL STATEMENTS:	
Statement of Net Position	
Statement of Activities	
Balance Sheet – Governmental Funds	
Statement of Revenues, Expenditures and Changes in Fund Balances- Governmental Funds	
Reconciliation of the Governmental Funds Statement of Revenues, Expenditures and Changes in Fund-Balances to the Statement of Activities	
General Fund Statement of Revenues, Expenditures and Changes	
In Fund Balances-Budget and Actual - Budgetary Basis	21
Comparative Statement of Net Position - Proprietary Fund	22
Comparative Statement of Revenues, Expenses and Changes in Fund Net Position - Proprietary Fund	23
Comparative Statement of Cash Flows - Proprietary Fund	24
Notes to Financial Statements	25
REQUIRED SUPPLEMENTAL INFORMATION:	
Schedule of Town's Proportionate Share of the Net Pension Liability	
Schedule of Town's Contributions	
Notes to the Required Supplementary Information	42
OTHER SUPPLEMENTAL INFORMATION:	
General Fund Statement of Revenues, Expenditures and Changes	
In Fund Balances-Budget and Actual – Budgetary Basis Schedule of Surety Bonds	44 46
OTHER REPORTS:	
Report on Internal Control over Financial Reporting and on Compliance	
and Other Matters Based on an Audit of the Primary Government Financial	
Statements Performed in Accordance with Government Auditing Standards	47
Independent Auditors' Report on Compliance with State Laws and Regulations	50



P.O. Box 731 Tupelo, MS 38802 (662) 844-5226

P.O. Box 355 Fulton, MS 38843 (662) 862-4967



Partners Gary Franks, CPA Bryon Wilemon, CPA Jonathan Hagood, CPA Rudolph Franks, CPA (emeritus)

www.ffwhcpa.com

INDEPENDENT AUDITORS' REPORT

Honorable Mayor and Board of Aldermen Town of Mantachie, Mississippi

We have audited the accompanying financial statements of the governmental activities, the business-type activities, each major fund and the aggregate remaining fund information of the Town of Mantachie, Mississippi, as of and for the year ended September 30, 2018, and the related notes to the financial statements, which collectively comprise the Town's primary government financial statements as listed in the table of contents.

Management's Responsibility for the Financial Statements

Management is responsible for the preparation and fair presentation of these financial statements in accordance with accounting principles generally accepted in the United States of America; this includes the design, implementation, and maintenance of internal control relevant to the preparation and fair presentation of financial statements that are free from material misstatement, whether due to fraud or error.

Auditors' Responsibility

Our responsibility is to express opinions on these financial statements based on our audit. We conducted our audit in accordance with auditing standards generally accepted in the United States of America and the standards applicable to financial audits contained in Government Auditing Standards, issued by the Comptroller General of the United States. Those standards require that we plan and perform the audit to obtain reasonable assurance about whether the financial statements are free from material misstatement.

An audit involves performing procedures to obtain audit evidence about the amounts and disclosures in the financial statements. The procedures selected depend on the auditors' judgment, including the assessment of the risks of material misstatement of the financial statements, whether due to fraud or error. In making those risk assessments, the auditor considers internal control relevant to the entity's preparation and fair presentation of the financial statements in order to design audit procedures that are appropriate in the circumstances, but not for the purpose of expressing an opinion on the effectiveness of the entity's internal control. Accordingly, we express no such opinion. An audit also includes evaluating the appropriateness of accounting policies used and the reasonableness of significant accounting estimates made by management, as well as evaluating the overall presentation of the financial statements.

We believe that the audit evidence we have obtained is sufficient and appropriate to provide a basis for our audit opinions.

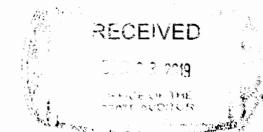
Summary of Opinions

Opinion Unit

Governmental Activities
Business-Type Activities
General Fund
Other Governmental Funds
Enterprise Fund
Aggregate Remaining Fund Information

Type of Opinion

Qualified Qualified Unmodified Unmodified Qualified Unmodified



Basis for Qualified Opinion

The Town of Mantachie, Mississippi does not maintain complete and adequate subsidiary records documenting the existence, completeness and valuation of the fixed assets included in the governmental activities, the business-type activities and the enterprise fund. Due to the lack of adequate subsidiary records, we were unable to satisfy ourselves as to the fair presentation of the fixed assets reported in the governmental activities, the business-type activities and the enterprise fund of the Town of Mantachie. Mississippi at September 30, 2018.

Qualified Opinion

In our opinion, except for the effects of the matter described in "Basis for Qualified Opinion" paragraph, the primary government financial statements referred to above present fairly, in all material respects, the financial position of the governmental activities, the business-type activities and the enterprise fund of the Town of Mantachie, Mississippi as of September 30, 2018, and the changes in financial position thereof for the year then ended in accordance with accounting principles generally accepted in the United States of America.

Unmodified Opinion

In our opinion, the financial statements referred to above present fairly, in all material respects, the respective financial position of general fund, other governmental funds and the aggregate remaining fund information of the Town of Mantachie, Mississippi as of September 30, 2018, and the respective changes in financial position in accordance with accounting principles generally accepted in the United States of America.

Other Matters

Required Supplementary Information

Accounting principles generally accepted in the United States of America require that the management's discussion and analysis on pages 5 through 13, the schedule of Town's proportionate share of the net pension liability and the schedule of the Town's contributions on pages 40 through 43 be presented to supplement the basis financial statements. Such information, although not a part of the basic financial statements, is required by the Governmental Accounting Standards board, who considers it to be an essential part of financial reporting for placing the basic financial statements in an appropriate operational, economic, or historical context. We have applied certain limited procedures to the required supplementary information in accordance with auditing standards generally accepted in the United States of America, which consisted of inquiries of management about the methods of preparing the information and comparing the information for consistency with management's responses to our inquiries, the basic financial statements, and other knowledge we obtained during our audit of the basic financial statements. We do not express an opinion or provide any assurance on the information because the limited procedures do not provide us with sufficient evidence to express and opinion or provide any assurance.

Other Information

Our audit was conducted for the purpose of forming opinions on the financial statements that collectively comprise the Town of Mantachie, Mississippi's basic financial statements. The individual fund financial statements and other supplemental information are presented for purposes of additional analysis and are not a required part of the basic financial statements.

The individual fund financial statements and other supplemental information are the responsibility of management and were derived from and relate directly to the underlying accounting and other records used to prepare the basic financial statements. Such information has been subjected to the auditing procedures applied in the audit of the basic financial statements and certain additional procedures, including comparing and reconciling such information directly to the underlying accounting and other records used to prepare the basic financial statements or to the basic financial statements themselves, and other additional procedures in accordance with auditing standards generally accepted in the United States of America. In our opinion, the individual fund financial statements and other supplemental information are fairly stated, in all material respects, in relation to the basic financial statements as a whole.

RECEIVED

LEC 0 3 2019

Other Reporting Required by Government Auditing Standards

In accordance with Government Auditing Standards, we have also issued a report dated July 11, 2019, on our consideration of the Town of Mantachie, Mississippi's internal control over financial reporting and our tests of its compliance with certain provisions of laws, regulations, contracts, and grant agreements and other matters. The purpose of that report is to describe the scope of our testing of internal control over financial reporting and compliance and the results of that testing and not to provide an opinion on the internal control over financial reporting or on compliance. That report is an integral part of an audit performed in accordance with Government Auditing Standards in considering the Town of Mantachie, Mississippi's internal control over financial reporting and compliance.

Franks, Franks, Wilcom & Hagood P.A. Franks, Franks, Wilcom & Hagood, P.A.

Fulton, Mississippi July 11, 2019

Required Supplemental Information for the Year Ended September 30, 2018

This section of the Town of Mantachie's Financial Report presents our discussion and analysis of the Town's financial performance during the fiscal year ending September 30, 2018. The information contained in this Management Discussion and Analysis has been prepared by management and should be considered in conjunction with the financial statements and the notes thereto, which follow this section.

FINANCIAL HIGHLIGHTS

- The assets of the Town exceeded its liabilities at September 30, 2018 and 2017 by \$1,101,650 and \$1,164,517. Of this amount, \$16,828 and \$155,554 may be used to meet the Town of Mantachie's ongoing obligations to citizens and creditors.
- As of September 30, 2018 and 2017, the Town of Mantachie's governmental funds reported combined ending fund balances of \$277,899 and \$388,048, a decrease of \$110,149 and an increase of \$62,829 in comparison to the prior years. Approximately 80.3% and 81.9% of the combined fund balances, \$223,197 and \$317,723 is considered unassigned and is available for spending at the Town of Mantachie discretion.
- The Town of Mantachie's total debt as of September 30, 2018 and 2017 was \$1,479,036 and \$1,545,036. Debt in the amount of \$66,000 and \$56,392 was repaid during the years ended September 30, 2018 and 2017.

OVERVIEW OF THE FINANCIAL STATEMENTS

This annual report consists of four parts—management's discussion and analysis (this section), the basic financial statements, required supplementary information, and an optional section that presents combining statements for non-major governmental funds. The basic financial statements include two kinds of statements that present different views of the Town of Mantachie.

- The first two statements are government-wide financial statements that provide both long-term and short-term information about the Town of Mantachie's overall financial status.
- The remaining statements are fund financial statements that focus on individual parts of the Town of Mantachie's operations in more detail than the government-wide statements.

The Governmental Funds statements tell how general government services such as public safety were financed in the short term as well as what remains for future spending. The Town of Mantachie has two Governmental Fund types: the General and Special Revenue.

Proprietary fund statements offer short- and long-term financial information about the activities the government operates in a similar manner as businesses, and include the Water and Sewer System funds.

The financial statements also include notes that explain some of the information in the financial statements and provide more detailed data. In addition to these required elements, we have included a section with combining statements that provide details about our non-major governmental funds, each of which are added together and presented in single columns in the basic financial statements.

RECEIVED

OVERVIEW OF THE FINANCIAL STATEMENTS (continued)

Figure A-1 summarizes the major features of the Town of Mantachie's financial statements, including the portion of the Town of Mantachie they cover and the types of information they contain. The remainder of this overview section of management's discussion and analysis explains the structure and contents of each of the statements.

Figure A-1

Major Features of the Town of Mantachie's Government-wide and Fund Financial Statements:

		Fund Statements					
	Government-wide Statements	Governmental Funds	Proprietary Funds				
Scope	Entire Town Government (except fiduciary funds) and the Town's component units.	The activities of the Town that are not proprietary or fiduciary, such as police, fire, and parks and recreation	Activities the Town operates similar to private businesses: Water and Sewer System.				
Required financial statements	Statement of Net Position; Statement of Activities	Balance Sheet; Statement of Revenues, Expenditures, and Changes in Fund Balances	Statement of Net Position; Statement of Revenues, Expenses, and Changes in Net Position; Statement of Net Cash Flows				
Accounting basis and measurement focus	Accrual accounting and economic resources focus	Modified accrual accounting and current financial resources focus	Accrual accounting and economic resources focus				
Type of Asset/liability information	All assets and liabilities, both financial and capital, and short-term and long-term	Only assets expected to be used up and liabilities that come due during the year or soon thereafter, no capital assets included	All assets and liabilities, both financial and capital, and short-term and long-term				
Type of inflow/outflow information	All revenues and expenses during year, regardless of when cash is received or paid	Revenues for which cash is received during or soon after the end of the year, expenditures when goods or services have been received and payment is due during the year or soon thereafter	All revenues and expenses during year, regardless of when cash is received or paid				

Government-wide Statements

The government-wide statements report information about the Town of Mantachie as a whole using accounting methods similar to those used by private-sector companies. The statement of net position includes all of the government's assets and liabilities. All of the current year's revenues and expenses are accounted for in the statement of activities regardless of when cash is received or paid.

The two government-wide statements report the Town of Mantachie's net position and how they have changed. Net position—the difference between the Town of Mantachie's assets and liabilities—is one way to measure the Town of Mantachie's financial health, or position.

- Over time, increases or decreases in the Town of Mantachie's net position are an indicator
 of whether its financial health is improving or deteriorating, respectively.
- Governmental activities Most of the Town of Mantachie's basic services are included here, such as the police, fire, public works, and parks and recreation departments, and general administration. Property taxes, sales and use taxes, and state and federal grants finance most of these activities.
- Business-type activities The Town of Mantachie charges fees to customers to help it cover the costs of certain services it provides. The Town of Mantachie's water and sewer systems services are included here.

Fund Financial Statements

The fund financial statements provide more detailed information about the Town of Mantachie's most significant funds—not the Town as a whole. The "fund" level is where the basic unit of financial organization and operation within the Town of Mantachie exists. Funds are accounting tools that are used to keep track of specific sources of funding and spending for particular purposes. They are the basic budgetary and accounting entities.

- Some funds are required by State law and by bond covenants.
- The Board of Alderman establishes other funds to control and manage money for particular purposes or to show that it is properly using certain taxes and grants.

RECEIVED

-7-

The Town of Mantachie has two kinds of funds:

- Governmental funds—most of the Town of Mantachie's basic services are included in governmental funds, which focus on (1) how cash and other financial assets that can readily be converted to cash flow in and out and (2) the balances left at year-end that are available for spending. Consequently, the governmental funds statements provide a detailed shortterm view that help determine whether there are more or fewer financial resources that can be spent in the near future to finance the Town of Mantachie's programs. Because this information does not encompass the additional long-term focus of the government-wide statements, we provide additional information at the bottom of the governmental funds statement, or on the subsequent page, that explains the relationship (or differences) between them. The measurement focus of governmental funds is upon determination of financial position and changes in financial position (sources, uses, and balance of financial resources) rather than upon net income determination. These funds are maintained on a modified accrual basis of accounting (explained further in the notes to the financial statements under "Summary of Significant Accounting Policies"). The basic financial statements for governmental funds are the Balance Sheet and the Statement of Revenues, Expenditures, and Changes in Fund Balances. The Town of Mantachie utilizes two types of governmental funds: the General Fund and Special Revenue Funds.
- Proprietary funds—Services for which the Town of Mantachie charges customers a fee are
 generally reported in proprietary funds. Proprietary funds, like the government-wide
 statements, provide both long- and short-term financial information. The Town has only one
 type of proprietary funds—enterprise funds. The Town of Mantachie's enterprise funds are
 the same as its business-type activities yet provide more detail and additional information,
 such as cash flows. The measurement focus of proprietary funds is upon determination of
 net income, financial position and change in financial position. These funds are maintained
 on the accrual basis of accounting. The Statement of Net Position, Statement of Revenues,
 Expenses and Changes in Net Position, and Statement of Cash Flows are all required
 statements.

Government-wide Financial Analysis

Net position may serve over time as a useful indicator of a government's financial position. The Town of Mantachie's assets exceeded liabilities by \$1,101,650 at the close of the most recent fiscal year.

A large portion, 94% and 81%, of the Town's net position reflects its net investment in capital assets (such as land, buildings, machinery, equipment, and infrastructure) for the years ended September 30, 2018 and 2017, respectively. The Town uses these capital assets to provide services to citizens; however, these assets are not available for future spending. Although the Town's investment in its capital assets is reported net of related debt, it should be noted that the resources needed to repay this debt must be provided from other sources, since the capital assets themselves cannot be used to liquidate these liabilities.




Table A-1

Town of Mantachie's Net Position

	Governm Activiti		Busines Activ	• •	Total	Total
	2018	2017	<u>2018</u>	2017	2018	2017
Current and Other Assets	\$ 389,856	\$ 492,033	\$ 400,473	\$ 392,886	\$ 790,329	\$ 884,919
Capital Assets	538,217	401,910	1,972,689	2,081,764	2,510,906	2,483,674
Total Assets	928,073	893,943	2,373,162	2,474,650	3,301,235	3,368,593
Deferred Outflows	6,081	15,216	4,674	11,068	10,755	26,284
Total Deferred Outflows	6,081	15,216	4,674	11,068	10,755	26,284
Current and Other Liabilities	47,456	44,552	76,280	74,098	123,736	118,650
Long-Term Liabilities	313,094	302,452	1,741,461	1,783,930	2,054,555	2,086,382
Total Liabilities	360,550	347,004	1,817,741	1,858,028	2,178,291	2,205,032
Deferred Inflows	18,122	14,662	13,927	10,666	32,049	25,328
Total Deferred Inflows	18,122	14,662	13,927	10,666	32,049	25,328
Net Position:						
Net Investment in Capital						
Assets	538,217	401,910	493,653	536,728	1,031,870	938,638
Restricted	52,952	70,325	0	0	52,952	70,325
Unrestricted (Deficit)	(35,687)	75,258	52,515	80,296	16,828	155,554
Total Net Position	\$ 555,482	\$ 547,493	\$ 546,168	\$ 617,024	\$ 1,101,650	\$ 1,164,517

An additional portion of the Town's net position represents resources that are subject to external restrictions on how they may be used. The \$16,828 of unrestricted net position provides excess funds to meet the government's ongoing obligations to citizens and creditors.

Unrestricted net position of our business-type activities was \$52,515 at the end of the current fiscal year. These resources cannot be used to add to the net position surplus in governmental activities. The Town of Mantachie generally can only use this net position to finance the continuing operations of the business type activities.



Changes in net position: Approximately 26.30% of the Town of Mantachie's revenue comes from sales tax allocation. (See Table A-2.) This compares to 28.17% for the fiscal year ended September 30, 2017. Another 62.14% comes from fees charged for services and the balance is from investment earnings and other miscellaneous receipts. This compares to 64.02% for the fiscal year ended September 30, 2017.

Table A-2 and the narrative that follows consider the operations of governmental and business-type activities separately.

Table A-2

Changes in the Town of Mantachie's Net Position

	Governm		Busines Activi	••	Total	Total
	2018	2017	<u>2018</u>	2017	2018	2017
Revenues						
Program Revenues:						
Charges for Services	\$ 100,661	\$ 96.008	\$ 416,980	\$ 423,525	\$ 517,641	\$ 519,533
Operating Grants & Contributions	7,930	0	0	0	7,930	0
Capital Grants & Contributions	25,000	0	0	0	25,000	0
General Revenues:						
Sales Tax Allocation	219,095	228,560	0	0	219,095	228,560
Other Taxes	26,868	31,333			26,868	31,333
Intergovernmental Revenues	10,604	10,479			10,604	10,479
Investment Income	1,192	933	1,178	863	2,370	1,796
Other	23,524	19,7 7 9	0	0	23,524	19,779
Total Revenues	414,874	387,092	418,158	424,388	833,032	811,480
Expenses						
General Government	115,074	108,380	0	0	115,074	108,380
Public Safety	204,738	177,274	0	0	204,738	177,274
Public Works	64,734	63,485	0	0	64,734	63,485
Culture & Recreation	34,579	27,340	0	0	34,579	27,340
Water & Sewer	0	0	476,774	460,970	476,774	460,970
Total Expenses	419,125	376,479	476,774	460,970	895,899	837,449
Excess of Revenue Over Expenses	(4,251)	10,613	(58,616)	(36,582)	(62,867)	(25,969)
Transfers	12,240	12,240	(12,240)	(12,240)	0	0
Increase (Decrease) in Net Position	7,989	22,853	(70,856)	(48,822)	(62,867)	(25,969)
Net PositionBeginning	547,493	524,640	617,024	665,846	1,164,517	1,190,486
Net PositionEnding	\$ 555,482	\$ 547,493	\$ 546,168	\$ 617,024	\$ 1,101,650	\$ 1,164,517



Governmental Activities

Governmental activities increased the Town's net position by \$7,989. Key elements of this increase are as follows:

The largest funding sources for the Town's governmental activities, as a percent of total revenues, are sales tax allocation (53% and 59% for 2018 and 2017 respectively) and charges for services (24% and 25% for 2018 and 2017 respectively).

The largest expense category for the Town's governmental activities is public safety (49% and 47% for 2018 and 2017 respectively).

Business-type Activities

Business-type activities decreased the Town's net position by \$70,856.

Charges for services are the major revenue categories for the enterprise funds. The business-type revenues are comprised of \$416,980 for water and sewer system.

Financial Analysis of the Government's Funds

As noted earlier, the Town uses fund accounting to ensure and demonstrate compliance with finance-related legal requirements.

Governmental funds—The focus of the Town's governmental funds is to provide information on near-term inflows, outflows, and balances of spendable resources. Such information is useful in assessing the Town's financing requirements. In particular, unreserved fund balance may serve as a useful measure of the Town's net resources available for spending at the end of the fiscal year.

General Fund—The general fund is the chief operating fund of the Town. At the end of the current fiscal year, unreserved fund balance of the general fund was \$223,197 which comprised the total fund balance. As a measure of the general fund's liquidity, it may be useful to compare both the fund balance, reserved and unreserved, to total fund expenditures. Total fund balance represents 43% of total fund expenditures. The fund balance decreased by \$92,776 during the current fiscal year.

Special Revenue Fund—The special revenue fund is used to account for the programs and projects primarily funded by grants from the federal and state governments. At the end of the current fiscal year, the fund balance was \$52,952, which will be used for future expenditures.

Proprietary Funds—The Town's proprietary funds provide the same type of information found in the government-wide financial statements, but in more detail. The net position of the proprietary funds at the end of the current fiscal year totaled \$546,168

Budgetary Highlights

The Town's annual budget, which is prepared on an operating basis, includes estimated revenues and annual appropriations for the proprietary funds as well as the governmental funds.

The Town's 2017-2018 general fund operating budget increased by approximately \$91,546 during the current fiscal year. This increase was primarily related to an increase in capital outlay in the general government.

The Town has no tax millage for the 2018 fiscal year. The Town has never assessed any form of property tax on the citizens of the Town.

CAPITAL ASSET AND DEBT ADMINISTRATION

Capital Assets—In accordance with GASB 34, the Town has recorded depreciation expense associated with all of its capital assets, including infrastructure. The Town's investment in capital assets for its governmental and business-type activities as of September 30, 2018, amounted to \$2,510,906, net of accumulated depreciation of \$3,779,842. This investment in capital assets includes land, buildings, improvements other than buildings, machinery & equipment, infrastructure, and construction in progress.

Table A-3

Town of Mantachie's Capital Assets

	Governmental Activities				Business-Type Activities		Total 9/30/18			Total 9/30/17
Land	\$	179,607	\$	8,000	\$	187,607	\$	111,606		
Plant, Buildings & Improvements		484,887		5,249,797		5,734,684		5,690,205		
Machinery & Equipment		265,823		89,334		355,157		320,642		
Infrastructure		13,300		-		13,300		13,300		
Construction in Progress		-		-		-		-		
Accumulated Depreciation	_	(405,400)	7	3,374,442)	_	(3,779,842)	_	(3,652,079)		
Total	\$	538,217	\$	1,972,689	\$,	2,510,906	\$ _	2,483,674		

Long-term Debt—At year-end, the Town had \$1,479,036 in bonds and notes outstanding. More detailed information about the Town of Mantachie's long-term liabilities is presented in the notes to the financial statements.

Table A-4

Town of Mantachie's Outstanding Debt

	Governmental	Business-Type	Total	Total
	Activities	Activities	9/30/18	9/30/17
Promissory Notes	\$ _	\$ <u>1,479,036</u>	\$ <u>1,479,036</u>	\$ <u>1,545,036</u>
Total	\$	\$ <u>1,479,036</u>	\$ <u>1,479,036</u>	\$ <u>1,545,036</u>

ECONOMIC FACTORS AND NEXT YEAR'S BUDGETS AND RATES

The Town considered current year operational expenses and estimated increases based on economic factors when establishing the fiscal year 2019 budget. The total budgeted appropriations for the Town operations are \$376,000. This budget reflects a decrease of approximately \$120,051. Notable decreases included capital outlay in general government, public works and cultural and recreational.

DEC 0 3 2019
OFFICE OF THE STATE AUDITOR

CONTACTING THE TOWN OF MANTACHIE FINANCIAL MANAGEMENT

This financial report is designed to provide our citizens, taxpayers, customers, and investors and creditors with a general overview of the Town of Mantachie's finances and to demonstrate the Town's accountability for the money it receives. If you have questions about this report or need additional financial information, contact the Town of Mantachie's Finance Department, P.O. Box 70 Mantachie, MS 38855.

RECEIVED

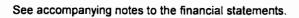
120 0 3 2019

TOWN OF MANTACHIE, MISSISSIPPI STATEMENT OF NET POSITION September 30, 2018

		Primary Government				
		Governmental Activities	E	Business-Type Activities		Total
ASSETS:						
Cash on Deposit	\$	241,464	\$	297,984	\$	539,448
Money Market, CD's		15,249		60,561		75,810
Accounts Receivable		31,145		36,096		67,241
Court Fines Receivable		64,501		-		64,501
Notes Receivable		8,124		•		8,124
Due from Other Funds		29,373		5,772		35,145
Utility Deposits				60		60
Capital Assets:						
Land		179,607		8,000		187,607
Plant, Buildings and Improvements		484,887		5,249,797		5,734,684
Machinery and Equipment		265,823		89,334		355,157
Infrastructure		13,300		-		13,300
Construction in Progress		•		-		-
Accumulated Depreciation		(405,400)	_	(3,374,442)	-	(3,779,842)
TOTAL ASSETS	:	928,073	=	2,373,162	=	3,301,235
DEFERRED OUTFLOWS OF RESOURCES:						
Deferred Outflows - Pensions		6,081	-	4,674	-	10,755
TOTAL DEFERRED OUTFLOWS OF RESOURCES	\$	6,081	\$	4,674	\$	10,755

TOWN OF MANTACHIE, MISSISSIPPI STATEMENT OF NET POSITION September 30, 2018

			Primary Governme	ent
		Governmental Activities	Business-Type Activities	Total
LIABILITIES:				
Accounts Payable and Accrued Expenses	\$	12,311	\$ 9,810	\$ 22,121
Due to Other Funds		35,145		35,145
Refundable Meter Deposits		•	88,278	88,278
Net Pension Liability		313,094	240,617	553,711
Long-Term Liabilities:				
Due Within One Year		-	66,470	66,470
Due in More Than One Year		*	1,412,566	1,412,566
TOTAL LIABILITIES		360,550	1,817,741	2,178,291
DEFERRED INFLOWS OF RESOURCES:				
Deferred Inflows - Pensions		18,122	13,927	32,049
TOTAL DEFERRED INFLOWS OF RESOURCES	:	18,122	13,927	32,049
NET POSITION:				
Net Investment in Capital Assets Restricted for:		538,217	493,653	1,031,870
Fire Rebate		35.084	-	35,084
Home Grant		17,868		17,868
Unrestricted (Deficit)		(35,687)	52,515	16,828
TOTAL NET POSITION	\$	555,482	\$546,168_	\$1,101,650





TOWN OF MANTACHIE, MISSISSIPPI STATEMENT OF ACTIVITIES For the fiscal year ended September 30, 2018

Net (Expense) Revenue and Changes in Net Position **PROGRAM REVENUES** PRIMARY GOVERNMENT Operating Capital Grants and Governmental **Business-Type** Charge for Grants and Services Contributions **Activities Activities** Total **FUNCTIONS/ PROGRAMS** Expenses Contributions Total PRIMARY GOVERNMENT Government Activities: (115,074) \$ (115.074)General Government \$ 115.074 \$ \$ (177,474)(177,474)204,738 19.334 7,930 27,264 Public Safety 68.315 68,315 3,581 3,581 Public Works 64,734 3,433 13,012 25,000 38,012 3,433 Culture and Recreation 34,579 (285,534)(285,534)TOTAL GOVERNMENTAL ACTIVITIES 419,125 100,661 7,930 25,000 133,591 Business-Type Activities: 416,980 (59,794)(59,794)476,774 416,980 Water & Sewer System (59,794)(59,794)TOTAL BUSINESS-TYPE ACTIVITIES 476,774 416.980 416,980 517,641 \$ 7.930 \$ 25,000 \$ 550,571 \$ (285,534) \$ (59,794) \$ (345, 328)895,899 \$ TOTAL PRIMARY GOVERNMENT **GENERAL REVENUES:** Taxes: \$ 219.095 \$ 219,095 Sales Taxes 3,554 3.554 Licenses and Permits 26.868 26,868 In Lieu Taxes Intergovernmental Revenues 10,604 10,604 2,370 1,192 1,178 Investment Earnings 19,970 Miscellaneous Revenues 19,970 12,240 (12,240)Transfers (to) from Other Funds TOTAL GENERAL REVENUES AND TRANSFERS 293,523 (11,062)282,461 7,989 (70,856)(62,867)CHANGE IN NET POSITION 547,493 617,024 1,164,517 **NET POSITION--BEGINNING**

NET POSITION--ENDING

555,482 \$

546,168 \$

1,101,650

TOWN OF MANTACHIE, MISSISSIPPI BALANCE SHEET GOVERNMENTAL FUNDS September 30, 2018

		General Fund	Other Governmental Fund	 Total Governmental Funds
ASSETS:	***************************************			
Cash on Deposit	\$	226,009	\$ 15,455	\$ 241,464
Money Market, CD's		15,249	•	15,249
Accounts Receivable		31,145	-	31,145
Notes Receivable		+	8,124	8,124
Due from Other Funds	_	-	29,373	29,373
TOTAL ASSETS	\$ _	272,403	\$ 52,952	\$ 325,355
LIABILITIES AND FUND BALANCES:				
LIABILITIES:				
Accounts Payable and Accrued Expenses	\$	12,311	\$ -	\$ 12,311
Due to Other Funds	-	35,145	*	35,145
TOTAL LIABILITIES		47,456	*	47,456
FUND BALANCES:				
Restricted:				
Home Grant Fund		-	17,868	17,868
Fire Rebate Fund		-	35,084	35,084
Assigned		1,750	•	1,750
Unassigned		223,197	***************************************	223,197
TOTAL FUND BALANCES	\$	224,947	\$ 52,952	\$ 277,899



TOWN OF MANTACHIE, MISSISSIPPI RECONCILIATION OF GOVERNMENTAL FUNDS BALANCE SHEET TO THE STATEMENT OF NET POSITION September 30, 2018

TOTAL FUND BALANCES - TOTAL GOVERNMENTAL FUNDS	\$	277,899
Amounts reported for Governmental Activities in the Statement of Net Position are different	erent becau	ise:
Capital assets used in governmental activities are not current financial resources and therefore are not reported in the Governmental Funds Balance Sheet.		538,217
Some liabilities, including net pension obligations, are not due and payable in the current period and, therefore are not reported in the funds:		
Net pension liability		(313,094)
Deferred outflows and inflows of resources, related to pensions are applicable to future periods and, therefore are not reported in the funds:		
Deferred outflows of resources related to pensions Deferred inflows of resources related to pensions		6,081 (18,122)
Accrual of court fine revenues to qualify as financial resources.		64,501
NET POSITION OF GOVERNMENTAL ACTIVITIES	\$	555,482

TOWN OF MANTACHIE, MISSISSIPPI STATEMENT OF REVENUES, EXPENDITURES AND CHANGES IN FUND BALANCES -GOVERNMENTAL FUNDS

For the fiscal year ended September 30, 2018

		General Fund	Other Governmental Funds	Total Governmental Funds
REVENUES:				
Sales and Use Taxes	\$	219,095	\$ -	\$ 219,095
Privilege Taxes		2,670	-	2,670
Licenses and Permits		884	-	884
In Lieu of Taxes		26,868	-	26,868
Intergovernmental Revenues		4,074	6,530	10,604
Garbage Services		68,315	-	68,315
City Park Fees and Concessions		13,012	-	13,012
Fines and Forfeits		14,266	•	14,266
Interest Revenues		1,039	153	1,192
Grant Income		32,930	-	32,930
Miscellaneous Revenues	•••	17,534	2,436	19,970
TOTAL REVENUES	_	400,687	9,119	409,806
EXPENDITURES:				
Current:				
General Government		180,346		180,346
Public Safety		179,050	16,857	195,907
Public Works		73,280	-	73,280
Culture and Recreation	****	82,662	*	82,662
TOTAL EXPENDITURES	_	515,338	16,857	532,195
EXCESS OF REVENUES				
OVER (UNDER) EXPENDITURES	*****	(114,651)	(7,738)	(122,389)
OTHER FINANCING SOURCES (USES)				
Transfers (to) from Other Funds		21,875	(9,635)	12,240
TOTAL OTHER FINANCING	-			ACCOUNTY OF THE PROPERTY OF TH
SOURCES (USES)	_	21,875	(9,635)	12,240
NET CHANGE IN FUND BALANCES		(92,776)	(17,373)	(110,149)
FUND BALANCES - Beginning		317,723	70,325	388,048

RECEIVED

DEC 0 3 2019

CHAILE WINDING

See accompanying notes to the financial statements.

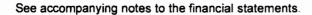
TOWN OF MANTACHIE, MISSISSIPPI RECONCILIATION OF GOVERNMENTAL FUNDS STATEMENT OF REVENUES, EXPENDITURES AND CHANGES IN FUND BALANCES TO THE STATEMENT OF ACTIVITIES For the fiscal year ended September 30, 2018

NET CHANGE IN FUND BALANCES - TOTAL GOVERNMENTAL FUNDS	\$	(110,149)
Amounts reported for Governmental Activities in the Statement of Activities are different because:		
Governmental Funds report capital outlay as expenditures. However, in the Government Wide Statement of Activities and Changes in Net Position, the cost of those assets is allocated over their estimated useful lives as depreciation expense. This is the amount of capital assets recorded in the current period.		154,995
Depreciation expense on capital assets is reported in the Government-Wide Statement of Activities and Changes in Net Position, but they do not require the use of current financial resources. Therefore, depreciation expense is not reported as expenditures in Governmental Funds.		(18,688)
Changes to net pension liability, deferred inflows and deferred outlflows are reported in pension expense in the statement of activities but do not provide or require the use of current financial resources; therefore, pension expense related to these changes are not reported as expenditures in the governmental funds.		(23,237)
Revenues in the statement of activities that do not provide current financial resources and are not reported as revenues in the funds.	***************************************	5,068
CHANGE IN NET POSITION OF GOVERNMENTAL ACTIVITIES	\$ 	7,989

TOWN OF MANTACHIE, MISSISSIPPI GENERAL FUND STATEMENT OF REVENUES, EXPENDITURES AND CHANGES IN FUND BALANCES-BUDGET AND ACTUAL BUDGETARY BASIS

For the fiscal year ended September 30, 2018

		В	udge	t			Variance with Final Budget
	***	Original		Final	-	Actual	(Unfavorable)
REVENUES:							
Sales and Use Taxes	\$	240,000	\$	225,000	\$	218,841 \$	(6,159
Licenses and Permits		1,050		1,400		3,554	2,154
In Lieu of Taxes		30,650		27,405		27,567	162
Intergovernmental Revenues		4,070		4,070		4,074	4
Charges for Services		84,250		85,500		81,314	(4,186
Fines and Forfeits		10,000		8,500		14,266	5,766
Interest Revenues		650		800		1,039	239
Grant Income		25,000		32,100		32,930	830
Miscellaneous Revenues	_	1,850		11,600	_	17,534	5,934
TOTAL REVENUES		397,520		396,375		401,119	4,744
EXPENDITURES:							
Current:							
General Government		109,305		188,201		180,346	7,855
Public Safety		166,200		182,600		179,050	3,550
Public Works		75,000		77,500		73,280	4,220
Culture and Recreation		54,000	_	47,750		82,662	(34,912
TOTAL EXPENDITURES		404,505		496,051		515,338	(19,287
EXCESS OF REVENUES							
OVER (UNDER) EXPENDITURES		(6,985)		(99,676)		(114,219)	(14,543
EAT ENDITORES	-	(0,500)	-	(55,515)	-	(114,210)	(14,040
OTHER FINANCING SOURCES (USES):							
Proceeds from Debt Issuances		-		-		-	
Transfers (to) from Other Funds	_	12,240		12,240		21,875	9,635
TOTAL OTHER FINANCING							
SOURCES (USES)	_	12,240		12,240	_	21,875	9,635
EXCESS (DEFICIENCY) OF							
REVENUES AND OTHER SOURCES OVER FINANCING							
AND OTHER USES	\$	5,255	\$	(87,436)	\$	(92,344) \$	(4,908






TOWN OF MANTACHIE, MISSISSIPPI COMPARATIVE STATEMENT OF NET POSITION-PROPRIETARY FUND September 30, 2018 and 2017

		Water and Sewer System		
		September 30, 2018		September 30, 2017
ASSETS:		***************************************		***************************************
Current Assets				
Cash and Cash Equivalents	\$	297,984	\$	290,651
Investments		60,561		60,410
Accounts Receivable		36,096		37,044
Due from Other Funds		5,772		4,721
Total Current Assets		400,413		392,826
Noncurrent Assets				
Water and Sewer Plant and System		5,339,131		5,339,131
Land		8,000		8,000
Construction in Progress		•		•
Less: Accumulated Depreciation		(3,374,442)		(3,265,367)
Net Noncurrent Assets		1,972,689		2,081,764
Other Assets				
Utility Deposits		60_		60_
Total Other Assets		60		60
TOTAL ASSETS		2,373,162		2,474,650
DEFERRED OUTFLOWS OF RESOURCES:				
Deferred Outflows - Pensions		4,674		11,068
TOTAL DEFERRED OUTFLOWS OF RESOURCES	\$	4,674	\$	11,068
LIABILITIES:				
Current Liabilities				
Accounts Payable	\$	4,640	\$	4,748
Accrued Interest		2,640		2,640
Accrued Liabilities		2,530		2,769
Current Portion of Long-term Debt		66,470		63,941
Total Current Liabilities	,	76,280		74,098
Noncurrent Liabilities				
Long-term Debt: Less Current Portion		1,412,566		1,481,095
Net Pension Liability		240,617		220,021
Refundable Meter Deposits		88,278		82,814
Total Noncurrent Liabilities		1,741,461		1,783,930
TOTAL LIABILITIES	,	1,817,741		1,858,028
DEFERRED INFLOWS OF RESOURCES:				
Deferred Inflows - Pensions		13,927		10,666
TOTAL DEFERRED INFLOWS OF RESOURCES	:	13,927		10,666
NET POSITION:				
Net Investment in Capital Assets		493,653		536,728
Unrestricted		52,515		80,296
TOTAL NET POSITION	\$	546,168	\$	617,024

See accompanying notes to the financial statements.



TOWN OF MANTACHIE, MISSISSIPPI COMPARATIVE STATEMENT OF REVENUES, EXPENSES AND CHANGES IN FUND NET POSITION-PROPRIETARY FUND For the fiscal years ended September 30,

		Totals		
		2018		2017
OPERATING REVENUES:				
Charges for Services	\$	416,980	\$	423,525
Total Operating Revenues	•	416,980	_	423,525
Less: Water Purchased		52,889		53,192
Net Income Before Operating Expenses		364,091	***************************************	370,333
OPERATING EXPENSES:				
Personal Services		167,101		150,112
Contractual Services		23,960		21,740
Supplies		19,020		16,186
Other Services and Charges		46,102		41,861
Depreciation		109,075		109,644
Total Operating Expenses		365,258		339,543
Operating Income (Loss)		(1,167)	********	30,790
NON-OPERATING REVENUES (EXPENSES):				
Interest Income		1,178		863
Interest Expense		(58,627)		(68,235)
Transfers In (Out)		(12,240)		(12,240)
Total Non Operating Revenues (Expenses)		(69,689)		(79,612)
Change in Net Position		(70,856)	******	(48,822)
Total Net Position - Beginning		617,024	_	665,846
Total Net Position - Ending	\$	546,168	\$	617,024

TOWN OF MANTACHIE, MISSISSIPPI COMPARATIVE STATEMENT OF CASH FLOWS-PROPRIETARY FUND For the fiscal years ended September 30,

	Т	otals
	2018	2017
CASH FLOWS FROM OPERATING ACTIVITIES:		
Cash Received from Customers	•	•
Cash Payments for Personal Services	(137,089)	(127,033)
Cash Payments for Contractual Services	(23,960)	(21,740)
Cash Payments for Supplies	(19,020)	(16,186)
Cash Payments for Other Services	(100,150)	(93,973)
Net Cash Provided by Operating Activities	143,173	165,652
CASH FLOWS FROM CAPITAL AND RELATED FINANCING ACTIVITIES:		
Principal Paid on Notes	(66,000)	(56,392)
Interest Paid on Bonds and Notes Payable	(58,627)	(68,235)
Proceeds from Issuance of Notes Payable	•	•
Fixed Asset Additions		_
Net Cash Used In Capital and Related Financing Activities	(124,627)	(124,627)
CASH FLOWS FROM NONCAPITAL FINANCING ACTIVITIES:		
Transfers In (Out)	(12,240)	(12,240)
Net Cash Used In Noncapital Financing Activities	(12,240)	(12,240)
CASH FLOWS FROM INVESTING ACTIVITIES :		
Interest on Investments	1,178	863
Net Increase (Decrease) In Cash	7,484	29,648
Cash at Beginning of Year	351,061	321,413
Cash at End of Year	358,545	\$351,061
RECONCILIATION OF OPERATING INCOME TO NET CASH PROVIDED BY OPERATING ACTIVITIES		
Operating Income (Loss) \$	(1,167)	\$ 30,790
Adjustments to Reconcile Operating Income to Net Cash	(.,,	• • • • • • • • • • • • • • • • • • • •
Provided by Operating Activities:		
Depreciation	109,075	109,644
Net Pension Expense	30,251	22,691
Change in Operating Assets and Liabilities:	00,20	,00.
(Increase) Decrease in Accounts Receivable	948	(2,419)
(Increase) Decrease in Due from Other Funds	(1,051)	1,051
Increase (Decrease) in Accounts Payable - Operating	(108)	29
Increase (Decrease) in Accrued Liabilities	(239)	388
Increase (Decrease) in Refundable Meter Deposits	5,464	3,478
Net Cash Provided by Operating Activities \$	143,173	\$165,652

See accompanying notes to the financial statements.

RECEIVED

DEC 0 3 2019

OFFICE OF THE STATE AUDITOR

NOTE 1 - SUMMARY OF SIGNIFICANT ACCOUNTING POLICIES

The Town of Mantachie, Mississippi operates under the Home-Rule authority granted by the 1985 Mississippi Legislature. A mayor-board of aldermen form of government is used and the Town provides the following services: public safety (police and fire), street maintenance, sanitation, water and sewer services and general administrative services.

Government-Wide and Fund Financial Statements

The Town's basic financial statements consist of government-wide statements, including a statement of net position and a statement of activities, and fund financial statements which provide a more detailed level of financial information.

Government-Wide Financial Statements

The statement of net position and the statement of activities display information on all nonfiduciary activities of the primary government and its component units. The statements distinguish between those activities of the Town that are governmental, which are normally supported by taxes and intergovernmental revenues, and those that are considered business-type activities, which rely to a significant extent on fees and charges for support. The primary government is reported separately from certain legally separate component units for which the primary government is financially accountable.

The statement of net position presents the financial condition of the governmental and business-type activities for the Town at year-end. The statement of activities presents a comparison between direct expenses and program revenues for each program or function of the Town's governmental activities and for the business-type activities of the Town. Direct expenses are those that are specifically associated with a service, program or department and therefore clearly identifiable to a particular function. Program revenues include charges paid by the recipient for the goods and services offered by the program, grants and contributions that are restricted to meeting the operational or capital requirements of a particular program and interest earned on grants that is required to be used to support a particular program. Revenues that are not classified as program revenues are presented as general revenues of the Town, with certain limited exceptions. The comparison of direct expenses with program revenues identifies the extent to which each business segment or governmental function is self-financing or draws from the general revenues of the Town.

Fund Financial Statements

During the year, the Town segregates transactions related to certain Town functions or activities in separate funds in order to aid financial management and to demonstrate legal compliance. Fund financial statements are designed to present financial information of the Town at this more detailed level. Separate financial statements are provided for governmental funds, proprietary funds, and fiduciary funds, even though the latter are excluded from the governmental-wide financial statements. The focus of governmental and enterprise fund financial statements are on major funds. Each major fund is presented in a separate column. Non major funds, where applicable, are aggregated and presented in a single column. Fiduciary funds are reported by type.



NOTE 1 - SUMMARY OF SIGNIFICANT ACCOUNTING POLICIES - continued

Measurement Focus, Basis of Accounting and Financial Statement Presentation

The government-wide financial statements are reported using the economic resources measurement focus and the accrual basis of accounting, as are proprietary fund financial statements. Revenues are recorded when earned and expenses are recorded when a liability is incurred, regardless of the timing of the related cash flows. Grants and similar items are recognized as revenue as soon as all eligibility requirements imposed by the provider have been met.

Government fund financial statements are reported using the current financial resources measurement focus and the modified accrual basis of accounting. Revenues are recognized as soon as they are both measurable and available. Revenues are considered to be available when they are collectible in the current period or soon enough thereafter to pay liabilities of the current period. For this purposes, the government considers revenues to be available if they are collected within 60 days of the end of the current fiscal period. Expenditures generally are recorded when a liability is incurred, as under accrual accounting. However, debt services expenditures, as well as expenditures related to compensated absences and claims and judgments, are recorded only when payment is due.

Significant revenues considered to be susceptible to accrual include sales tax and various categorical grants.

The Town reports the following governmental funds:

General Fund – The General Fund is used to account for all financial resources of the primary government except those required to be accounted for in another fund. The majority of current operations are financed by this fund. Transfers to other funds and agencies are made from this fund. Monies from other funds may be received unless prohibited by the purpose and object of such funds. This is a major fund.

Special Revenue Fund – The Special Revenue Fund is used to account for the proceeds of specific federal and state grants that are legally restricted to expenditures for specified purposes. This is a non major governmental fund used to report Home Grant Repayment Funds and Fire Rebate Funds.

The Town reports the following major proprietary funds:

The Water and Sewer Fund – This fund is used to account for the Town's water and sewer treatment and distribution system. This fund is responsible for water delivery to the residents of the Town of Mantachie.

The Town has elected to apply all Governmental Accounting Standards Board (GASB) pronouncements, applicable Financial Accounting Standards Board (FASB) pronouncements, and Accounting Principles Board (APB) opinions issued on or before November 30, 1989, unless those pronouncements conflict with or contradict GASB pronouncements.

As a general rule the effect of interfund activity has been eliminated from the government-wide financial statements.

NOTE 1 - SUMMARY OF SIGNIFICANT ACCOUNTING POLICIES - continued

Amounts reported as program revenues include: 1) charges to customers for goods, services, or privileges provided, 2) operating grants and contributions, and 3) capital grants and contributions. General revenues are those which cannot be associated directly with program activities.

Proprietary funds distinguish operating revenues and expenses from nonoperating items. Operating revenues and expenses generally result from providing services and producing and delivering goods in connection with a proprietary fund's principal ongoing operations. The principal operating revenues for the proprietary funds are as follows: sale of water, charges for sewer treatment and sale of gas. Operating expenses for the enterprise funds include the cost of sales and services, administrative expenses, and depreciation of capital assets. All revenues and expenses not meeting this definition are reported as nonoperating revenues and expenses.

When both restricted and unrestricted resources are available for use, it is the government's policy to use restricted resources first, and then unrestricted resources as they are needed.


Financial Reporting Entity

The Town's combined financial statements include the accounts of all Town operations. The criteria for including organizations as component units within the Town's reporting entity, as set forth in Section 2100 of GASB's Codification of Governmental Accounting and Financial Reporting Standards, include whether:

- the organization is legally separate (can sue and be sued in their own name)
- the Town holds the corporate powers of the organization
- the Town appoints a voting majority of the organization's board
- · the Town is able to impose its will on the organization
- the organization has the potential to impose a financial benefit/burden on the Town
- · there is a fiscal dependency by the organization on the Town

Included within the reporting entity:

Town of Mantachie water and sewer system. The rates for user charges and bond issuance authorizations also are approved by the government's governing body and the legal liability for the general obligation portion of the water and sewer debt remains with the government.



NOTE 1 - SUMMARY OF SIGNIFICANT ACCOUNTING POLICIES - continued


Budgets and Budgetary Accounting

The mayor and board of aldermen generally follow the following proposed budget calendar of the State Department of Audit in establishing the budgetary data reflected in the financial statements:

- (1) The mayor and board of aldermen formulate the budget policy at the May board meeting.
- (2) Department budget requests are prepared by the appropriate people and submitted by the July board meeting.
- (3) A proposed budget is presented at the August meeting and a notice of public budget hearings and availability of the budget for inspection is published.
- (4) Between August 15th-30th a public hearing is held and the budget is adopted.
- (5) Between September 1st-15th the budget must be adopted.
- (6) Between September 1st-30th, in accordance with the Town's population, the budget must be posted in three public places.
- (7) And, between September 15th-30th the budget as adopted should be written up, filed with the municipal clerk and public notice given of the availability of the budget for inspection.

Further, budgets are used as management control devices in the General, Special Revenue and Proprietary Funds. These budgets are adopted on a basis consistent with generally accepted accounting principles (GAAP), except the governmental fund types budget revenues on the cash basis in accordance with Mississippi law and the Proprietary Fund recognizes all expenditures for debt as expense and no depreciation expense is recognized.

Unused appropriations for all of the above annually budgeted funds lapse at the end of the year. The budget amounts shown in the financial statements are the final authorized amounts after appropriate revisions during the year.



NOTE 1 - SUMMARY OF SIGNIFICANT ACCOUNTING POLICIES - continued

Expenditures may not legally exceed budgeted appropriations at the activity level except for capital outlays, election expenses and emergency expenditures.

Cash and Investments

The Town deposits funds in the financial institutions selected by the Board of Alderman in accordance with state statutes.

The collateral for public entities' deposits in financial institutions is now held in the name of the State Treasurer under a program established by the Mississippi State Legislature and is governed by Section 27-105-5 Miss. Code Ann. (1972). Under this program, the entity's are protected through a collateral pool administered by the State Treasurer. Financial institutions holding deposits of public funds must pledge securities as collateral against those deposits. In the event of failure of a financial institution, securities pledged by that institution would be liquidated by the State Treasurer to replace the public deposits not covered by the Federal Depository Insurance Corporation.

Investments - State statutes authorize the Town's investments. The Town is authorized, by statute, to invest excess funds in any bonds or other direct obligations of the United States of America or the State of Mississippi, or of any county, municipality or school district of this state, when such county, municipal or school district bonds have been properly approved; or in interest-bearing time certificates of deposit with any financial institution approved for the deposit of funds. For reporting purposes, certificates of deposit are classified as investments.

Fund Balance Classification

The Town has implemented GASB Statement No. 54, "Fund Balance Reporting and Governmental Fund Type Definitions. In accordance with GASB Statement No. 54, the governmental fund financial statements present fund balances based on classifications that comprise a hierarchy that is based primarily on the extent to which the Town is bound to honor constraints on the specific purposes for which amounts in the respective governmental funds can be spent. The classifications used in the governmental fund financial statements are as follows:

- Nonspendable: This classification includes amounts that cannot be spent because they are either (a) not in spendable form or (b) are legally or contractually required to be maintained intact.
- Restricted: This classification includes amounts for which constraints have been placed on the use of the resources either (a) externally imposed by creditors (such as through a debt covenant), grantors, contributors, or laws or regulations of other governments, or (b) imposed by law through constitutional provisions or enabling legislation.

NOTE 1 - SUMMARY OF SIGNIFICANT ACCOUNTING POLICIES - continued

- Committed: This classification includes amounts that can be used only for specific purposes pursuant to constraints imposed by formal action of the Town's Board of Aldermen. These amounts cannot be used for any other purpose unless the Board of Aldermen removes or changes the specified use by taking the same type of action (ordinance or resolution) that was employed when the funds were initially committed. This classification also includes contractual obligations to the extent that existing resources have been specifically committed for use in satisfying those contractual
- Assigned: This classification includes amounts that are constrained by the Town's intent to be
 used for a specific purpose but are neither restricted nor committed. This intent can be
 expressed by the Board of Aldermen or through the Board of Aldermen delegating this
 responsibility to the Town's management through the budgetary process. This classification also
 includes the remaining positive fund balance for all governmental funds except for the General
 Fund.
- Unassigned: This classification includes the residual fund balance for the General Fund and all other amounts not included in other spendable classifications.

Estimates

The preparation of the financial statements in conformity with generally accepted accounting principles requires management to make estimates and assumptions that affect the amounts reported in the financial statements and accompanying notes. Actual results may differ from those estimates.

Pensions

For purposes of measuring the net pension liability, deferred outflows of resources and deferred inflows of resources related to pensions, and pension expense, information about the fiduciary net position of the Town of Mantachie's participation in the Public Employees' Retirement System of Mississippi (PERS), and additions to/deductions from the Town of Mantachie's fiduciary net position have been determined on the same basis as they are reported by the Public Employees' Retirement System of Mississippi (PERS). For this purpose, benefits (including refunds of employee contributions) are recognized when due and payable in accordance with the benefit terms of the Public Employees' Retirement System of Mississippi (PERS). Investments are reported at fair value.

Comparative Data

Comparative data for the prior year have been presented in the accompanying financial statements in order to provide an understanding of changes in the Town's financial position and operations. However, complete comparative data (i.e., presentation of prior year totals by funds type in each of the statements) have not been presented since their inclusion would make the statements unduly complex and difficult to read.



NOTE 1 - SUMMARY OF SIGNIFICANT ACCOUNTING POLICIES - continued

Encumbrances

State law does not require that funds be available when goods or services are ordered, only when paid for. Due to this circumstance, the Town does not employ an encumbrance system.

Statement of Cash Flows

For purposes of the Statement of Cash Flows, the proprietary fund types consider all highly liquid debt instruments with a maturity of three months or less when purchased to be cash equivalents.

Business Information

The Town of Mantachie, Mississippi provides water and sewer services for customers inside the Town limits of Mantachie as well as a limited number of customers outside the Town limits. Credit is extended to all water and sewer customers.

NOTE 2 - FIXED ASSETS

The following is a summary of capital asset activity as of September 30, 2018:

Primary Government:

Thinary Government.	Balance 10-01-17	Additions	Disposals	Balance 09-30-18
Capital Assets, not being depreciated: Land Construction in Progress Total Capital Assets, not being Depreciated:	\$ 103,606	\$ 76,001	\$ 0	\$ 179,607
	0	0	0	0
	103,606	76,001	0	179,607
Capital Assets being depreciated: Plant, Buildings, & Improvements Infrastructure Machinery and Equipment Total Capital Assets being depreciated	440,408	44,479	0	484,887
	13,300	0	0	13,300
	231,308	34,515	0	265,823
	685,016	78,994	0	764,010
Less Accumulated Depreciation for: Plant, Buildings, & Improvements Machinery and Equipment Infrastructure Total Accumulated Depreciation	(182,168)	(11,666)	0	(193,834)
	(195,234)	(7,022)	0	(202,256)
	(9,310)	0	0	(9,310)
	(386,712)	(18,688)	0	(405,400)
Total Capital Assets, depreciated, net Governmental Activities	298,304	60,306	0	358,610
Capital Assets, net	\$ <u>401,910</u>	\$ <u>136,307</u>	\$ <u>0</u>	\$ <u>538,217</u>

The City adopted a capitalization threshold of \$1,000 for general fixed assets and a threshold of \$5,000 for infrastructure assets effective for the current fiscal year.

NOTE 2 - FIXED ASSETS - continued

A summary of business-type capital asset activity at September 30, 2018 follows:

Conital Assata, not being depreciated:	Balance 10-01-17	Additions	Adjustments / <u>Disposals</u>	Balance 09-30-18
Capital Assets, not being depreciated: Land Construction in Progress	\$ 8,000 0	\$ 0 0	\$ 0 0	\$ 8,000 0
Total Capital Assets, not being Depreciated:	8,000	0	0	8,000
Capital Assets being depreciated:	E 240 707	0	0	5 240 707
Plant, Buildings, & Improvements Machinery and Equipment	5,249,797 <u>89,334</u>	0	0	5,249,797 <u>89,334</u>
Total Capital Assets being depreciated	5,339,131	0	0	5,339,131
Less Accumulated Depreciation for:	(2.190 EGG)	(108,421)	. 0	(3,288,987)
Plant, Buildings, & Improvements Machinery and Equipment	(3,180,566) (84,801)	,	0	(85,455)
Total Accumulated Depreciation	(3,265,367)	(109,075)	0	(3,374,442)
Total Capital Assets, depreciated, net Business-type Activities	2,073,764	(109,075)	0	1,964,689
Capital Assets, net	\$ <u>2,081,764</u>	\$ <u>(109,075)</u>	\$0	\$ <u>1,972,689</u>


Depreciation of all exhaustible fixed assets used by proprietary funds is charged as an expense against operations. Accumulated depreciation is reported on proprietary fund balance sheets. Depreciation has been provided over the estimated useful lives using the straight-line method. Depreciation has been calculated on the fixed assets using the following useful lives:

Plant, building, and Improvements	5 - 40 Years
Machinery and Equipment	5 – 15 Years
Furniture and Fixtures	5 – 20 Years
Vehicles	5 - 10 Years

Depreciation expense was charged to functions/programs of the primary government as follows:

Governmental Activities:	
General Government	\$ 6,867
Public Safety	3,244
Public Works	1,165
Culture & Recreation	 7,412
Total Depreciation Expense – Governmental Activities	\$ 18,688
*Depreciation expense for Water and Sewer	\$ 109,075

RECEIVED



NOTE 3 - RECEIVABLES

Receivables at September 30, 2018, consisted primarily of other taxes, accounts (billings for user charged services including unbilled utility services), intergovernmental receivables arising from entitlements and shared revenues and accrued interest on investments.

All accounts receivable are shown net of an allowance for uncollectible accounts of \$96,752 for Governmental activities and \$652 for Business-Type activities. The allowance is based on management estimates and the average age of receivables.

NOTE 4 - NOTES PAYABLE/LONG-TERM DEBT

The following is a summary of debt transactions of the Town for the year ended September 30, 2018:

Notes Payable-Long Term Debt at 10/01/17	\$ 1,545,036
Notes Payable-Issued during the year	0
Notes Payable-Retired during the year	(66,000)
Notes Payable-Long Term Debt at 09/30/18	\$ <u>1,479,036</u>
Payable-Long Term Debt at September 30, 2018 is comprised of	f the following:

Notes Payable-Long Term Debt at September 30, 2018 is comprised of the following

Formania I laura Administration water due in monthly we wante

of \$658 through August 2021; interest rate 5.875%.	\$ 13,583
Farmers Home Administration note due in annual payments of \$25,000 through August 2038; interest rate 5%.	317,070
Farmers & Merchants Bank note due in monthly payments of \$1,100 through March 2027; interest rate 4.25%.	105,914
Combined Water and Sewer Revenue Bond Payable due in annual payments of \$57,603 through February 2041; interest rate 4.25%.	766,567
Mississippi Department of Environmental Quality State Revolving Loan due in monthly payments of \$1,744 through September 2033;	
interest rate 1.75%.	275,902
	\$ 1,479,036

NOTE 4 - NOTES PAYABLE/LONG-TERM DEBT - continued

The annual requirements to amortize all debt outstanding as of September 30, 2018 including interest payments of \$633,382 are as follows:

Year Ending	Propriet	Proprietary Fund		
September 30,	Principal		Interest	
2019	\$ 66,470	\$	58,158	
2020	68,428		55,516	
2021	64,084		52,645	
2022	66,495		50,234	
2023	69,007		47,723	
2024-2028	384,729		196,593	
2029-2033	393,485		124,161	
2034-2038	346,176		47,177	
2039-2043	20,162	_	1,175	
	\$ 1 479 036	\$	633 382	

NOTE 5 - DEFINED BENEFIT PENSION PLAN

<u>Plan Description</u> - Employees of the Town of Mantachie are provided a defined benefit pension plan through the Public Employees' Retirement System of Mississippi (PERS), a cost-sharing agent multiple-employer pension plan. The Public Employees' Retirement System of Mississippi (PERS) was created with the purpose to provide pension benefits for all state and public education employees, sworn officers of the Mississippi Highway Safety Patrol, other public employees whose employers have elected to participate in the System, and elected members of the State Legislature and the President of the Senate. PERS issues a publicly available financial report that includes financial statements and required supplementary information. That report may be obtained by writing to Public Employees' Retirement System of Mississippi, PERS Building, 429 Mississippi Street, Jackson, MS 39201 or by calling (601) 359-3589 or 1-800-444-PERS.

Benefits Provided - For the cost-sharing plan participating members who are vested and retire at or after age 60 or those retire regardless of age with at least 30 years of creditable service (25 years of creditable service for employees who became members of PERS before July 1, 2011) are entitled, upon application, to an annual retirement allowance payable monthly for life in an amount equal to 2.00% of their average compensation for each year of creditable service up to and including 30 years (25 years for those who became members of PERS before July 1, 2011), plus 2.50% for each additional year of creditable service with an actuarial reduction in the benefit for each year of creditable service below 30 years or the number of years in age the member is below 65, whichever is less. Average compensation is the average of the employee's earnings during the four highest compensated years of creditable service.

A member may elect a reduced retirement allowance payable for life with the provision that, after death, a beneficiary receives benefits for life or for a specified number of years. Benefits vest upon completion of eight years of membership service (four years of membership service for those who became members of PERS before July 1, 2007). PERS also provides certain death and disability benefits. In the event of death prior to retirement of any member whose spouse and/or children are not entitled to a retirement allowance, the deceased member's accumulated contributions and interest are paid to the designated beneficiary.

OFFICE OF THE

NOTE 5 - DEFINED BENEFIT PENSION PLAN - continued

Retirees and beneficiaries who have been receiving benefit payments for at least one full fiscal year are eligible to receive an annual Cost-of-Living Adjustment (COLA). Designed to help offset the effects of inflation, the COLA is equal to 3% of the annual retirement allowance for each full fiscal year of retirement up to the year in which the retired member reaches age 60 (55 for those who became members of PERS before July 1, 2011), with 3% compounded for each fiscal year thereafter.

Employee membership data related to the Plan, as of June 30, 2018 was as follows:

Retirees and Survivors	104,973
Terminated Vested Employees	16,578
Inactive Nonvested Members	52,763
Active Members	150,687
Total	325,001

Contributions - The contribution requirements of PERS members and employers are established and may be amended only by the State of Mississippi Legislature. PERS members are required to contribute 9.00% of their annual covered salary and the Town of Mantachie is required to contribute at an actuarially determined rate. The current rate is 15.75% of annual covered payroll. The contributions are deducted from the employees' wages or salary and remitted by the Town to PERS on a monthly basis. By law, employer contributions are required to be paid. The employer's actuarially determined contribution and member contributions are expected to finance the costs of benefits earned by members during the year, the cost of administration, as well as an amortized portion of any unfunded liability.

For the year ended September 30, 2018 the Town of Mantachie's total payroll for all employees was \$245,380. Total covered payroll was \$210,445. Covered payroll refers to all compensation paid by the Town to active employees covered by the Plan.

Pension Liabilities, Pension Expense, Deferred Outflows of Resources, and Deferred Inflows of Resources Related to Pensions - At September 30, 2018, the Town of Mantachie reported a liability of \$553,711 for its proportionate share of the net pension liability. The net pension liability was measured as of June 30, 2018, and the total pension liability used to calculate the net pension liability was determined by an actuarial valuation as of that date. The Town of Mantachie's proportion of the net pension liability was based on a projection of the Town of Mantachie's long-term share of contributions to the pension plan relative to the projected contributions of all participating entities, actuarially determined. At June 30, 2018, the Town of Mantachie's proportion was 0.003329%.

NOTE 5 - DEFINED BENEFIT PENSION PLAN - continued

For the year ended September 30, 2018, the Town of Mantachie recognized pension expense of \$86,633. At September 30, 2018, the Town of Mantachie reported deferred outflows of resources and deferred inflows of resources related to pensions from the following sources:

		Deferred Outflows of Resources		Deferred Inflows of Resources
Difference Between Expected and	œ	2 427	e	2 224
Actual Results - Pensions	\$	2,427	\$	2,334
Town Pension Contributions Subsequent to the Measurement Date		8,001		0
Changes of Assumptions		327		306
Net Difference Between Projected and				
Actual Investment Earnings on Investments		0		11,007
Changes in Proportion and Differences Between				
ER Contributions and Proportionate Share				
Of ER Contributions		0		18,402
Total	\$	10,755	\$	32,049

The \$8,001 of deferred outflows of resources resulting from the Town's contributions subsequent to the measurement date will be recognized as a reduction of the net pension liability in the year ending September 30, 2018.

Other amounts reported as deferred outflows of resources and deferred inflows of resources will be recognized in pension expense as follows:

Fiscal Year Ending September 30,	Amount
2019	\$ 60
2020	(8,138)
2021	(18,726)
2022	(2,491)
Total	\$ (29, 295)

<u>Actuarial Assumptions</u> - The total pension liability was determined by an actuarial valuation as of June 30, 2018, using the following actuarial assumptions, applied to all periods included in the measurement:

Inflation	3.00%
Salary increases	3.25-18.50%, average, including inflation
Investment rate of return	7.75%, net of pension plan investment
	expense, including inflation

Mortality rates were based on the RP-2014 Healthy Annuitant Blue Collar Table projected with Scale BB to 2022, with males rates set forward one year.

RECEIVED

OFFICE OF THE

NOTE 5 - DEFINED BENEFIT PENSION PLAN - continued

The actuarial assumptions used in the June 30, 2018 valuation were based on the results of an actuarial experience study for the period July 1, 2012 to June 30, 2016. The experience report is dated April 18, 2017.

The long-term expected rate of return on pension plan investments was determined using a lognormal distribution analysis in which best-estimate ranges of expected future real rates of return (expected nominal returns, net of pension plan investment expense and the assumed rate of inflation) are developed for each major asset class. These ranges are combined to produce the long-term expected rate of return by weighting the expected future real rates of return by the target asset allocation percentage and by adding expected inflation.

The target asset allocation and best estimates of arithmetic real rates of return for each major asset class as of June 30, 2018, are summarized in the following table:

		Long-Term
		Expected
	Target	Real Rate
Asset Class	Allocation	of Return
U.S. Broad	27.00%	4.60%
International Equity	18.00%	4.50%
Emerging Markets Equity	4.00%	4.75%
Global	12.00%	4.75%
Fixed Income	18.00%	0.75%
Real Estate	10.00%	3.50%
Private Equity	8.00%	5.10%
Emerging Debt	2.00%	2.25%
Cash	1.00%	0.00%
Total	100.00%	

<u>Discount Rate</u> - The discount rate used to measure the total pension liability was 7.75%. The projection of cash flows used to determine the discount rate assumed that plan member contributions will be made at the current contribution rate (9.00%) and that employer contributions will be made at the current employer contribution rate (15.75%). Based on those assumptions, the pension plan's fiduciary net position was projected to be available to make all projected future benefit payments of current plan members. Therefore, the long-term expected rate of return on pension plan investments was applied to all periods of projected benefit payments to determine the total pension liability.

NOTE 5 - DEFINED BENEFIT PENSION PLAN - continued

Sensitivity of the Town of Mantachie's Proportionate Share of the Net Pension Liability to Changes in the Discount Rate - The following presents the Town of Mantachie's proportionate share of the net pension liability using the discount rate of 7.75%, as well as what the Town of Mantachie's proportionate share of the net pension liability would be if it were calculated using a discount rate that is 1-percentage-point lower (6.75%) or 1-percentage-point higher (8.75%) than the current rate:


	Discount Rate	Town's Proportionate Share of Net Pension Liability
1% decrease	6.75%	\$729,079
Current discount rate	7.75%	\$553,711
1% increase	8.75%	\$407,958

<u>Plan Fiduciary Net Position</u> - Detailed information about the Plan's fiduciary net position is available in the separately issued Public Employees' Retirement System of Mississippi (PERS) financial report.

NOTE 6 - INTERFUND RECEIVABLES AND PAYABLES

Interfund balances represent short-term advances from one fund (primarily the General Fund) to another fund. The advances may represent balances from operating advances, reimbursement for expenditures paid by one fund on behalf of another fund, or may simply be the result of pooling financial resources to maximize investment return. The composition of interfund balances at September 30, 2018 is as follows. Interfund balances are eliminated for presentation in the Government-wide financial statements.

	Due From Other Funds	Due To Other Funds
Governmental Funds		
General Fund	\$ 0	\$ 35,145
Special Revenue Funds	29,373	0
Total Governmental Funds	29,373	35,145
Proprietary Funds		
Water & Sewer	5,772	0
Total Proprietary Funds	5,772	0
TOTAL ALL FUNDS	\$ 35,145	\$ 35,145



NOTE 7 - LITIGATION

Certain claims, suits, and complaints arising in the ordinary course of business have been filed or are pending against the Town. In the opinion of the elected officials, all such matters are adequately covered by insurance, or if not so covered, are without merit or are of such kind, or involve such amounts, as would not have a significant effect on the financial position or results of operations of the Town if disposed of unfavorably.

NOTE 8 - RISK MANAGEMENT

The Town of Mantachie, Mississippi is exposed to various risks of losses related to torts: theft of, damage to, and destruction of assets; errors and omissions; injuries to employees; and natural disasters. Significant losses are covered by commercial insurance for all major programs of the Town except for certain employment practices liabilities, certain environmental liabilities, worker's compensation liabilities funded through a public entity risk pool, and catastrophic natural disasters that may exceed insurance coverage for which the Town retains the risk of loss.

Risk of loss related to workers compensation for injuries to Town employees is covered through the Mississippi Municipal Workers' Compensation Group, a public entity risk pool. The pool was formed on March 28, 1989, by the Mississippi Nonprofit Corporation Act, pursuant to Section 71-3-75, Mississippi Code Annotated (1972), to provide public entities within the State of Mississippi workers compensation and employer's liability coverage. The Town pays premiums to the pool for its workers' compensation insurance coverage based on total payroll. The participation agreement provides that the pool will be self-sustaining through member premiums. The risk of loss is remote for claims exceeding the pool's retention liability. Expenditures and claims are recognized when it is probable that a loss has occurred and the amount of the loss can be reasonably estimated. In determining claims, events that might create claims, but for which none have been reported, are considered. For insured programs there have been no significant reductions in insurance coverage. Settlement amounts have not exceeded insurance coverage for the current year or the three prior years.

The Town Attorney estimates that the amount of actual or potential claims against the Town as of September 30, 2018, will not materially affect the financial condition of the Town. Therefore, no provisions have been made for estimated claims. There have been no material claims paid by the Town during the current or prior year.

NOTE 9 - FUND BALANCE RECONCILIATION - GENERAL FUND BUDGET BASIS

Mississippi state law requires, for budget purposes, that the general fund record revenues on the cash basis. Generally accepted accounting principles (GAAP) would require that the revenues be accounted for on the modified accrual basis; therefore, the required budgetary basis would not be considered GAAP. Any accruals of revenues included on the "Combined Statement of Revenues, Expenditures and Changes – All Governmental Fund Types" are eliminated for budget purposes. In the current fiscal year accrued revenues were \$432 less than cash revenues.

NOTE 10 - SUBSEQUENT EVENTS

Management has evaluated subsequent events through July 11, 2019 the date which the financial statements were available to be issued.

TOWN OF MANTACHIE, MISSISSIPPI SCHEDULE OF THE TOWN'S PROPORTIONATE SHARE OF THE NET PENSION LIABILITY Last 10 Fiscal Years

For the year ended September 30, 2018

	 2018	***************************************	2017		2016		2015
A. Mantachie's proportion of net pension liability (%)	0.003329%	(0.003143%	(0.003127%	(0.003130%
B. Mantachie's proportionate share of net pension liability	\$ 553,711	\$	522,473	\$	558,560	\$	483,836
C. Mantachie's covered employee payroll	\$ 210,445	\$	194,604	\$	199,453	\$	195,890
D. Mantachie's proportionate share of net pension liability as a percentage of its covered employee payroll (%)	263.11%		268.48%		280.05%		246.99%
E. Plan fiduciary net position as a percentage of total pension liability	62.54%		61.49%		57.47%		61.70%

The notes to the required supplementary information are an integral part of this schedule.

The amounts presented for each fiscal year were determined as of the measurement date of 6/30 of the fiscal year presented.

This schedule is presented to illustrate the requirement to show information for 10 years. However, GASB 68 was implemented in FYE 9/30/2015, and until a full 10-year trend is compiled, the Town has only presented information for the years in which information was available.

RECEIVED

CALICE OF THE

TOWN OF MANTACHIE, MISSISSIPPI SCHEDULE OF THE TOWN'S CONTRIBUTIONS

For the Last 10 Fiscal Years For the year ended September 30, 2018

	 2018	 2017	 2016	 2015	+	2014
A. Statutorily required contributions	\$ 33,145	\$ 30,650	\$ 31,414	\$ 30,853	\$	30,851
B. Contributions in relation to statutorily required contributions	\$ 33,145	\$ 30,650	\$ 31,414	\$ 30,853	\$	30,851
C. Contribution deficiency (excess)	\$	\$ -	\$ -	\$ -	\$	-
D. Mantachie's covered employee payroll	\$ 210,445	\$ 194,604	\$ 199,453	\$ 195,890	\$	195,879
E. Contributions as a percentage of covered employee payroll	15.75%	15.75%	15.75%	15.75%		15.75%

The notes to the required supplementary information are an integral part of this schedule.

This schedule is presented to illustrate the requirement to show information for 10 years. However, GASB 68 was implemented in FYE 9/30/2015, and until a full 10-year trend is compiled, the Town has only presented information for the years in which information was available.

TOWN OF MANTACHIE, MISSISSIPPI NOTES TO THE REQUIRED SUPPLEMENTARY INFORMATION **SEPTEMBER 30, 2018**

PENSION SCHEDULES

- (1) Changes in benefit provisions
 - a. 2016
- Effective July 1, 2016, the interest rate on employee contributions shall be calculated based on the money market rate as published by the Wall Street Journal on December 31 of each preceding year with a minimum rate of one percent and a maximum rate of five percent.
- (2) Changes in assumptions
 - a. 2017
- The expectation of retired life mortality was changed to the RP-2014 Healthy Annuitant Blue Collar Mortality Table projected with Scale BB to 2022. Small adjustments were also made to the Mortality Table for disable lives.
- The wage inflation assumption was reduced from 3.75% to 3.25%.
- Withdrawal rates, pre-retirement mortality rates, disability rates and service retirement rates were also adjusted to more closely reflect actual experience.
- The percentage of active member disabilities assumed to be in the line of duty was increased from 6% to 7%.
- b. 2016
- The assumed rate of interest credited to employee contributions was changed from 3.50% to 2.00%.
- c. 2015
- The expectation of retired life mortality was changed to the RP-2014 Healthy Annuitant Blue Collar Table projected to 2016 using Scale BB rather that the RP-2000 Mortality Table, which was used prior to 2015.
- The expectation of disabled mortality was changed to the RP-2014 Disable Retiree Table, rather than the RP-2000 Disabled Mortality Table, which was used prior to
- Withdrawal rates, pre-retirement mortality rates, disability rates and service retirement rates were also adjusted to more closely reflect actual experience.
- Assumed rates of salary increase were adjusted to more closely reflect actual and anticipated experience.
- The price inflation and investment rate of return assumptions were changed from 3.50% to 3.00% and 8.00% to 7.75%, respectively.
- (3) Method and assumptions used in calculations of actuarially determined contributions. The actuarially determined contribution rates in the schedule of employer contributions are calculated as of June 30, two years prior to the end of the fiscal year in which contributions are reported (June 30, 2016 valuation for the June 30, 2018 fiscal year end). The following actuarial methods and assumptions were used to determine the most recent contribution rate reported in that schedule:

· Actuarial cost method

Amortization method

Remaining amortization period 36.6 years

Asset valuation method

Price Inflation

· Salary increase

Investment rate of return

Entry age

Level percentage of payroll, open

5-year smoothed market

3.00 percent

3.75 percent to 19.00 percent, including inflation


7.75 percent, net of pension plan investment expense including inflation

DEC 0 3 2019

TOWN OF MANTACHIE, MISSISSIPPI NOTES TO THE REQUIRED SUPPLEMENTARY INFORMATION SEPTEMBER 30, 2018

PENSION SCHEDULES (continued)

(4) The comparative information presented on the Schedule of the Town's Contributions does not include information for years prior to 2014 because GASB 68 was implemented in the 2015 fiscal year. Information for the 2014 year was included because it was necessary to record the prior period adjustment in the implementation of GASB 68.



TOWN OF MANTACHIE, MISSISSIPPI GENERAL FUND STATEMENT OF REVENUES, EXPENDITURES AND CHANGES IN FUND BALANCES - BUDGET AND ACTUAL **BUDGETARY BASIS**

For the fiscal year ended September 30, 2018

		BUDGET		ACTUAL		VARIANCE FAVORABLE (UNFAVORABLE
REVENUES:						
Sales and Use Taxes	\$	225,000	\$	218,841	\$	(6,159
Licenses and Permits		1,400		3,554		2,154
In Lieu of Taxes		27,405		27,567		162
Intergovernmental Revenues		4,070		4,074		4
Charges for Services:		85,500		81,314		(4,186
Fines and Forfeitures		8,500		14,266		5,766
Interest Revenues		800		1,039		239
Grant Income		32,100		32,930		830
Miscellaneous Revenues	-	11,600		17,534		5,934
TOTAL REVENUES	\$_	396,375	\$_	401,119	\$	4,744
EXPENDITURES:						
General Government:						
Administration:						
Personnel Services	\$	28,500	\$	26,782	\$	1,718
Contractual Services		10,500		9,250		1,250
Supplies		7,000		3,042		3,958
Other Services and Charges		66,200		65,271		929
Capital Outlay	-	76,001		76,001	•	*
Total		188,201		180,346		7,855
Total General Government	_	188,201		180,346		7,855
Public Safety:						
Police and Fire Department:						
Personnel Services		139,500		136,339		3,161
Contractual Services		2,850		2,814		36
Supplies		5,750		5,458		292
Other Services and Charges		34,500		34,439		6
Capital Outlay	_	•				*
Total	_	182,600		179,050		3,550
Total Public Safety		182,600		179,050		3,550
Public Works:						
Street and Sanitation Department:						
Contractual Services		64,000		63,569		431
Capital Outlay	-	13,500		9,711		3,789
Total	76.	77,500		73,280		4,220
Total Public Works	\$	77,500	\$	73,280	\$	4,220

RECEIVED

DEC 0.3.2019

OFFICE OF THE

TOWN OF MANTACHIE, MISSISSIPPI GENERAL FUND STATEMENT OF REVENUES, EXPENDITURES AND CHANGES IN FUND BALANCES - BUDGET AND ACTUAL BUDGETARY BASIS

For the fiscal year ended September 30, 2018

		BUDGET	ACTUAL	VARIANCE FAVORABLE (UNFAVORABLE
Culture & Recreation:		WHEN THE PROPERTY OF THE PROPE		
Parks and Recreation:				
Personnel Services	\$	11,000 \$	10,827	\$ 173
Contractual Services	•	8,500	5,820	2,680
Supplies		2,800	2,202	598
Other Services and Charges		7,700	7,588	112
Capital Outlay	_	17,750	56,225	(38,475
Total	-	47,750	82,662	(34,912)
Total Culture & Recreation	_	47,750	82,662	(34,912)
TOTAL EXPENDITURES	_	496,051	515,338	(19,287)
Excess (Deficiency) of Revenue				
Over (Under) Expenditures	-	(99,676)	(114,219)	(14,543)
Other Financing Sources (Uses):				
Transfers (to) from Other Funds	-	12,240	21,875	(9,635)
Total Other Financing Sources (Uses)	_	12,240	21,875	(9,635
Excess (Deficiency) of Revenues and Other Sources Over (Under) Expenditures				
and Other Uses		(87,436)	(92,344)	(24,178)
Fund Balance:				
October 1,	-	317,723	317,723	_
(Non-GAAP Budgetary Basis) September 30,	\$ _	230,287	225,379	\$(24,178)
Adjustments to GAAP Basis:				
Accrued Revenue		_	(432)	
Fund Balance (GAAP) September 30,		\$	224,947	

TOWN OF MANTACHIE, MISSISSIPPI SCHEDULE OF SURETY BONDS FOR TOWN OFFICIALS September 30, 2018

<u>Name</u>	<u>Position</u>	Company	<u>Bond</u>
Mark Roberts	Police Chief	Travelers Casualty and Surety Company of America	\$50,000
Tanya Rayburn	Town Clerk	Travelers Casualty and Surety Company of America	\$50,000
David Turner	Vice-Mayor/Alderman	Clyde C. Scott Insurance	\$25,000
Amanda Bridges	Alderman	Clyde C. Scott Insurance	\$25,000
Wayne Guin	Alderman	Clyde C. Scott Insurance	\$25,000
Richey Hester	Alderman	Clyde C. Scott Insurance	\$25,000
Matt Fennell	Mayor	Clyde C. Scott Insurance	\$50,000
Wilton Cooper	Alderman	Clyde C. Scott Insurance	\$25,000
Diane Clouse	Deputy Clerk	Travelers Casualty and Surety Company of America	\$50,000
Jordan Jones	Park Director	Travelers Casualty and Surety Company of America	\$50,000

P.O. Box 731 Tupelo, MS 38802 (662) 844-5226

P.O. Box 355 Fulton, MS 38843 (662) 862-4967



www.ffwhcpa.com

Partners Gary Franks, CPA Bryon Wilemon, CPA Jonathan Hagood, CPA Rudolph Franks, CPA (emeritus)

INDEPENDENT AUDITORS' REPORT ON INTERNAL CONTROL OVER FINANCIAL REPORTING AND ON COMPLIANCE AND OTHER MATTERS BASED ON AN AUDIT OF FINANCIAL STATEMENTS PERFORMED IN ACCORDANCE WITH GOVERNMENT AUDITING STANDARDS

Honorable Mayor and Board of Aldermen Town of Mantachie, Mississippi


We have audited, in accordance with the auditing standards generally accepted in the United States of America and the standards applicable to financial audits contained in Government Auditing Standards issued by the Comptroller General of the United States, the financial statements of the governmental activities, the business-type activities, the aggregate discretely presented component units, each major fund, and the aggregate remaining fund information of Town of Mantachie, Mississippi, as of and for the year ended September 30, 2018, and the related notes to the financial statements, which collectively comprise Town of Mantachie, Mississippi's basic financial statements and have issued our report thereon dated July 11, 2019.

Internal Control Over Financial Reporting

In planning and performing our audit of the financial statements, we considered Town of Mantachie, Mississippi's internal control over financial reporting (internal control) to determine the audit procedures that are appropriate in the circumstances for the purpose of expressing our opinions on the financial statements. but not for the purpose of expressing an opinion on the effectiveness of Town of Mantachie, Mississippi's internal control. Accordingly, we do not express an opinion on the effectiveness of Town of Mantachie, Mississippi's internal control.

A deficiency in internal control exists when the design or operation of a control does not allow management or employees, in the normal course of performing their assigned functions, to prevent, or detect and correct, misstatements on a timely basis. A material weakness is a deficiency, or a combination of deficiencies, in internal control such that there is a reasonable possibility that a material misstatement of the entity's financial statements will not be prevented, or detected and corrected on a timely basis. A significant deficiency is a deficiency, or a combination of deficiencies, in internal control that is less severe than a material weakness, yet important enough to merit attention by those charged with governance.

Our consideration of internal control was for the limited purpose described in the first paragraph of this section and was not designed to identify all deficiencies in internal control that might be material weaknesses or significant deficiencies and therefore, material weaknesses or significant deficiencies may exist that have not been identified. We did identify certain deficiencies in internal control, described in the accompanying schedule of findings and questioned costs that we consider to be material weaknesses. [18-1, 18-2, 18-3 and 18-41



Compliance and Other Matters

As part of obtaining reasonable assurance about whether the Town of Mantachie, Mississippi's financial statements are free from material misstatement, we performed tests of its compliance with certain provisions of laws, regulations, contracts, and grant agreements, noncompliance with which could have a direct and material effect on the determination of financial statement amounts. However, providing an opinion on compliance with those provisions was not an objective of our audit, and accordingly, we do not express such an opinion. The results of our tests disclosed two instances of noncompliance or other matters that are required to be reported under Government Auditing Standards and which are described in the accompanying schedule of findings and responses as items 18-1 and 18-3.

Town of Mantachie, Mississippi's Response to Findings

Town of Mantachie, Mississippi's response to the findings identified in our audit is described in the accompanying schedule of findings and responses. Town of Mantachie, Mississippi's response was not subjected to the auditing procedures applied in the audit of the financial statements and, accordingly, we express no opinion on it.

Purpose of this Report

The purpose of this report is solely to describe the scope of our testing of internal control and compliance and the results of that testing, and not to provide an opinion on the effectiveness of the entity's internal control or on compliance. This report is an integral part of an audit performed in accordance with *Government Auditing Standards* in considering the entity's internal control and compliance. Accordingly, this communication is not suitable for any other purpose.

Franks, Franks, Wilcom + Hagood P.A.

FRANKS, FRANKS, WILEMON & HAGOOD, P.A. Fulton, Mississippi July 11, 2019 P.O. Box 731 Tupelo, MS 38802 (662) 844-5226

P.O. Box 355 Fulton, MS 38843 (662) 862-4967



FRANKS | FRANKS | WILEMON | HAGOOD

www.ffwhcpa.com

Partners Gary Franks, CPA Bryon Wilemon, CPA Jonathan Hagood, CPA Rudolph Franks, CPA (emeritus)

INDEPENDENT AUDITORS' REPORT ON COMPLIANCE WITH STATE LAWS AND REGULATIONS

Honorable Mayor and Board of Aldermen Town of Mantachie, Mississippi

We have audited the financial statements of Town of Mantachie, Mississippi as of and for the year ended September 30, 2018 and have issued our report dated July 11, 2019. We have conducted our audit in accordance with auditing standards generally accepted in the United States of America and the standards applicable to financial audits contained in *Government Auditing Standards*.

As required by the state legal compliance audit program prescribed by the Office of the State Auditor, we have also performed procedures to test compliance with certain state laws and regulations. However, providing an opinion on compliance with state laws and regulations was not an objective of our audit and, accordingly, we do not express such an opinion.

The results of those procedures and our audit of the general purpose financial statements disclosed the following material instances of noncompliance with state laws and regulations. Our findings and recommendations and your responses can be found in the accompanying schedule of findings and responses as items 18-1 and 18-3.

The Office of the State Auditor or a public accounting firm will review, on a subsequent year's audit engagement, the findings in this report to ensure that corrective action has been taken.

This report is intended for the information of the Town's management and the Office of the State Auditor and is not intended to be and should not be used by anyone other than these specified parties. However, this report is a matter of public record and its distribution is not limited.

Franks, Franks, Wilcomon & Hagood P.A.

FRANKS, FRANKS, WILEMON & HAGOOD, P.A. Fulton, Mississippi July 11, 2019



TOWN OF MANTACHIE, MISSISSIPPI SCHEDULE OF FINDINGS AND RESPONSES September 30, 2018

FINDING AND SIGNIFICANT DEFICIENCY NO. 18-1:

Criteria: State law requires municipalities of the State to maintain a complete fixed

asset inventory listing, to properly tag all fixed assets, and to perform an

annual fixed asset inventory.

Cause of Condition: The Town of Mantachie's internal control procedures over fixed assets have

not been properly developed and implemented. During our audit testing, we noted that the Town does not maintain a fixed asset inventory system as prescribed by the Mississippi Code. The Town does not maintain a complete fixed asset listing containing items description, location, condition, and inventory tag number. Fixed asset inventory tags are not being properly used by the Town. The Town does not perform an annual fiscal inventory of

fixed assets as prescribed by the Mississippi Code.

Recommendation: The Town should begin to develop and implement internal control policies

and procedures related to fixed asset management. The Town should perform a fixed asset inventory and prepare a current fixed asset inventory listing as prescribed by state law. The Town should place inventory tags on all existing fixed assets and all fixed assets acquired by the Town in the

future.

Response: The Town will attempt to develop and implement better internal controls over

its fixed assets.

FINDING AND SIGNIFICANT DEFICIENCY NO. 18-2:

Criteria: A valuable element of the internal control structure is proper segregation of

duties of accounting personnel.

Cause of Condition: The Town of Mantachie's internal control structure does not provide for

adequate segregation of duties due to the Town's small size and small

number of employees.

Recommendation: The Town's mayor and board should continue to be actively involved in a

supervisory position in the Town's operations.

Response: The Town will attempt to maximize segregation of duties whenever possible.

The mayor and board will remain actively involved in a supervisory position

over the Town's operations.

TOWN OF MANTACHIE, MISSISSIPPI SCHEDULE OF FINDINGS AND RESPONSES September 30, 2018

FINDING AND SIGNIFICANT DEFICIENCY NO. 18-3:

Criteria: The Town is to maintain adequate internal controls to ensure accurate

processing and accounting of transactions for the fair presentation of its

financial records.

Cause of Condition: The Town's system for accounting for the transactions of the Town related to

court fines and assessments should continue to be improved. During our audit testing, we noted the court fine receivable listing provided by the Town was manually compiled by the Town Clerk and some court fine receivables could be omitted. Additionally, the Town does not currently have an adequate system to document complete accountability for outstanding tickets or ticket books. The current court system is a manual system with limited controls and the Town cannot ensure accountability of issued tickets.

Recommendation: The Town should take necessary steps to continue to improve the system for

accounting for court fines, assessments and ticket books. The Town should ensure that one complete system is maintained with all fines and collections posted. The Town should ensure all efforts are made to collect the large

amount of outstanding court fines.

Response: The Town will implement adequate internal controls over the processing of

court fines and assessments of the Town.

FINDING AND SIGNIFICANT DEFICIENCY NO. 18-4:

Criteria: The Town is to maintain adequate internal controls to ensure accurate

processing of transactions for the fair presentation of its financial records.

Cause of Condition: The Town did not maintain adequate internal control over its park and

recreation collection department. The Town did not ensure that all documentation was retained in order for proper testing of the park and recreation activities to be performed. All receipt books, receipts and other documentation relating to the activities of the park and recreation department

should be retained by the Town.

Recommendation: The Town should implement adequate internal controls over its park and

recreation department. The Town should adopt procedures to ensure accountability for all documentation related to the activities of the park and

recreation department.

Response: The Town will take steps necessary to ensure that controls over the park and

recreation department are revised to ensure future compliance.

* - Findings No. 18-1, 18-2, 18-3 and 18-4 are considered material weaknesses in internal control.

-51-

* - Findings No. 18-1 and 18-3 are considered noncompliance findings.

* - Findings No. 18-1, 18-2, 18-3 and 18-4 were also prior year findings.

RECEIVED

9 3 77119

1

THE OF THE