

The following document was not prepared by the Office of the State Auditor, but was prepared by and submitted to the Office of the State Auditor by a private CPA firm. The document was placed on this web page as it was submitted. The Office of the State Auditor assumes no responsibility for its content or for any errors located in the document. Any questions of accuracy or authenticity concerning this document should be submitted to the CPA firm that prepared the document. The name and address of the CPA firm appears in the document.

Audited Financial Statements For the Year Ended June 30, 2018

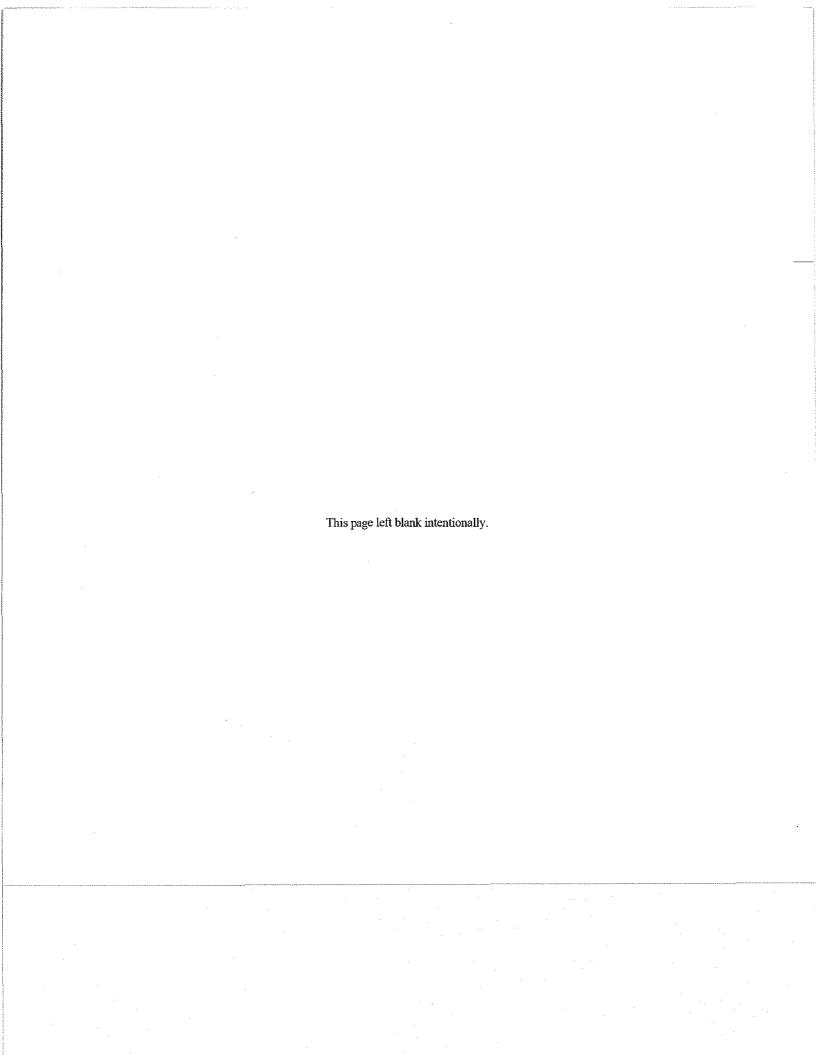
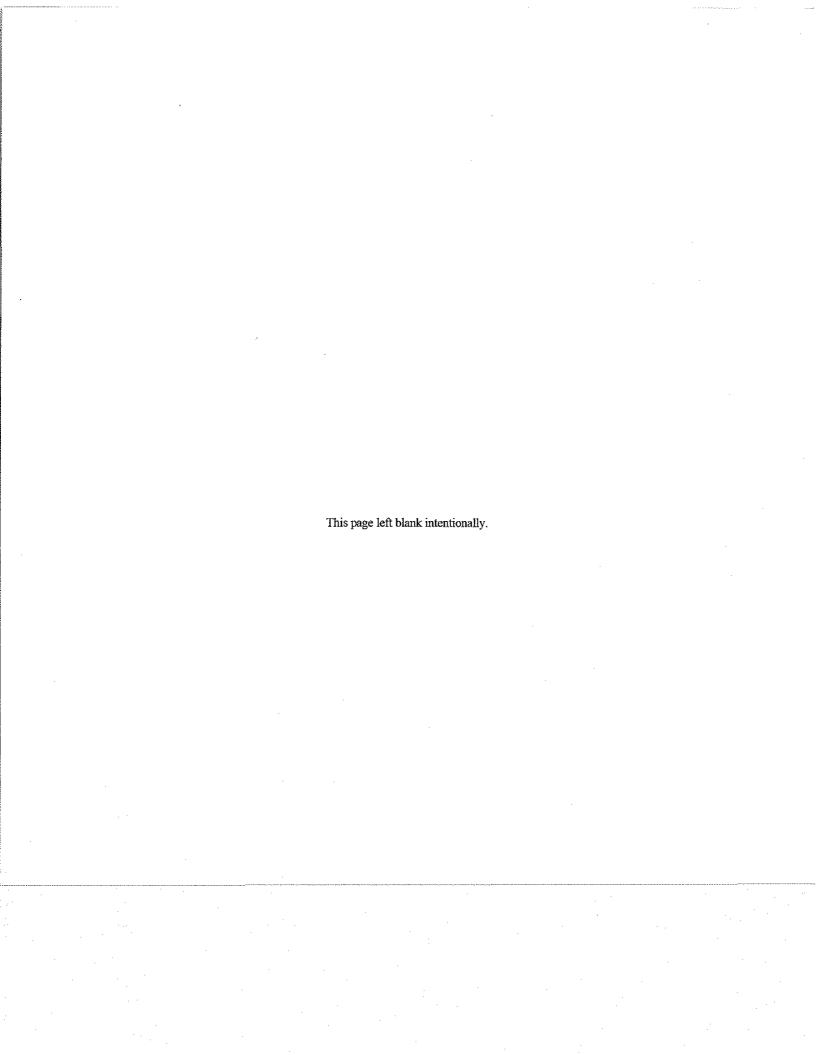


TABLE OF CONTENTS

INDEPENDENT AUDITOR'S REPORT	1
MANAGEMENT'S DISCUSSION AND ANALYSIS	5
BASIC FINANCIAL STATEMENTS. Government-wide Financial Statements	15
Exhibit A Statement of Net Position.	17
Exhibit B Statement of Activities.	18
Governmental Funds Financial Statements	
Exhibit C Balance Sheet – Governmental Funds	19
Exhibit C-1 Reconciliation of Governmental Funds Balance Sheet to the Statement of Net Position	20
Exhibit D Statement of Revenues, Expenditures and Changes in Fund Balances – Governmental Funds	21
Exhibit D-1 Reconciliation of the Governmental Funds Statement of Revenues, Expenditures and	22
Changes in Fund Balances to the Statement of Activities	22
Fiduciary Funds Financial Statements Exhibit E Statement of Fiduciary Net Position	23
•	23 24
Exhibit F Statement of Changes in Fiduciary Net Position	24 25
Notes to the Financial Statements	23
REQUIRED SUPPLEMENTARY INFORMATION	41
Budgetary Comparison Schedule for the General Fund	43
Schedule of the District's Proportionate Share of the Net Pension Liability	44
Schedule of District Contributions (PERS)	45
Schedule of the District's Proportionate Share of the Net OPEB Liability	46
Schedule of District Contributions (OBEB).	47
Notes to the Required Supplementary Information	48
	40
SUPPLEMENTARY INFORMATION	51
Schedule of Expenditures of Federal Awards	53
Notes to the Supplementary Information	54
Schedule of Instructional, Administrative and Other Expenditures - Governmental Funds	55
·	
OTHER INFORMATION	57
Statement of Revenues, Expenditures and Changes in Fund Balances - General Fund, Last Four Years	59
Statement of Revenues, Expenditures and Changes in Fund Balances – All Governmental Funds, Last Four Years	60
DEPONDE ON DIFFERNAL GOVERNOR OF A VID COVERY OF TAXABLE	
REPORTS ON INTERNAL CONTROLS AND COMPLIANCE	61
Independent Auditor's Report on Internal Control over Financial Reporting and on Compliance and Other Matters	
Based on an Audit of Financial Statements Performed in Accordance with Government Auditing Standards	63
Independent Auditor's Report on Compliance for Each Major Federal Program and Report on Internal Control Over Compliance Required by the Uniform Guidance	65
Over Compliance Required by the Orthorn Guidance	U.S
INDEPENDENT AUDITOR'S REPORT ON COMPLIANCE WITH STATE LAWS AND REGULATIONS	67
SCHEDULE OF FINDINGS AND QUESTIONED COSTS	71
AUDITEE'S CODDECTIVE ACTION DE AN	75



INDEPENDENT AUDITOR'S REPORT

This page left blank intentionally.

CHARLES L. SHIVERS, CPA, LLC

Certified Public Accountant

Post Office Box 2775 Ridgeland, MS 39158 Phone: 601.941.6649 Email: clscpa@bellsouth.net

INDEPENDENT AUDITOR'S REPORT

Superintendent and School Board Union Public School District

Report on the Financial Statements

I have audited the accompanying financial statements of the governmental activities, each major fund, and the aggregate remaining fund information of the Union Public School District as of and for the year ended June 30, 2018, and the related notes to the financial statements, which collectively comprise the Union Public School District's basic financial statements as listed in the table of contents.

Management's Responsibility for the Financial Statements

Management is responsible for the preparation and fair presentation of these financial statements in accordance with accounting principles generally accepted in the United States of America; this includes the design, implementation, and maintenance of internal control relevant to the preparation and fair presentation of financial statements that are free from material misstatement, whether due to fraud or error.

Auditor's Responsibility

My responsibility is to express opinions on these financial statements based on my audit. I conducted my audit in accordance with auditing standards generally accepted in the United States of America and the standards applicable to financial audits contained in *Government Auditing Standards*, issued by the Comptroller General of the United States. Those standards require that I plan and perform the audit to obtain reasonable assurance about whether the financial statements are free of material misstatement.

An audit involves performing procedures to obtain audit evidence about the amounts and disclosures in the financial statements. The procedures selected depend on the auditor's judgment, including the assessment of the risks of material misstatement of the financial statements, whether due to fraud or error. In making those risk assessments, the auditor considers internal control relevant to the entity's preparation and fair presentation of the financial statements in order to design audit procedures that are appropriate in the circumstances, but not for the purpose of expressing an opinion on the effectiveness of the entity's internal control. Accordingly, I express no such opinion. An audit also includes evaluating the appropriateness of accounting policies used and the reasonableness of significant accounting estimates made by management, as well as evaluating the overall presentation of the financial statements.

I believe that the audit evidence I have obtained is sufficient and appropriate to provide a basis for my audit opinions.

Opinions

In my opinion, the financial statements referred to above present fairly, in all material respects, the respective financial position of the governmental activities, each major fund, and the aggregate remaining fund information of the Union Public School District, as of June 30, 2018, and the respective changes in financial position thereof for the year then ended in accordance with accounting principles generally accepted in the United States of America.

Other Matters

Required Supplementary Information

Accounting principles generally accepted in the United States of America require that the management's discussion and analysis, budgetary comparison information, schedule of the district's proportionate share of the net pension liability, schedule of district contributions (PERS), schedule of the district's proportionate share of the net OPEB liability and schedule of district contributions (OPEB) be presented to supplement the basic financial statements. Such information, although not a part of the basic financial statements, is required by the Governmental Accounting Standards Board, who considers it to be an essential part of financial reporting for placing the basic financial statements in an appropriate operational, economic, or historical context. I have applied certain limited procedures to the required supplementary information in accordance with auditing standards generally accepted in the United States of America, which consisted of inquiries of management about the methods of preparing the information and comparing the information for consistency with management's responses to my inquiries, the basic financial statements, and other knowledge I obtained during my audit of the basic financial statements. I do not express an opinion or provide any assurance on the information because the limited procedures do not provide me with sufficient evidence to express an opinion or provide any assurance.

Other Information

My audit was conducted for the purpose of forming opinions on the financial statements that collectively comprise the Union Public School District's basic financial statements. The accompanying Schedule of Expenditures of Federal Awards, as required by *Title 2 U.S. Code of Federal Regulations* Part 200, *Uniform Administrative Requirements, Cost Principles, and Audit Requirements for Federal Awards*, the Schedule of Instructional, Administrative and Other Expenditures for Governmental Funds, and the other information section, which includes the Statement of Revenues, Expenditures and Changes in Fund Balances—General Fund, Last Four Years and the Statement of Revenues, Expenditures and Changes in Fund Balances—All Governmental Funds, Last Four Years are presented for purposes of additional analysis and are not a required part of the basic financial statements.

The accompanying Schedule of Expenditures of Federal Awards, as required by *Title 2 U.S. Code of Federal Regulations* Part 200, *Uniform Administrative Requirements, Cost Principles, and Audit Requirements for Federal Awards* and the Schedule of Instructional, Administrative and Other Expenditures for Governmental Funds are the responsibility of management and were derived from and relate directly to the underlying accounting and other records used to prepare the basic financial statements. Such information has been subjected to the auditing procedures applied in the audit of the basic financial statements and certain additional procedures, including comparing and reconciling such information directly to the underlying accounting and other records used to prepare the financial statements or to the financial statements themselves, and other additional procedures in accordance with auditing standards generally accepted in the United States of America. In my opinion, the accompanying supplementary information mentioned above is fairly stated in all material respects in relation to the basic financial statements as a whole.

The other information section, which includes the Statement of Revenues, Expenditures and Changes in Fund Balances—General Fund, Last Four Years and the Statement of Revenues, Expenditures and Changes in Fund Balances—All Governmental Funds, Last Four Years has not been subjected to the auditing procedures applied in the audit of the basic financial statements and, accordingly, I do not express an opinion or provide any assurance on it.

Other Reporting Required by Government Auditing Standards

In accordance with Government Auditing Standards, I have also issued my report dated July 9, 2019, on my consideration of the Union Public School District's internal control over financial reporting and on my tests of its compliance with certain provisions of laws, regulations, contracts and grant agreements and other matters. The purpose of that report is solely to describe the scope of my testing of internal control over financial reporting and compliance and the results of that testing, and not to provide an opinion on the effectiveness of the Union Public School District's internal control over financial reporting or on compliance. That report is an integral part of an audit performed in accordance with Government Auditing Standards in considering Union Public School District's internal control over financial reporting and compliance.

Charles L Shivers, CPA, LLC

Charles L. Shivers, CPA, LLC Ridgeland, MS July 9, 2019 MANAGEMENT'S DISCUSSION AND ANALYSIS

This page left blank intentionally.

UNION PUBLIC SCHOOL DISTRICT MANAGEMENT DISCUSSION AND ANALYSIS JUNE 30, 2018

The following discussion and analysis of Union Public School District's financial performance provides an overview of the School District's financial activities for the year ended June 30, 2018. The intent of this discussion and analysis is to look at the School District's performance as a whole. Readers are encouraged to review the financial statements and the notes to the financial statements to enhance their understanding of the School District's financial performance.

FINANCIAL HIGHLIGHTS

- Total net position for 2018 decreased \$1,700,300, including a prior period adjustment of (\$792,457), which represents a 67% decrease from fiscal year 2017. Total net position for 2017 decreased \$1,393,492, which represents an 122% decrease from fiscal year 2016.
- General revenues amounted to \$6,651,923 and \$6,570,475, or 80% and 81% of all revenues for fiscal years 2018 and 2017, respectively. Program specific revenues in the form of charges for services and grants and contributions accounted for \$1,681,395, or 20% of total revenues for 2018, and \$1,560,335, or 19% of total revenues for 2017.
- The District had \$9,241,161 and \$9,524,302 in expenses for fiscal years 2018 and 2017; only \$1,681,395 for 2018 and \$1,560,335 for 2017 of these expenses was offset by program specific charges for services, grants and contributions. General revenues of \$6,651,923 for 2018 and \$6,570,475 for 2017 were not adequate to provide for these programs.
- Among major funds, the General Fund had \$6,804,539 in revenues and \$6,455,603 in expenditures for 2018, and \$6,744,863 in revenues and \$6,513,278 in expenditures in 2017. The General Fund's fund balance increased by \$373,286 from 2017 to 2018, and increased by \$182,656 from 2016 to 2017.
- Capital assets, net of accumulated depreciation, decreased by \$54,005 for 2018 and increased by \$17,619 for 2017.
 The decrease for 2018 was due primarily to the increase in accumulated depreciation.
- Long-term debt decreased by \$39,677 for 2018 and increased by \$693,657 for 2017. This decrease for 2018 was due primarily to principal payments on outstanding long-term debt. The liability for compensated absences increased by \$2,323 for 2018 and decreased by \$1,343 for 2017.

OVERVIEW OF THE FINANCIAL STATEMENTS

This discussion and analysis serves as an introduction to the District's basic financial statements, which include government-wide financial statements, fund financial statements, and notes to the financial statements. This report also contains required supplementary information, supplementary information, and other information.

Government-wide Financial Statements

The government-wide financial statements are designed to provide the reader with a broad overview of the District's finances. These statements consist of the Statement of Net Position and the Statement of Activities, which are prepared using the flow of economic resources measurement focus and the accrual basis of accounting. The current year's revenues and expenses are taken into account regardless of when cash is received or paid.

The Statement of Net Position presents information on all the District's nonfiduciary assets, deferred outflows, liabilities, and deferred inflows, with the differences between them reported as "net position." Over time, increases or decreases in the District's net position may serve as a useful indicator of whether its financial position is improving or deteriorating.

The Statement of Activities presents information showing how the District's net position changed during the most recent fiscal year. All changes in net position are reported as soon as the underlying event giving rise to the change occurs, regardless of the timing of related cash flows. Thus, revenues and expenses are reported in this statement for some items that will only result in cash flows in future fiscal periods.

The government-wide financial statements outline functions of the District that are principally supported by property taxes and intergovernmental revenues (governmental activities). The governmental activities of the District include instruction, support services, non-instructional, sixteenth section, pension expense, OPEB expense, and interest on long-term-liabilities.

Fund Financial Statements

A fund is a grouping of related accounts that is used to maintain control over resources that have been segregated for specific activities or objectives. The District uses fund accounting to ensure and demonstrate compliance with finance-related legal requirements. All of the funds of the District can be divided into two categories: governmental funds and fiduciary funds.

Governmental funds – Most of the District's general activities are reported in its governmental funds. Governmental funds are used to account for essentially the same functions reported as governmental activities in the governmental wide financial statements. However, governmental funds are accounted for using the modified accrual basis of accounting and the flow of current financial resources measurement focus. The approach focuses on near-term inflows and outflows of spendable resources, as well as balances of spendable resources available at year end. The governmental fund statements provide a detailed view of the District's near-term financing requirements.

Because the focus of governmental funds is narrower than that of the government-wide financial statements, it is useful to compare the information presented for governmental funds with similar information presented for governmental activities in the government-wide financial statements. By doing so, the reader may gain a better understanding of the long-term impact of the District's near-term financing decisions. The governmental funds Balance Sheet is reconciled to the Statement of Net Position, and the governmental funds Statement of Revenues, Expenditures, and Changes in Fund Balances is reconciled to the Statement of Activities to facilitate this comparison between governmental funds and governmental activities.

The District maintains individual governmental funds in accordance with the *Financial Accounting Manual for Mississippi Public School Districts*. Information is presented separately in the governmental funds Balance Sheet and in the governmental funds Statement of Revenues, Expenditures, and Changes in Fund Balances for all major funds. All non-major funds are combined and presented in these reports as other governmental funds.

Fiduciary funds – Fiduciary funds are used to account for resources held for the benefit of parties outside the District. Fiduciary funds are not reflected in the government-wide financial statements because resources of those funds are not available to support the District's own programs. These funds are reported using the accrual basis of accounting. The school district is responsible for ensuring that the assets reported in these funds are used for their intended purpose.

Reconciliation of Government-wide and Fund Financial Statements

The financial statements include two schedules that reconcile the amounts reported on the governmental funds financial statements (modified accrual basis of accounting) with government-wide financial statements (accrual basis of accounting). The following summarizes the major differences between the two statements:

Capital assets used in governmental activities are not reported on governmental funds financial statements.

Capital outlay spending results in capital assets on government-wide financial statements, but is reported as expenditures on the governmental funds financial statements.

Bond and note proceeds result in liabilities on government-wide financial statements, but are recorded as other financing sources on the governmental funds financial statements.

A net pension liability and net OPEB liability result in liabilities on the government-wide financial statements but are not reported on governmental funds financial statements.

Certain other outflows represent either increases or decreases in liabilities on the government-wide financial statements, but are reported as expenditures on the governmental funds financial statements.

Notes to the financial statements

The notes provide additional information that is essential to a full understanding of the data provided in the government-wide and fund financial statements. The notes to the financial statements can be found immediately following the basic financial statements.

Required Supplementary Information

In addition to the basic-financial statements and accompanying notes, this report also presents budgetary comparison schedules, Schedule of the District's Proportionate Share of the Net Pension Liability, Schedule of District Contributions (PERS),

Schedule of the District's Proportionate Share of the Net OPEB Liability, and Schedule of District Contributions (OPEB) as required supplementary information. The District adopts an annual operating budget for all governmental funds. A budgetary comparison schedule has been provided for the General Fund as required by the Governmental Accounting Standards Board.

Supplementary Information

Additionally, a Schedule of Expenditures of Federal Awards as required by Title 2 U.S. Code of Federal Regulations Part 200, Uniform Administrative Requirements, Cost Principles, and Audit Requirements for Federal Awards and a Schedule of Instructional, Administrative and Other Expenditures for governmental funds can be found in this report.

Other Information

Although not a required part of the basic financial statements, the Statement of Revenues, Expenditures and Changes in Fund Balances—General Fund, Last Four Years and the Statement of Revenues, Expenditures and Changes in Fund Balances—All Governmental Funds, Last Four Years, is presented for purposes of additional analysis as required by the Mississippi Department of Education.

GOVERNMENT-WIDE FINANCIAL ANALYSIS

Net position

Net position may serve over time as a useful indicator of the District's financial position. Liabilities and deferred inflows of resources exceeded assets and deferred outflows of resources by \$4,239,940 as of June 30, 2018.

The District's financial position is a product of several financial transactions including the net result of activities, the payment of debt, the acquisition and disposal of capital assets and the depreciation of capital assets.

Table 1 presents a summary of the District's net position at June 30, 2018 and June 30, 2017.

Table 1

Condensed Statement of Net Position

	 June 30, 2018	 June 30, 2017	Percentage Change	
Current assets	\$ 4,873,759	\$ 4,560,730	6.86 %	%
Restricted assets	489,636	921,633	(46.87) 9	%
Capital assets, net	3,534,833	3,588,838	(1.50) 9	%
Total assets	8,898,228	9,071,201	(1.91) %	6
Deferred outflows of resources	 1,048,310	 2,431,459	(56.89) %	%
Current liabilities	467,084	462,537	0.98 %	½
Long-term debt outstanding	818,842	858,519	(4.62) %	%
Net OPEB liability	790,816	0	N/A	
Net pension liability	11,786,153	12,697,199	(7.18) 9	%
Total liabilities	13,862,895	14,018,255	(1.11) %	6
Deferred inflows of resources	323,583	 24,045	1245.74 %	%
Net position:				
Net investment in capital assets	3,240,338	3,540,331	(8.47) 9	%
Restricted	381,839	594,652	(35.79) %	%
Unrestricted	(7,862,117)	(6,674,623)	(17.79) %	%
Total net position	\$ (4,239,940)	\$ (2,539,640)	(66.95) %	6

Additional information on unrestricted net position:

In connection with the application of standards on accounting and financial reporting for pensions and OPEB, management presents the following additional information:

Total unrestricted net position (deficit)	\$ (7,862,117)
Less unrestricted deficit in net position resulting from recognition of the net pension liability and net OPEB liability including the related deferred outflows and deferred inflows	11,852,242
Unrestricted net position, exclusive of the net pension liability and net OPEB liability effect	\$ 3,990,125

The following are significant current year transactions that have had an impact on the Statement of Net Position.

- Decrease in net capital assets in the amount of \$54,005.
- The principal retirement of \$42,000 of long-term debt.
- Implementation of GASB 75 which resulted in the recognition of a net OPEB liability in the amount of \$790,816.

Changes in net position

The District's total revenues for the fiscal years ended June 30, 2018 and June 30, 2017 were \$8,333,318 and \$8,130,810, respectively. The total cost of all programs and services was \$9,241,161 for 2018 and \$9,524,302 for 2017.

Table 2 presents a summary of the changes in net position for the fiscal years ended June 30, 2018 and June 30, 2017.

Table 2
Changes in Net Position

	Year Ended June 30, 2018		Year Ended June 30, 2017		Percentage Change	
Revenues:						
Program revenues:						
Charges for services	\$	343,516	\$	359,457	(4.43)	%
Operating grants and contributions		1,337,879		1,200,878	11.41	%
General revenues:						
Property taxes		1,046,344		1,021,608	2.42	%
Grants and contributions not restricted		5,560,790		5,522,636	0.69	%
Investment earnings		10,852		9,767	11.11	%
Sixteenth section sources		33,937		16,464	106.13	%
Total revenues		8,333,318		8,130,810	2.49	%
Expenses:						
Instruction		4,464,424		4,287,519	4.13	%
Support services		2,797,958		2,641,972	5.90	%
Non-instructional		428,155		430,709	(0.59)	%
Sixteenth section		6,869		9,912	(30.70)	%
Pension expense		1,475,840		2,123,981	(30.52)	%
OPEB expense		39,159		0	N/A	
Interest on long-term liabilities		28,756		30,209	(4.81)	%
Total expenses		9,241,161		9,524,302	(2.97)	%
Increase (Decrease) in net position		(907,843)		(1,393,492)	34.85	%
Net Position, July 1, as previously reported	-	(2,539,640)		(1,146,148)	(121.58)	%
Prior Period Adjustment		(792,457)		0_	N/A	
Net Position, July 1, as restated		(3,332,097)		(1,146,148)	(190.72)	%
Net Position, June 30	\$	(4,239,940)	\$	(2,539,640)	(66.95)	%

Governmental activities

The following table presents the cost of seven major District functional activities: instruction, support services, non-instructional, sixteenth section, pension expense, OPEB expense and interest on long-term liabilities. The table also shows each functional activity's net cost (total cost less charges for services generated by the activities and intergovernmental aid

provided for specific programs). The net cost presents the financial burden that was placed on the State and District's taxpayers by each of these functions.

Table 3

Net Cost of Governmental Activities

		Total Expenses			Percentage	
		2018		2017	Change	
Instruction	\$	4,464,424	\$	4,287,519	4.13 %	
Support services		2,797,958		2,641,972	5.90 %	
Non-instructional		428,155		430,709	(0.59) %	
Sixteenth section		6,869		9,912	(30.70) %	
Pension Expense	-	1,475,840		2,123,981	(30.52) %	
OPEB Expense		39,159		. 0	N/A	
Interest on long-term liabilities		28,756		30,209	(4.81) %	
Total expenses		9,241,161	<u>\$</u>	9,524,302	(2.97) %	
		Net (Expe	nse)	Revenue	Percentage	
		2018		2017	Change	
Instruction	\$	(3,724,726)	\$	(3,667,791)	1.55 %	
Support services		(2,457,829)		(2,295,684)	7.06 %	
Non-instructional		173,413		163,610	5.99 %	
Sixteenth section		(6,869)		(9,912)	(30.70) %	
		(4.4==0.40)		(2,123,981)	(20.52) 0/	
Pension Expense		(1,475,840)		(2,123,901)	(30.52) %	
Pension Expense OPEB Expense		(1,475,840) (39,159)		(2,123,961)	(30.32) % N/A	
•					•	

- Net cost of governmental activities (\$7,559,766 for 2018 and \$7,963,967 for 2017) was financed by general revenue, which is primarily made up of property taxes (\$1,046,344 for 2018 and \$1,021,608 for 2017) and state and federal revenues (\$5,560,790 for 2018 and \$5,522,636 for 2017). In addition, there was \$33,937 and \$16,464 in Sixteenth Section sources for 2018 and 2017, respectively.
- Investment earnings amounted to \$10,852 for 2018 and \$9,767 for 2017.

FINANCIAL ANALYSIS OF THE DISTRICT'S FUNDS

As noted earlier, the District uses fund accounting to ensure and demonstrate compliance with finance-related legal requirements.

Governmental funds. The focus of the District's governmental funds is to provide information on current inflows, outflows and balances of spendable resources. Such information is useful in assessing the District's financing requirements. In particular, unassigned fund balance may serve as a useful measure of the District's net resources available for spending at the end of the fiscal year.

The financial performance of the District as a whole is reflected in its governmental funds. As the District completed the year, its governmental funds reported a combined fund balance of \$4,911,396, a decrease of \$124,332, which includes a decrease in inventory of \$6,863. \$2,385,340 or 49% of the fund balance is unassigned, which represents the residual classification for the General Fund's fund balance that has not been assigned to other funds and that has not been restricted, committed, or assigned to specific purposes within the general fund. The remaining fund balance of \$2,526,056 or 51% is either nonspendable, restricted, committed or assigned to indicate that it is not available for spending except only for the purposes to which it is restricted, committed or assigned.

The General Fund is the principal operating fund of the District. The increase in fund balance in the General Fund for the fiscal year was \$373,286. The fund balance of Other Governmental Funds showed a decrease in the amount of \$497,618, which includes a decrease in reserve for inventory of \$6,863.

BUDGETARY HIGHLIGHTS

During the year, the District revised the annual operating budget. Budget revisions were made to address and correct the original budgets to reflect more accurately the sources and uses of funding for the School District.

A schedule showing the original and final budget amounts compared to the District's actual financial activity for the General Fund is provided in this report as required supplementary information.

CAPITAL ASSETS AND DEBT ADMINISTRATION

Capital Assets. As of June 30, 2018, the District's total capital assets were \$6,935,166, including land, school buildings, building improvements, improvements other than buildings, buses, other school vehicles and furniture and equipment. This amount represents a gross increase of \$85,689 from 2017. Total accumulated depreciation as of June 30, 2018, was \$3,400,333, and total depreciation expense for the year was \$181,695, resulting in total net capital assets of \$3,534,833.

Table 4

Capital Assets, Net of Accumulated Depreciation

	<u>J</u>	une 30, 2018	<u>J</u>	une 30, 2017	Percentag Change	e
Land	\$	118,180	\$	118,180	0.00	%
Buildings		2,400,126		2,469,762	(2.82)	%
Building improvements		68,364		103,293	(33.82)	%
Improvements other than buildings		504,246		513,573	(1.82)	%
Mobile equipment		341,786		316,378	8.03	%
Furniture and equipment		102,131		67,652	50.97	%
Total	\$	3,534,833	\$	3,588,838	(1.50)	%

Additional information on the District's capital assets can be found in Note 5 included in this report.

Debt Administration. At June 30, 2018, the District had \$818,842 in outstanding long-term debt, of which \$47,307 is due within one year. The liability for compensated absences increased \$2,323 from the prior year.

Table 5
Outstanding Long-Term Debt

	J ı	une 30, 2018	Ju	ne 30, 2017	Change	0
Three mill notes payable		765,000		807,000	(5.20)	%
Compensated absences payable		53,842		51,519	4.51	%
Total	\$	818,842	\$	858,519	(4.62)	%

Additional information on the District's long-term debt can be found in Note 6 included in this report.

CURRENT ISSUES

The Union Public School District is financially stable. The District is proud of its community support of the public schools. The District has committed itself to financial excellence for many years.

The District's system of financial planning, budgeting and internal financial controls is well regarded. The District plans to continue its sound fiscal management to meet the challenges of the future.

CONTACTING THE DISTRICT'S FINANCIAL MANAGEMENT

If you have any questions about this report or need additional financial information, contact the Superintendent's Office of the Union Public School District, 417 South Decatur Street, Union, Mississippi 39365.

This page left blank intentionally.

BASIC FINANCIAL STATEMENTS

This page left blank intentionally.

OMON LODDIC SCHOOL DISTRI
Statement of Net Position
June 30, 2018

		Governmental Activities
Assets Cash and cash equivalents Due from other governments Other receivables, net Inventories Prepaid items Restricted assets (Note 4) Non-depreciable capital assets (Note 5) Depreciable capital assets, net (Note 5)		\$ 4,723,235 131,323 3,085 8,013 8,103 489,636 118,180 3,416,653
Total Assets		8,898,228
Deferred Outflows of Resources Deferred outflow - pensions (Note 7) Deferred outflow - OPEB (Note 8)		1,014,596 33,714
Total Deferred Outflows of Resources		1,048,310
Liabilities Accounts payable and accrued liabilities Interest payable on long-term liabilities		451,999 15,085
Long-term liabilities (Due within one year) (Note 6) Capital related liabilities Non-capital related liabilities Net OPEB liability (Note 8) Long-term liabilities (Due beyond one year) (Note 6)		39,000 8,307 33,714
Capital related liabilities Non-capital related liabilities Net OPEB liability (Note 8) Net pension liability (Note 7)		273,000 498,535 757,102 11,786,153
Total Liabilities		13,862,895
Deferred Inflows of Resources Deferred inflows - pensions (Note 7) Deferred inflows - OPEB (Note 8)		282,783 40,800
Total Deferred Inflows of Resources		323,583
Net Position Net investment in capital assets Restricted net position Expendable		3,240,338
School-based activities Debt service Capital Projects Forestry improvements		163,654 92,629 34,555 71,434
Unemployment benefits Non-expendable Sixteenth section Unrestricted		16,942 2,625 (7,862,117)
Total Net Position		\$ (4,239,940)

		Program Revenu	Net (Expense) Revenue and Changes in Net	
		Charges for	Operating Grants and	Position Governmental
Functions / Programs	Expenses	Services	Contributions	Activities
Governmental Activities				<u> </u>
Instruction	\$ 4,464,424	197,326	542,372	(3,724,726)
Support services	2,797,958	500	339,629	(2,457,829)
Non-instructional	428,155	145,690	455,878	173,413
Sixteenth section	6,869	2.2,070	,,,,,,	(6,869)
Pension expense	1,475,840			(1,475,840)
OPEB expense	39,159			(39,159)
Interest on long-term liabilities	28,756			(28,756)
Total Governmental Activities	9,241,161	343,516	1,337,879	(7,559,766)
	General Revenues	l		
	Taxes			
	General pur	oose levies		1,003,446
	Debt purpose			42,898
	Unrestricted gr	ants and contribution	ns	
	State			5,488,547
	Federal		•	72,243
	Unrestricted in	vestment earnings		10,852
	Sixteenth section	on sources		33,937
	Total Gener	al Revenues		6,651,923
	Changes in Net Po	osition		(907,843)
	Net Position - Beg	inning, as previously	y reported	(2,539,640)
	_	justments (Note 10)		(792,457)
	Net Position - Beg	inning - as restated		(3,332,097)
	Net Position - End	ling		\$ (4,239,940)

	Major Funds	_		
	General Fund	Other Governmental Funds	Total Governmental Funds	
Assets				
Cash and cash equivalents (Note 2)	\$ 4,723,235	489,636	5,212,871	
Due from other governments	63,051	68,272	131,323	
Other receivables, net	461		461	
Due from other funds (Note 3)	46,386		46,386	
Inventories		8,013	8,013	
Prepaid items	8,103		8,103	
Total Assets	4,841,236	565,921	5,407,157	
Liabilities and Fund Balances Liabilities				
Accounts payable & accrued liabilities	344,269	107,730	451,999	
Due to other funds (Note 3)		43,762	43,762	
Total Liabilities	344,269	151,492	495,761	
Fund Balances				
Nonspendable				
Inventory		8,013	8,013	
Permanent fund principal		2,625	2,625	
Prepaid items	8,103		8,103	
Restricted				
Debt service		107,714	107,714	
Capital projects		52,060	52,060	
Forestry improvements		71,434	71,434	
Unemployment benefits		16,942	16,942	
Grant activities		155,641	155,641	
Assigned		•	ŕ	
School activities	177,549		177,549	
Facility additions/renovations	1,925,975		1,925,975	
Unassigned	2,385,340		2,385,340	
Total Fund Balances	4,496,967	414,429	4,911,396	
Total Liabilities and Fund Balances	\$ 4,841,236	565,921	5,407,157	

Exhibit C-1

Reconciliation of Governmental Funds Balance Sheet to the Statement of Net Position June 30,2018

		Amount
Total Fund Balance - Governmental Funds		\$ 4,911,396
Amounts reported for governmental activities in the Statement of Net Position are different because:		
Capital assets used in governmental activities are not financial resources and therefore are not reported in the funds:		
Land	118,180	
Buildings	4,223,529	
Building improvements	318,878	
Improvement other than buildings	1,038,941	
Mobile equipment	1,009,982	
Furniture and equipment	225,656	
Accumulated depreciation	(3,400,333)	3,534,833
Some liabilities, including net pension obligations, are not due and payable in the current period and, therefore, are not reported in the funds:		
Net pension liability		(11,786,153)
Deferred outflows and inflows of resources related to pensions are applicable to future periods		
and, therefore, are not reported in the funds:		
Deferred outflows of resources related to pensions	1,014,596	
Deferred inflows of resources related to pensions	(282,783)	731,813
Some liabilities, including net OPEB obligations, are not due and payable in the current period and, therefore, are not reported in the funds:		
Net OPEB liability		(790,816)
Deferred outflows and inflows of resources related to OPEB are applicable to future periods and, therefore, are not reported in the funds:		
Deferred outflows of resources related to OPEB	33,714	
Deferred inflows of resources related to OPEB	(40,800)	(7,086)
Long-term liabilities and related accrued interest are not due and payable in the current period and therefore are not reported in the funds:		
Notes payable	(765,000)	
Compensated absences	(53,842)	
Accrued interest payable	(15,085)	(833,927)
Total Net Position - Governmental Activities		\$ (4,239,940)

Statement of Revenues, Expenditures and Changes in Fund Balances - Governmental Funds For the Year Ended June $30,\,2018$

	Major Funds	Other	Total	
	General	Governmental	Governmental	
	Fund	Funds	Funds	
Revenues				
Local sources	\$ 1,209,812	190,720	1,400,532	
State sources	5,488,547	377,303	5,865,850	
Federal sources	72,243	960,576	1,032,819	
Sixteenth section sources	33,937	180	34,117	
Total Revenues	6,804,539	1,528,779	8,333,318	
Expenditures				
Instruction	4,199,486	622,389	4,821,875	
Support services	2,250,923	769,443	3,020,366	
Noninstructional services		530,104	530,104	
Sixteenth section	5,194	1,675	6,869	
Debt service		•		
Principal (Note 6)		42,000	42,000	
Interest		29,573	29,573	
Total Expenditures	6,455,603	1,995,184	8,450,787	
Excess (Deficiency) of Revenues				
Over (Under) Expenditures	348,936	(466,405)	(117,469)	
Other Financing Sources (Uses)				
Operating transfers in (Note 3)	40,990	16,640	57,630	
Operating transfers out (Note 3)	(16,640)	(40,990)	(57,630)	
Total Other Financing Sources (Uses)	24,350	(24,350)	0	
Net Change in Fund Balances	373,286	(490,755)	(117,469)	
Fund Balances				
July 1, 2017, as previously reported	4,123,681	912,047	5,035,728	
Decrease in reserve for inventory		(6,863)	(6,863)	
June 30, 2018	\$ 4,496,967	414,429	4,911,396	

Exhibit D-1

Reconciliation of the Governmental Funds Statement of Revenues, Expenditures and Changes in Fund Balances to the Statement of Activities For the Year Ended June 30, 2018

		Amount
Net Change in Fund Balance - Governmental Funds		\$ (117,469)
Amounts reported for governmental activities in the Statement of Activities are different because:		
Governmental funds report capital outlay as expenditures. However, in the Statement of Activities, the cost of capital assets is allocated over their estimated useful lives as depreciation expense. In the current period, those amounts are:		
Capital outlay Depreciation expense	132,357 (181,695)	(49,338)
In the Statement of Activities, only the gain/loss on the sale of assets is reported, while in the governmental funds, the proceeds from the sale increases financial resources. Thus, the change in net position differs from the change in fund balance by the cost of the asset sold.		(4,667)
The issuance of long-term debt provides current financial resources to governmental funds, while the repayment of the principal of long-term debt consumes the current financial resources of governmental funds. Neither transaction, however, has any effect on net position. Also, governmental funds report the effect of premiums, discounts and the difference between the carrying value of refunded debt and the acquisition cost of refunded debt when debt is first issued. These amounts are deferred and amortized in the statement of activities:		
Payments of debt principal Accrued interest payable	42,000 817	42,817
Some items relating to pensions and reported in the statement of activities do not provide or require the use of current financial resources and therefore are not reported as revenues/expenditures in the governmental funds. These activities include:		·
Pension expense Contributions made subsequent to the measurement date	(1,475,840) 711,285	(764,555)
Some items relating to OPEB and reported in the statement of activities do not provide or require the use of current financial resources and therefore are not reported as revenues/expenditures in the governmental funds. These activities include:		1.
OPEB expense Contributions made subsequent to the measurement date	(39,159) 33,714	(5,445)
Some items reported in the Statement of Activities do not provide or require the use of current financial resources and therefore are not reported as revenues/expenditures in the governmental funds. These activities include:		
Change in compensated absences Change in inventory reserve	(2,323) (6,863)	(9,186)
Changes in Net Position of Governmental Activities		\$ (907,843)

The notes to the financial statements are an integral part of this statement.

	Private-Purpose Trust Funds	Agency Funds
Assets		
Cash and cash equivalents (Note 2)	\$ 8,013	71,355
Total Assets	8,013	71,355
Liabilities		
Accounts payable and accrued liabilities		6,716
Due to other funds (Note 3)		2,624
Due to student clubs	<u></u>	62,015
Total Liabilities		71,355
Net Position		
Reserved for endowments	8,013	
Total Net Position	\$ 8,013_	

UNION PUBLIC SCHOOL DISTRICT Statement of Changes in Fiduciary Net Position For the Year Ended June 30, 2018

Exhibit F

	Private-Purpose Trust Funds
Additions	<u>\$</u>
Deductions	0
Changes in Net Position	0
Net Position July 1, 2017	8,013
June 30, 2018	\$ 8,013

UNION PUBLIC SCHOOL DISTRICT Notes to the Financial Statements For Year Ended June 30, 2018

Note 1 - Summary of Significant Accounting Policies

The accompanying financial statements of the school district have been prepared in conformity with generally accepted accounting principles (GAAP) as prescribed by the Governmental Accounting Standards Board (GASB). GASB is the accepted standard-setting body for governmental accounting and financial reporting principles. The most significant of the school district's accounting policies are described below.

A. Financial Reporting Entity

As defined by accounting principles generally accepted in the United States of America, the school district is considered an "other stand-alone government." The school district is a related organization of, but not a component unit of, the city of Union since the governing authority of the city selects a majority of the school district's board but does not have financial accountability for the school district.

For financial reporting purposes, the School District has included all funds and organizations. The District has also considered all potential component units for which it is financially accountable and other organizations for which the nature and significance of their relationship with the District are such that exclusion would cause the District's financial statements to be misleading or incomplete. The Governmental Accounting Standards Board has set forth criteria to be considered in determining financial accountability. These criteria include appointing a voting majority of an organization's governing body and (1) the ability of the District to impose its will on that organization or (2) the potential for the organization to provide specific benefits to or impose specific financial burdens on the District.

B. Government-wide and Fund Financial Statements

Government-wide Financial Statements – The Statement of Net Position and the Statement of Activities report information on all of the non-fiduciary activities of the District. For the most part, the effect of inter-fund activity has been removed from these statements. Governmental activities, which normally are supported by tax and intergovernmental revenues, are reported separately from business type activities, which rely to a significant extent on fees and charges for support.

The Statement of Net Position presents the District's non-fiduciary assets, deferred outflows, liabilities, and deferred inflows with the difference reported as net position. Net position is reported in three categories:

- Net investment in capital assets consists of capital assets, net of accumulated depreciation, and reduced by outstanding balances of bonds, notes and other debt attributable to the acquisition, construction or improvement of those assets.
- Restricted net position results when constraints placed on net position use are either externally imposed or imposed by law through constitutional provisions or enabling legislation.
- Unrestricted net position consists of net position not meeting the definition of the two preceding categories.
 Unrestricted net position often has constraints on resources imposed by management which can be removed or modified.

The Statement of Activities demonstrates the degree to which the direct expenses of a given function, or segment, are offset by program revenues. Direct expenses are those clearly identifiable with a specific function. Program revenues include 1) charges to customers or applicants who purchase, use, or directly benefit from goods, services, or privileges provided by a given function and 2) grants, contributions and interest restricted to meeting the operational or capital requirements of a particular function. Property taxes and other items not included among program revenues are reported instead as general revenues.

Fund Financial Statements - Separate financial statements are provided for governmental, and fiduciary funds, even though the latter are excluded from the government-wide financial statements. Major individual governmental funds are reported in separate columns in the fund financial statements. All remaining governmental funds are aggregated and reported as other governmental funds.

The school district reports the following major governmental funds:

Notes to the Financial Statements For Year Ended June 30, 2018

General Fund - This is the school district's primary operating fund. The general fund is used to account for and report all financial resources not accounted for and reported in another fund.

All other governmental funds not meeting the criteria established for major funds are presented in the other governmental column of the fund financial statements.

The District's fiduciary funds include the following:

Payroll Clearing Fund - This fund is used as a clearing account for payroll and payroll related transactions.

Accounts Payable Clearing - This fund is used as a clearing account for non-payroll transactions.

Student Club Accounts - These funds are used to account for the transaction of student clubs.

Scholarship Fund – This fund is used to account for the scholarships paid to students.

Additionally, the school district reports the following fund types:

GOVERNMENTAL FUNDS

<u>Special Revenue Funds</u> - Special Revenue Funds are used to account for and report the proceeds of specific revenue sources that are restricted or committed to expenditure for specified purposes other than debt service or capital projects.

<u>Capital Projects Funds</u> - Capital Projects Funds are used to account for and report financial resources that are restricted, committed, or assigned to expenditure for capital outlays, including the acquisition or construction of capital facilities and other capital assets.

<u>Debt Service Funds</u> - Debt Service Funds are used to account for and report financial resources that are restricted, committed, or assigned to expenditure for principal and interest.

<u>Permanent Funds</u> - Permanent Funds are used to account for and report resources that are restricted to the extent that only earnings, and not the principal, may be used for purposes that support the district's programs.

PROPRIETARY FUNDS

<u>Enterprise Funds</u> – These funds are used to account for those operations that are financed and operated in a manner similar to private business enterprises or where the school district has decided that periodic determination of revenues earned, expenses incurred and/or net income is necessary for management accountability.

FIDUCIARY FUNDS

<u>Private-purpose Trust Funds</u> - Private-purpose trust funds are used to report all trust arrangements, other than those properly reported elsewhere, in which the principal and income benefit individuals, private organizations or other governments.

<u>Agency Funds</u> - Agency Funds are used to report resources held by the district in a purely custodial capacity (assets equal liabilities) and do not involve measurement of results of operations.

C. Measurement Focus, Basis of Accounting, and Financial Statement Presentation

In the government-wide Statement of Net Position and Statement of Activities, governmental activities are presented using the economic resources measurement focus and the accrual basis of accounting, as are the Fiduciary Fund financial statements. Revenues are recorded when earned, and expenses are recorded when a liability is incurred or economic asset used, regardless of the timing of the related cash flows. Grants and similar items are recognized as revenue as soon as all eligibility requirements imposed by the provider have been met.

Governmental fund financial statements are reported using the current financial resources measurement focus and the

Notes to the Financial Statements For Year Ended June 30, 2018

modified accrual basis of accounting. Revenues are recognized as soon as they are both measurable and available. Measurable means knowing or being able to reasonably estimate the amount. Revenues are considered to be available when they are collectible within the current period or soon enough thereafter to pay liabilities of the current period. For this purpose, the government considers revenues to be available if they are collected within 60 days after year end. Expenditures (including capital outlay) are recorded when the related fund liability is incurred, as under accrual accounting. However, debt service expenditures, as well as expenditures related to compensated absences and judgments, are recorded only when payment is due.

Federal grants and assistance awards made on the basis of entitlement periods are recorded as receivables and revenues when entitlement occurs. Federal reimbursement type grants are recorded as revenues when the related expenditures are recognized. Use of grant resources is conditioned upon compliance with terms of the grant agreements and applicable federal regulations, which include subjecting grants to financial and compliance audits.

Property taxes, intergovernmental revenues (shared revenues, grants and reimbursements from other governments) and interest associated with the current fiscal period are all considered to be susceptible to accrual.

Ad valorem property taxes are levied by the governing authority of the county on behalf of the school district based upon an order adopted by the school board of the school district requesting an ad valorem tax effort in dollars. Since the taxes are not levied and collected by the school district, the revenues to be generated by the annual levies are not recognized until the taxes are actually collected by the tax levying authority.

Capital asset acquisitions are reported as expenditures in governmental funds. Proceeds of general long-term debt and acquisitions under capital leases are reported as other financing sources.

Under the terms of grant agreements, the District funds certain programs by a combination of specific cost-reimbursement grants and general revenues. Thus, when program expenses are incurred, there is both restricted and unrestricted net position available to finance the program. It is the District's policy to first apply cost-reimbursement grant resources to such programs and then general revenues.

The effect of inter-fund activity has been eliminated from the government-wide statements.

Revenues from the Mississippi Adequate Education Program are appropriated on a fiscal year basis and are recorded at the time the revenues are received from the State of Mississippi.

The account classifications used in the financial statements conform to the broad classifications recommended in *Governmental Accounting, Auditing, and Financial Reporting,* issued in 2012 by the Government Finance Officers Association and are consistent with the broad classifications recommended in *Financial Accounting for Local and State School Systems, 2014,* issued by the U.S. Department of Education.

D. Encumbrances

An encumbrance system is maintained to account for commitments or assignments resulting from approved purchase orders, work orders and contracts. However, the school district attempts to liquidate all encumbrances at year-end. Encumbrances outstanding at year-end are not reported within committed or assigned fund balances.

E. Assets, liabilities, deferred outflows/inflows, and net position/fund balances

1. Cash, Cash equivalents and Investments

Cash and cash equivalents

The district's cash and cash equivalents are considered to be cash on hand, demand deposits, and short-term investments with original maturities of three months or less from the date of acquisition. The school district deposits excess funds in the financial institutions selected by the school board. State statutes specify how these depositories are to be selected.

UNION PUBLIC SCHOOL DISTRICT Notes to the Financial Statements For Year Ended June 30, 2018

Investments

The school district can invest its excess funds, as permitted by Section 29-3-113, Miss. Code Ann. (1972), in interest-bearing deposits or other obligations of the types described in Section 27-105-33, Miss. Code Ann. (1972), or in any other type investment in which any other agency, instrumentality or subdivision of the State of Mississippi may invest, except that 100% of said funds are authorized to be so invested.

For accounting purposes, certificates of deposit are classified as investments if they have an original maturity greater than three months when acquired.

Investments for the district are reported at fair market value.

2. Receivables and payables

Activities between funds that are representative of lending/borrowing arrangements outstanding at the end of the fiscal year are referred to as either "due to/from other funds" (i.e., the current portion of inter-fund loans) or "advances to/from other funds" (i.e. the non-current portion of inter-fund loans). All other outstanding balances between funds are reported as "due to/from other funds."

Advances between funds, as reported in the fund financial statements, are offset by a fund balance reserve account in applicable governmental funds to indicate that they are not available for appropriation and are not expendable available financial resources.

3. Due from Other Governments

Due from other governments represents amounts due from the State of Mississippi and various grants and reimbursements from other governments.

Inventories and Prepaid Items

Donated commodities are received from the USDA and are valued at USDA cost. Other inventories are valued at cost (calculated on the first-in, first-out basis). The costs of governmental fund type inventories are reported as expenditures when purchased.

Certain payments to vendors reflect costs applicable to future accounting periods and are recorded as prepaid items in both the government-wide and governmental fund financial statements.

Restricted Assets

Certain resources set aside for repayment of debt are classified as restricted assets on the Statement of Net Position because their use is limited by applicable debt statutes, e.g. Qualified School Construction Bond sinking funds. Also, the nonexpendable portion of the Permanent Fund, if applicable, is classified as restricted assets because the 16th Section Principal fund is not available for use by the district except as provided for under state statute for loans from this fund.

6. Capital Assets

Capital assets include land, improvements to land, easements, water rights, timber rights, buildings, building improvements, vehicles, machinery, equipment, works of art and historical treasures, infrastructure, and all other tangible or intangible assets that are used in operations and that have initial useful lives extending beyond a single reporting period. Capital assets are reported in the applicable governmental or business type activities columns in the government-wide Statement of Net Position. Capital assets are recorded at historical cost or estimated historical cost based on appraisals or deflated current replacement cost... Donated capital assets are recorded at estimated fair market value at the date of donation. The costs of normal maintenance and repair that do not add to the value of the asset or materially extend asset lives are not capitalized. Capital assets are defined by the District as assets with an initial, individual cost in excess of the thresholds in the table below.

UNION PUBLIC SCHOOL DISTRICT Notes to the Financial Statements For Year Ended June 30, 2018

Capital acquisition and construction are reflected as expenditures in the Governmental Fund statements and the related assets are reported as capital assets in the governmental activities column in the government-wide financial statements.

Depreciation is calculated on the straight-line basis for all assets, except land.

The following schedule details the capitalization thresholds:

	Capitalization Policy		Estimated Useful Life	
Land Buildings Building improvements	\$	0 50,000 25,000	0 40 years 20 years	
Improvements other than buildings Mobile equipment Furniture and equipment		25,000 25,000 5,000 5,000	20 years 5-10 years 3-7 years	

7. Deferred outflows/inflows of resources

In addition to assets, the statement of financial position will sometimes report a separate section for deferred outflows of resources. This separate financial statement element, deferred outflows of resources, represents a consumption of net position that applies to a future period(s) and so will not be recognized as an outflow of resources (expense/expenditure) until then. The deferred outflows are directly related to pension reporting and OPEB reporting.

In addition to liabilities, the statement of financial position will sometimes report a separate section for deferred inflows of resources. This separate financial statement element, deferred inflows of resources, represents an acquisition of net position that applies to a future period(s) and so will not be recognized as an inflow of resources (revenue) until that time. The deferred inflows are directly related to pension reporting and OPEB reporting.

8. Compensated Absences

Employees of the school district accumulate sick leave at a minimum amount as required by state law. A greater amount may be provided by school district policy provided that it does not exceed the provisions for leave as provided in Sections 25-3-93 and 25-3-95. Some employees are allowed personal leave and/or vacation leave in accordance with school district policy. The district pays for unused leave for employees as required by Section 37-7-307(5), Miss. Code Ann. (1972).

The liability for these compensated absences is recorded as a long-term liability in the government-wide statements. The current portion of this liability is estimated based on historical trends. In the fund financial statements, governmental funds report the liability for compensated absences from expendable available financial resources only if the payable has matured, for example, an employee retires.

9. Long-term Liabilities

In the government-wide financial statements, outstanding debt is reported as liabilities.

10. Pensions

For purposes of measuring the net pension liability, deferred outflows of resources and deferred inflows of resources related to pensions, and pension expense, information about the fiduciary net position of the Public Employees' Retirement System (PERS) and additions to/deductions from PERS' fiduciary net position have been determined on the same basis as they are reported by PERS. For this purpose, the benefit payments (including refunds of employee contributions) are recognized when due and payable in accordance with the benefit terms. Investments are reported at fair value.

Notes to the Financial Statements For Year Ended June 30, 2018

11. Postemployment Benefits Other than Pensions (OPEB)

For purposes of measuring the net OPEB liability, deferred outflows of resources and deferred inflows of resources related to OPEB, and OPEB expense, information about the fiduciary net position of the State and School Employees' Life and Health Plan (OPEB Plan) and additions to/deductions from the OPEB Plan's fiduciary net position have been determined on the same basis as they are reported by the OPEB Plan. Fiduciary net position was zero as of the measurement date of June 30, 2017. For this purpose, the OPEB Plan recognizes benefit payments when due and payable in accordance with the benefit terms.

Fund Balances

Fund balance for governmental funds is reported in classifications that comprise a hierarchy based primarily on the extent to which the government is bound to honor constraints on the specific purposes for which amounts in those funds can be spent.

Governmental fund balance is classified as nonspendable, restricted, committed, assigned or unassigned. Following are descriptions of fund classifications used by the district:

Nonspendable fund balance includes items that cannot be spent. This includes activity that is not in a spendable form (inventories, prepaid amounts, long-term portion of loans/notes receivable, or property held for resale unless the proceeds are restricted, committed, or assigned) and activity that is legally or contractually required to remain intact, such as a principal balance in a permanent fund.

Restricted fund balance includes amounts that have constraints placed upon the use of the resources either by an external party or imposed by law through a constitutional provision or enabling legislation.

Committed fund balance includes amounts that can be used only for the specific purposes pursuant to constraints imposed by a formal action of the School Board, the District's highest level of decision-making authority. This formal action is documented in the board minutes of the school board. Currently there is no committed fund balance for this school district.

Assigned fund balance includes amounts that are constrained by the District's intent to be used for a specific purpose, but are neither restricted nor committed. For governmental funds, other than the general fund, this is the residual amount within the fund that is not restricted or committed. Assignments of fund balance are created by the superintendent of education and/or the business manager pursuant to authorization established by the school board.

Unassigned fund balance is the residual classification for the general fund. This classification represents fund balance that has not been assigned to other funds and that has not been restricted, committed, or assigned to specific purposes within the general fund. The general fund should be the only fund that reports a positive unassigned fund balance amount. In other governmental funds, it may be necessary to report a negative unassigned fund balance.

When an expenditure/expense is incurred for purposes for which both restricted and unrestricted (committed, assigned, or unassigned) resources are available, it is the District's general policy to use restricted resources first. When expenditures/expenses are incurred for purposes for which unrestricted (committed, assigned, and unassigned) resources are available, and amounts in any of these unrestricted classifications could be used, it is the District's general policy to spend committed resources first, followed by assigned amounts, and then unassigned amounts.

It is the policy of the Union Public School District to maintain a minimum fund balance in the General Fund that is not less than 10% of the total revenues.

Note 2 - Cash and Cash Equivalents

The district follows the practice of aggregating the cash assets of various funds to maximize cash management efficiency and returns. Restrictions on deposits are imposed by statutes as follows:

Deposits. The school board must advertise and accept bids for depositories no less than once every three years as required by Section

Notes to the Financial Statements For Year Ended June 30, 2018

37-7-333, Miss. Code Ann. (1972). The collateral pledged for the school district's deposits in financial institutions is held in the name of the State Treasurer under a program established by the Mississippi State Legislature and is governed by Section 27-105-5, Miss. Code Ann. (1972). Under this program, the entity's funds are protected through a collateral pool administered by the State Treasurer. Financial institutions holding deposits of public funds must pledge securities as collateral against those deposits. In the event of failure of a financial institution, securities pledged by that institution would be liquidated by the State Treasurer to replace the public deposits not covered by the Federal Deposit Insurance Corporation.

The carrying amount of the school district's deposits with financial institutions reported in the governmental funds and fiduciary funds was \$5,212,871 and \$79,368, respectively. The carrying amount of deposits reported in the government-wide financial statements was \$4,723,235.

Custodial Credit Risk - Deposits. Custodial credit risk is defined as the risk that, in the event of the failure of a financial institution, the district will not be able to recover deposits or collateral securities that are in the possession of an outside party. The district does not have a deposit policy for custodial credit risk. In the event of failure of a financial institution, securities pledged by that institution would be liquidated by the State Treasurer to replace the public deposits not covered by the Federal Deposit Insurance Corporation. Deposits above FDIC coverage are collateralized by the pledging financial institution's trust department or agent in the name of the Mississippi State Treasurer on behalf of the district.

Note 3 - Inter-fund Receivables, Payables and Transfers

The following is a summary of inter-fund transactions and balances:

A. Due From/To Other Funds

Receivable Fund	Payable Fund	Amount
General Fund	Other governmental funds	\$ 43,762
	Fiduciary funds	 2,624
Total		\$ 46,386

The purpose of the inter-fund loans was to eliminate deficit cash balances in certain federal programs as part of the normal year end closing adjustments.

B. Inter-fund Transfers

Transfers Out	Transfers In	Amount
General Fund	Other Governmental Funds	\$ 16,640
Other governmental funds	General Fund	 40,990
Total		\$ 57,630

The transfer out of the General Fund was for the purpose of funding the vocational program in the Other Governmental Funds. The transfer from Other Governmental Funds to the General Fund was for indirect cost.

Note 4 - Restricted Assets

The restricted assets represent the cash balance totaling \$489,636 of certain funds including the Sixteenth Section Principal Fund (Permanent Fund) and the cash on hand for capital related debt which is legally restricted and may not be used for purposes that support the district's program.

Note 5 – Capital Assets

The following is a summary of changes in capital assets for governmental activities:

	Balance		~		Balance
	7/1/2017	Increases	Decreases	Adjustments	6/30/2018
Governmental Activities:					
Non-depreciable capital assets:					
Land	\$ 118,180				118,180
Total non-depreciable capital assets	118,180	0	0	0	118,180
Depreciable capital assets:					
Buildings	4,223,529				4,223,529
Building improvements	318,878				318,878
Improvements other than buildings	1,038,941				1,038,941
Mobile equipment	985,290	71,360	(46,668)		1,009,982
Furniture and equipment	164,659	60,997	,		225,656
Total depreciable capital assets	6,731,297	132,357	(46,668)	0	6,816,986
Less accumulated depreciation for:					
Buildings	1,753,767	69,636			1,823,403
Building improvements	215,585	25,139		9,790	250,514
Improvements other than buildings	525,368	25,416		(16,089)	534,695
Mobile equipment	668,912	39,291	(42,001)	1,994	668,196
Furniture and equipment	97,007	22,213	` , ,	4,305	123,525
Total accumulated depreciation	3,260,639	181,695	(42,001)	0	3,400,333
Total depreciable capital assets, net	3,470,658	(49,338)	(4,667)	0	3,416,653
Governmental activities capital assets, net	\$ 3,588,838	(49,338)	(4,667)	0	3,534,833

Depreciation expense was charged to the following governmental functions:

		Amount
Governmental activities:		
Instruction	\$	89,548
Support services	•	78,359
Non-instructional		13,788
Total depreciation expense - Governmental activities	\$	181,695

Note 6 - Long-term Liabilities

The following is a summary of changes in long-term liabilities and other obligations for governmental activities:

			Balance 7/1/2017	Additions	Reductions	Balance 6/30/2018	Amounts due within one year
A.	Three mill notes payable		\$ 807,000		42,000	765,000	43,000
B.	Compensated absences payable		51,519	2,323		53,842	4,307
	Total	* * * * * * * * * * * * * * * * * * * *	\$ 858,519	2,323	\$ 42,000	818,842	47,307

A. Three mill notes payable

Debt currently outstanding is as follows:

	Interest			Amount	Amount
Description	Rate	Issue Date	Maturity Date	Issued	Outstanding
1. Limited Tax Notes, Series 2016-A	3.77%	12/19/2016	12/19/2031	\$ 457,000	453,000
2. Limited Tax Notes, Series 2016-B	3.67%	12/19/2016	12/19/2024	350,000	312,000
Total				\$ 807,000	765,000

The following is a schedule by years of the total payments due on this debt:

1. Three mill notes payable issue of Series 2016-A:

Year Ending			
June 30	Principal	Interest	Total
2019	\$ 4,000	17,078	21,078
2020	3,000	16,927	19,927
2021	3,000	16,814	19,814
2022	3,000	16,701	19,701
2023	4,000	16,588	20,588
2024 - 2028	177,000	75,098	252,098
2029 - 2032	259,000	24,845	283,845
Total	\$ 453,000	184,051	637,051

This non-capital related debt will be retired from the 2016 Series A Note Retirement Fund (Debt Service Fund).

2. Three mill notes payable issue of Series 2016-B:

Year Ending				
June 30		Principal	Interest	Total
2019	\$	39,000	11,450	50,450
2020		41,000	10,019	51,019
2021		43,000	8,515	51,515
2022		45,000	6,936	51,936
2023		46,000	5,285	51,285
2024 - 2025		98,000	5,432	103,432
Total	\$.	312,000	47,637	359,637

This capital related debt will be retired from the 2016 Series B Note Retirement Fund (Debt Service Fund).

Total three mill notes payable payments for all issues:

Year Ending			
June 30	Principal	Interest	Total
2019	\$ 43,000	28,528	71,528
2020	44,000	26,946	70,946
2021	46,000	25,329	71,329
2022	48,000	23,637	71,637
2023	50,000	21,873	71,873
2024 - 2028	275,000	80,530	355,530
2029 - 2032	 259,000	24,845	283,845
Total	\$ 765,000	231,688	996,688

This debt is partially secured by an irrevocable pledge of building and bus revenues (\$30,975) the district receives from the State of Mississippi pursuant to the Education Enhancement Funds authorization. Section 37-61-33, Miss. Code of Ann. (1972).

B. Compensated absences payable

As more fully explained in Note 1(E)(8), compensated absences payable is adjusted on an annual basis as required by Section 37-7-307(5), Miss. Code Ann. (1972). Compensated absences will be paid from the fund from which the employees' salaries were paid.

Note 7 - Defined Benefit Pension Plan

General Information about the Pension Plan

Plan Description. The school district contributes to the Public Employees' Retirement System of Mississippi (PERS), a cost-sharing multiple-employer defined benefit pension plan. PERS provides retirement and disability benefits, annual cost-of-living adjustments, and death benefits to plan members and beneficiaries. Plan provisions and the Board of Trustees' authority to determine contribution rates are established by Miss. Code Ann. Section 25-11-1 et seq., (1972, as amended) and may be amended only by the Mississippi Legislature. PERS issues a publicly available financial report that includes financial statements and required supplementary information. That report may be obtained by writing to Public Employees' Retirement System of Mississippi, PERS Building, 429 Mississippi Street, Jackson, MS 39201 or by calling (601) 359-3589 or 1-800-444-PERS.

Benefits provided. Membership in PERS is a condition of employment granted upon hiring for qualifying employees and officials of the State of Mississippi, state universities, community and junior colleges, and teachers and employees of the public school districts. For those persons employed by political subdivisions and instrumentalities of the State of Mississippi, membership is contingent upon approval of the entity's participation in PERS by the PERS' Board of Trustees. If approved, membership for the entity's employees is a condition of employment and eligibility is granted to those who qualify upon hiring. Participating members who are vested and retire at or after age 60 or those who retire regardless of age with at least 30 years of creditable service (25 years of creditable service for employees who became members of PERS before July 1, 2011) are entitled, upon application, to an annual retirement allowance payable monthly for life in an amount equal to 2.0 percent of their average compensation for each year of creditable service up to and including 30 years (25 years for those who became members of PERS before July 1, 2011), plus 2.5 percent for each additional year of creditable service with an actuarial reduction in the benefit for each year of creditable service below 30 years or the number of years in age that the member is below 65, whichever is less. Average compensation is the average of the employee's earnings during the four highest compensated years of creditable service. Benefits vest upon completion of eight years of membership service (four years of membership service for those who became members of PERS before July 1, 2007). PERS also provides certain death and disability benefits. A Cost-of-Living Adjustment (COLA) payment is made to eligible retirees and beneficiaries. The COLA is equal to 3.0 percent of the annual retirement allowance for each full fiscal year of retirement up to the year in which the retired member reaches age 60 (55 for those who became members of PERS before July 1, 2011), with 3.0 percent compounded for each fiscal year thereafter.

Notes to the Financial Statements For Year Ended June 30, 2018

Contributions. PERS members are required to contribute 9.00% of their annual covered salary, and the school district is required to contribute at an actuarially determined rate. The employer's rate as of June 30, 2018 was 15.75% of annual covered payroll. Plan provisions and the Board of Trustees' authority to determine contribution rates are established by Section 25-11-1 of the Mississippi Code of 1972, as amended, and may be amended only by the Mississippi Legislature. The school district's contributions to PERS for the fiscal years ending June 30, 2018, 2017 and 2016 were \$711,285, \$716,363 and \$716,206, respectively, which equaled the required contributions for each year.

Pension Liabilities, Pension Expense, and Deferred Outflows of Resources and Deferred Inflows of Resources Related to Pensions

At June 30, 2018, the school district reported a liability of \$11,786,153 for its proportionate share of the net pension liability. The net pension liability was measured as of June 30, 2017, and the total pension liability used to calculate the net pension liability was determined by an actuarial valuation as of that date. The District's proportion of the net pension liability was based on a projection of the school district's long-term share of contribution to the pension plan relative to projected contributions of all participating entities, actuarially determined. The school district's proportionate share used to calculate the June 30, 2018 net pension liability was .070901 percent, which was based on a measurement date of June 30, 2017. This was a decrease of .000182 percent from its proportionate share used to calculate the June 30, 2017 net pension liability, which was based on a measurement date of June 30, 2016.

For the year ended June 30, 2018, the District recognized pension expense of \$1,475,840. At June 30, 2018 the District reported deferred outflows of resources and deferred inflows of resources related to pensions from the following sources:

		Deferred Outflows of Resources	Deferred Inflows of Resources
Differences between expected and actual	-		
experience	\$	119,083	\$ 60,481
Net difference between projected and actual			
earnings on pension plan investments		0	121,060
Changes of assumptions		184,228	14,124
Changes in proportion and differences between			
District contributions and proportionate share of			
contributions		0	87,118
District contributions subsequent to the			
measurement date		711,285	0
Total	\$	1,014,596	\$ 282,783

\$711,285 reported as deferred outflows of resources related to pensions resulting from school district contributions subsequent to the measurement date will be recognized as a reduction to the net pension liability in the year ended June 30, 2019. Other amounts reported as deferred outflows of resources and deferred inflows of resources related to pensions will be recognized in pension expense as follows:

Year Ending Jui	ne 30:	
2019	\$	31,108
2020		31,108
2021		(11,422)
2022		(30,266)

Actuarial assumptions. The total pension liability in the June 30, 2017 actuarial valuation was determined using the following actuarial assumptions, applied to all periods included in the measurement:

Inflation	3.00 percent
Salary increases	3.25-18.50 percent, including inflation
Investment rate of return	7.75 percent, net of pension plan investment expense, including inflation

Notes to the Financial Statements For Year Ended June 30, 2018

Mortality rates were based on the RP-2014 Healthy Annuitant Blue Collar Table Projected with Scale BB to 2022, with males rates set forward one year.

The actuarial assumptions used in the June 30, 2017 valuation were based on the results of an actuarial experience study for the period July 1, 2012 to June 30, 2016. The experience report is dated April 18, 2017.

The long-term expected rate of return on pension plan investments was determined using a log-normal distribution analysis in which best-estimate ranges of expected future real rates of return (expected nominal returns, net of pension plan investment expense and the assumed rate of inflation) are developed for each major asset class. These ranges are combined to produce the long-term expected rate of return by weighting the expected future real rates of return by the target asset allocation percentage and by adding expected inflation. The target asset allocation and best estimates of arithmetic real rates of return for each major asset class are summarized in the following table:

Asset Class	Target Allocation		Long-Term Expected Real Rate of Return	
U.S. Broad	27.00	%	4.60	%
International Equity	18.00		4.50	
Emerging Markets Equity	4.00		4.75	
Global	12.00		4.75	
Fixed Income	18.00		0.75	
Real Estate	10.00		3.50	
Private Equity	8.00		5.10	
Emerging Debt	2.00		2.25	
Cash	1.00		0.00	
Total	100	%		

Discount rate. The discount rate used to measure the total pension liability was 7.75 percent. The projection of cash flows used to determine the discount rate assumed that plan member contributions will be made at the current contribution rate and that Employer contributions will be made at the current employer contribution rate. Based on those assumptions, the pension plan's fiduciary net position was projected to be available to make all projected future benefit payments of current plan members. Therefore, the long-term expected rate of return on pension plan investments was applied to all periods of projected benefit payments to determine the total pension liability.

Sensitivity of the District's proportionate share of the net pension liability to changes in the discount rate. The following table presents the District's proportionate share of the net pension liability calculated using the discount rate of 7.75%, as well as what the District's proportionate share of the net pension liability would be if it were calculated using a discount rate that is 1-percentage-point lower (6.75%) or 1-percentage-point higher (8.75%) than the current rate:

		Current		
	1% Decrease (6.75%)	Discount Rate (7.75%)	1% Increase (8.75%)	
District's proportionate share of	 	 <u> </u>	 	
the net pension liability	\$ 15,548,326	\$ 11,786,153	\$ 8,737,451	

Pension plan fiduciary net position. Detailed information about the pension plan's fiduciary net position is available in the separately issued PERS financial report.

Note 8 – Other Postemployment Benefits (OPEB)

General Information about the OPEB Plan.

Plan description. State law mandates that all state, public education, library, junior and community college and retiring employees be offered health and life benefit coverage through the State and School Employees' Life and Health Insurance Plan (the Plan). The Plan was established by Section 25-15-3 et seq., Mississippi Code Ann. (1972), which may be amended only by the State Legislature. The State and School Employees' Health Insurance Management Board (the Board) administers the Plan. The Board has the sole legal authority to promulgate rules and regulations governing the operations of the Plan within the confines of the law governing the

Notes to the Financial Statements For Year Ended June 30, 2018

Plan. The Plan is self-insured and is financed through premiums collected from employers, employees, retirees and COBRA participants. The Plan provides for Other Postemployment Benefits (OPEB) as a multiple-employer defined benefit OPEB plan. A trust was created June 28, 2018 for the OPEB Plan and, while no trust was in place for the June 30, 2017 plan year-end, for purposes of comparability for future periods, terminology used herein is based on the plan being a cost-sharing multiple-employer defined benefit OPEB plan. The plan does not issue a stand-alone financial report.

Benefits provided.

The Plan was formed by the State Legislature to provide group health and life benefits to full-time active and retired employees of the State, agencies, universities, community/junior colleges, public school districts and public libraries. In addition, the spouse and/or children of covered employees and retirees, as well as surviving spouses and COBRA participants, may be eligible for health insurance coverage under the Plan. Benefits of the OPEB Plan consist of an implicit rate subsidy, which is essentially the difference between the average cost of providing health care benefits to retirees under age 65 and the average cost of providing health care benefits to all participants when premiums paid by retirees are not age adjusted. Employees' premiums are funded primarily by their employers. Retirees must pay their own premiums, as do active employees for spouse and dependent medical coverage. The Board has the sole authority for setting life and health insurance premiums for the Plan. Per Section 12-15-15 (10) Mississippi Code Ann. (1972), a retired employee electing to purchase retiree life and health insurance must pay the full cost of such insurance premium. If the Board determined actuarially that the premium paid by the participating retirees adversely affects the overall cost of the Plan to the State, then the Board may impose a premium surcharge, not to exceed 15%, upon such participating retired employees who are under the age for Medicare eligibility and who are initially employed before January 1, 2006. For participating retired employees who are under the age for Medicare eligibility and who are initially employed on or after January 1, 2006, the Board may impose a premium surcharge in an amount the Board determined actuarially to cover the full cost of insurance. The Plan offers a Base option and a Select option for health benefits for non-Medicare participants. The Plan includes a separate coverage level for Medicare eligible retirees, Medicare Eligible surviving spouses, and Medicare eligible dependents of retirees and surviving spouses.

Contributions.

The Board has the sole authority for setting life and health insurance premiums for the Plan. The required premiums vary based on the plan selected and the type of participant. Employers pay no premiums for retirees while employees' premiums are funded primarily by their employer. Contributions to the OPEB plan from the District were \$33,714 for the year ended June 30, 2018.

OPEB Liabilities, OPEB Expense, and Deferred Outflows of Resources and Deferred Inflows of Resources related to OPEB

At June 30, 2018, the District reported a liability of \$790,816 for its proportionate share of the net OPEB liability. The net OPEB liability was measured as of June 30, 2017, and the total OPEB liability used to calculate the net OPEB liability was determined by an actuarial valuation as of that date. The basis for the District's proportion is determined by comparing the employer's average monthly employees participating in the Plan with the total average employees participating in the Plan in the fiscal year of all employers. The allocation was utilized because the level of premiums contributed by each employer is the same for any employee regardless of plan participation elections made by the employee. At the measurement date of June 30, 2017, the District's proportion was .10079109 percent. This was a decrease of .00007650 percent from the proportionate share as of the measurement date of June 30, 2016.

For the year ended June 30, 2018, the District recognized OPEB expense of \$39,159. At June 30, 2018, the District reported deferred outflows of resources and deferred inflows of resources related to OPEB from the following sources:

	Deferred Outflows of Resources		Deferred Inflows of Resources
_			
\$	0	\$	0
	0		40,268
	4		
	0		0
	\$	of Resources	of Resources

Notes to the Financial Statements For Year Ended June 30, 2018

	Deferred Outflows of Resources	D	Deferred Inflows of Resources		
Changes in proportion and differences between					
District contributions and proportionate share of contributions	0		532		
District contributions subsequent to the					
measurement date	33,714		0		
Total	\$ 33,714	\$	40,800		

\$33,714 reported as deferred outflows of resources related to OPEB resulting from school district contributions subsequent to the measurement date will be recognized as a reduction to the net OPEB liability in the year ended June 30, 2019. Other amounts reported as deferred outflows of resources and deferred inflows of resources related to OPEB will be recognized in OPEB expense as follows:

Year Ending June 30:	
2019	\$ (7,158)
2020	(7,158)
2021	(7,158)
2022	(7,158)
2023	(7,158)
Thereafter	(5,010)

Actuarial assumptions. The total OPEB liability in the June 30, 2017 actuarial valuation was determined using the following actuarial assumptions, applied to all periods included in the measurement, unless otherwise specified:

Inflation	3.00 percent
Salary increases	3.25-18.50 percent, including wage inflation
Long-term Investment Rate of Return, net of OPEB plan investment expense, including inflation	N/A
Municipal Bond Index Rate Measurement Date Prior Measurement Date	3.56 percent 3.01 percent
Year FNP is projected to be depleted Measurement Date Prior Measurement Date	2017 2016
Single Equivalent Interest Rate, net of OPEB plan investment expense, including inflation Measurement Date Prior Measurement Date	3.56 percent 3.01 percent
Health Care Cost Trends Medicare Supplement Claims Pre-Medicare	7.75 percent for 2017 decreasing to an ultimate rate of 5.00 percent by 2023

Both pre-retirement and post-retirement mortality rates were based on the RP 2014 Healthy Annuitant Blue Collar Table projected with Scale BB to 2022, male rates set forward 1 year and adjusted by 106% for males at all ages, and females adjusted to 90% for ages less than 76, 95% for age 76, 105% for age 78 and 110% for ages 79 and greater. Post-disability mortality rates were based on the RP 2014 Disabled Retiree Mortality Table set forward 4 years for males and 3 years for females.

The demographic actuarial assumptions used in the June 30, 2017 valuation were based on the results of an actuarial experience study dated April 18, 2017.

The remaining actuarial assumptions (e.g., initial per capita costs, health care cost trends, rate of plan participation, rates of plan election, etc.) used in the June 30, 2017 valuation were based on a review of recent plan experience done concurrently with the June 30, 2017 valuation.

The plan had no assets as of the measurement date of 2017.

Discount rate. The discount rate used to measure the total OPEB liability at June 30, 2017 was 3.56 percent. Since the Prior Measurement Date, the Discount Rate has changed from 3.01% to 3.56%.

Since no trust was set up as of June 30, 2017, there was no projection of cash flows for the Plan and the Plan was projected to be depleted in 2017.

The discount rate determination will use a municipal bond rate to the extent the trust is projected to run out of money before all benefits are paid. The rate used, if necessary, for this purpose is the average of the Bond Buyer General Obligation 20-year Municipal Bond Index Rates during the month of June published at the end of each week by the Bond Buyer.

Sensitivity of the District's proportionate share of the net OPEB liability to changes in the discount rate. The following presents the District's proportionate share of the net OPEB liability, as well as what the District's proportionate share of the net OPEB liability would be if it were calculated using a discount rate that is 1-percentage-point lower (2.56 percent) or 1-percentage-point higher (4.56 percent) than the current discount rate:

· ·	1% Decrease		Discount Rate	1% Increase
	 (2.56%)		(3.56%)	 (4.56%)
Net OPEB liability	\$ 811,701	\$	790,816	\$ 775,263

Sensitivity of the District's proportionate share of the net OPEB liability to changes in the healthcare cost trend rates. The following presents the District's proportionate share of the net OPEB liability, as well as what the District's proportionate share of the net OPEB liability would be if it were calculated using healthcare cost trend rates that are 1-percentage-point lower or 1-percentage-point higher than the current healthcare cost trend rates:

Healthcare

		ricaldicale	
		Cost Trend	
		Rates	
	1% Decrease	Current	1% Increase
Net OPEB liability	\$ 730,372	\$ 790,816	\$ 859,820

OPEB plan fiduciary net position. The fiduciary net position for the OPEB plan was zero as of June 30, 2017, the measurement date. Therefore, no separately issued financials were prepared. Detailed information about the OPEB plan's fiduciary net position for June 30, 2018 and going forward will be available in separately issued financial reports available on the Mississippi Department of Finance and Administration's website.

Note 9 - Sixteenth Section Lands

Sixteenth section school lands, or lands granted in lieu thereof, constitute property held in trust for the benefit of the public schools. The school board, under the general supervision of the Office of the Secretary of State, has control and jurisdiction of said school trust lands and of all funds arising from any disposition thereof. It is the duty of the school board to manage the school trust lands and all funds arising therefrom as trust property. Accordingly, the board shall assure that adequate compensation is received for all uses of the trust lands, except for uses by the public schools. The following are the future rental payments to be made to the school district for the use of school trust lands. These future rental payments are from existing leases and do not anticipate renewals or new leases.

Year Ending	
June 30	 Amount
2019	\$ 9,985
2020	8,582
2021	3,550
2022	3,235
2023	3,235
2024 - 2028	16,176
2029 - 2033	14,876
2034 - 2038	8,802
Thereafter	5,359
Total	\$ 73,800

Note 10 - Prior Period Adjustments

A summary of significant Net Position/Fund Balance adjustments is as follows:

Exhibit B - Statement of Activities

Explanation	Amount
Implementation of GASB 75 - Net OPEB Liability	\$ 792,457
Total	\$ 792,457

Note 11 - Contingencies

Federal Grants – The school district has received federal grants for specific purposes that are subject to audit by the grantor agencies. Entitlements to these resources are generally conditional upon compliance with the terms and conditions of the grant agreements and applicable federal regulations, including the expenditure of resources for allowable purposes. Any disallowances resulting from the grantor audit may become a liability of the school district.

Note 12 - Risk Management

The school district is exposed to various risks of loss related to torts; theft of, damage to and destruction of assets; errors and omissions; injuries to employees; and natural disasters. The district carries commercial insurance for these risks. Settled claims resulting from these insured risks have not exceeded commercial insurance coverage in any of the past three fiscal years.

Note 13 - Effect of Deferred Amounts on Net Position

The unrestricted net position amount of (\$7,862,117) includes the effect of deferring the recognition of expenses and revenue associated with the net pension liability, the net OPEB liability and related account balances.

Note 14 - Subsequent Events

Events that occur after the Statement of Net Position date but before the financial statements are available to be issued must be evaluated for recognition or disclosure. The effects of subsequent events that provide evidence about conditions that existed at the Statement of Net Position date are recognized in the accompanying financial statements. Subsequent events which provide evidence about conditions that existed after the Statement of Net Position date require disclosure in the accompanying notes. Management of the School District evaluated the activity of the district through July 9, 2019, (the date the financial statements were available to be issued), and determined that no subsequent events have occurred requiring disclosure in the notes to the financial statements.

REQUIRED SUPPLEMENTARY INFORMATION

This page left blank intentionally.

UNION PUBLIC SCHOOL DISTRICT Budgetary Comparison Schedule for the General Fund For the Year Ended June 30, 2018

				Variano Positive (N		
	Budgeted	Budgeted Amounts		Original	Final	
	Original	Final	(GAAP Basis)	to Final	to Actual	
Revenues						
Local sources	\$ 1,227,981	1,209,812	1,209,812	(18,169)	0	
State sources	5,473,589	5,488,547	5,488,547	14,958	0	
Federal sources	63,703	72,243	72,243	8,540	0	
Sixteenth section sources	35,301	33,937	33,937	(1,364)	0	
Total Revenues	6,800,574	6,804,539	6,804,539	3,965	0	
Expenditures						
Instruction	4,219,434	4,199,434	4,199,486	20,000	(52)	
Support services	2,590,499	2,250,923	2,250,923	339,576) O	
Sixteenth section	7,150	5,194	5,194	1,956	0	
Total Expenditures	6,817,083	6,455,551	6,455,603	361,532	(52)	
Excess (Deficiency) of Revenues						
Over (Under) Expenditures	(16,509)	348,988	348,936	365,497	(52)	
Other Financing Sources (Uses)					•	
Operating transfers in	472,201	412,860	40,990	(59,341)	(371,870)	
Operating transfers out	(455,555)	(388,510)	(16,640)	67,045	371,870	
Total Other Financing Sources (Uses)	16,646	24,350	24,350	7,704	0	
Net Change in Fund Balances			373,286			
Fund Balances						
July 1, 2017			4,123,681			
June 30, 2018			\$ 4,496,967			

The notes to the required supplementary information are an integral part of this schedule.

Schedule of the District's Proportionate Share of the Net Pension Liability

PERS

Last 10 Fiscal Years

		2018	2017	2016	2015
District's proportion of the net pension liability (asset)		0.070901%	0.071083%	0.068973%	0.0665070%
District's proportionate share of the net pension liability (asset)	\$	11,786,153	12,697,199	10,661,865	8,011,192
District's covered payroll	_\$_	4,548,324	4,547,340	4,309,053	4,063,923
District's proportionate share of the net pension liability (asset) as a percentage of its covered payroll		259.13%	279.22%	247.43%	197.13%
Plan fiduciary net position as a percentage of the total pension liability		61.49%	57.47%	61.70%	67.21%

The notes to the required supplementary information are an integral part of this schedule.

The amounts presented for each fiscal year were determined as of the measurement date of 6/30 of the year prior to the fiscal year presented.

This schedule is presented to illustrate the requirement to show information for 10 years. However, GASB 68 was implemented in the FYE 6-30-15, and, until a full 10-year trend is compiled, the District has only presented information for the years in which information is available.

UNION PUBLIC SCHOOL DISTRICT Schedule of District Contributions PERS Last 10 Fiscal Years

	2018	2017	2016	2015
Contractually required contribution	\$ 711,285	\$ 716,361	716,206	678,678
Contributions in relation to the contractually required contribution	711,285	716,361	716,206	678,678
Contribution deficiency (excess)	0	0	0	0
District's covered payroll	\$ 4,516,095	4,548,324	4,547,340	4,309,067
Contributions as a percentage of covered payroll	15.75%	15.75%	15.75%	15.75%

The notes to the required supplementary information are an integral part of this schedule.

This schedule is presented to illustrate the requirement to show information for 10 years. However, GASB Statement 68 was implemented in the FYE 6-30-15, and, until a full 10-year trend is compiled, the District has only presented information for the years in which information is available.

Schedule of the District's Proportionate Share of the Net OPEB Liability

OPEB

Last 10 Fiscal Years

	2018
District's proportion of the net OPEB liability	0.10079109%
District's proportionate share of the net OPEB liability	\$ 790,816
Covered employee payroll	\$ 4,548,324
District's proportionate share of the net OPEB liability as a percentage of its covered employee payroll	17.39%
Plan fiduciary net position as a percentage of the total OPEB liability	0.00%

The notes to the required supplementary information are an integral part of this schedule.

The amounts presented for each fiscal year were determined as of the measurement date of 6/30 of the year prior to the fiscal year presented.

This schedule is presented to illustrate the requirement to show information for 10 years. However, until a full 10-year trend is compiled, the District has only presented information for the years in which information is available.

UNION PUBLIC SCHOOL DISTRICT Schedule of District Contributions OPEB Last 10 Fiscal Years

		2018
Contractually required contribution	\$	33,714
Contributions in relation to the contractually required contribution		33,714
Contribution deficiency (excess)	_	0
Covered employee payroll	\$	4,516,095
Contributions as a percentage of covered employee payroll		0.75%

The notes to the required supplementary information are an integral part of this schedule.

This schedule is presented to illustrate the requirement to show information for 10 years. However, GASB Statement 75 was implemented in the FYE 6-30-18, and, until a full 10-year trend is compiled, the District has only presented information for the years in which information is available.

UNION PUBLIC SCHOOL DISTRICT Notes to the Required Supplementary Information For the Year Ended June 30, 2018

Budgetary Comparison Schedule

(1) Basis of Presentation

The Budgetary Comparison Schedule presents the original legally adopted budget, the final legally adopted budget, the actual data on the GAAP basis, variances between the original budget and the final budget, and variances between the final budget and the actual data.

(2) Budget Amendments and Revisions

The budget is adopted by the school board and filed with the taxing authority. Amendments can be made on the approval of the school board. By statute, final budget revisions must be approved on or before October 15. A budgetary comparison is presented for the General Fund consistent with accounting principles generally accepted in the United States of America.

Pension Schedules

(1) Changes of assumptions

2015:

The expectation of retired life mortality was changed to the RP-2014 Healthy Annuitant Blue Collar Table projected to 2016 using Scale BB rather than the RP-2000 Mortality Table, which was used prior to 2015.

The expectation of disabled mortality was changed to the RP-2014 Disabled Retiree Table, rather than the RP-2000 Disabled Mortality Table, which was used prior to 2015.

Withdrawal rates, pre-retirement mortality rates, disability rates and service retirement rates were also adjusted to more closely reflect actual experience.

Assumed rates of salary increase were adjusted to more closely reflect actual and anticipated experience.

The price inflation and investment rate of return assumptions were changed from 3.50% to 3.00% and 8.00% to 7.75%, respectively.

2016:

The assumed rate of interest credited to employee contributions was changed from 3.50% to 2.00%.

2017:

The expectation of retired life mortality was changed to the RP-2014 Healthy Annuitant Blue Collar Mortality Table projected with Scale BB to 2022. Small adjustments were also made to the Mortality Table for disabled lives.

The wage inflation assumption was reduced from 3.75% to 3.25%.

Withdrawal rates, pre-retirement mortality rates, disability rates and service retirement rates were also adjusted to more closely reflect actual experience.

The percentage of active member disabilities assumed to be in the line of duty was increased from 6% to 7%.

UNION PUBLIC SCHOOL DISTRICT Notes to the Required Supplementary Information For the Year Ended June 30, 2018

(2) Changes in benefit provisions

2016:

Effective July 1, 2016, the interest rate on employee contributions shall be calculated based on the money market rate as published by the Wall Street Journal on December 31 of each preceding year with a minimum rate of one percent and a maximum rate of five percent.

(3) Method and assumptions used in calculations of actuarially determined contributions.

The actuarially determined contribution rates in the schedule of employer contributions are calculated as of June 30, two years prior to the end of the fiscal year in which contributions are reported (June 30, 2015 valuation for the June 30, 2017 fiscal year end). The following actuarial methods and assumptions were used to determine the most recent contribution rate reported in that schedule:

Actuarial cost method

Entry age

Amortization method

Level percentage of payroll, open

Remaining amortization period

33.9 years

Asset valuation method Price Inflation 5-year smoothed market 3.00 percent

Salary increase

3.75 percent to 19.00 percent, including inflation

Investment rate of return

7.75 percent, net of pension plan investment expense, including

inflation

OPEB Schedules

(1) Changes of assumptions

2017: The discount rate was changed from 3.01% for the prior Measurement Date to 3.56% for the current Measurement Date.

(2) Changes in benefit provisions

2017: None

(3) Methods and assumptions used in calculations of Actuarially Determined Contributions. The Actuarially Determined Contributions rates, as a percentage of payroll, used to determine the Actuarially Determined Contribution amounts in the Schedule of Employer Contributions are calculated as of the most recent Valuation Date. The following actuarial methods and assumptions (from the June 30, 2016 actuarial valuation) were used to determine contribution rates reported in that schedule for the year ending June 30, 2017:

Actuarial cost method

Entry age

Amortization method

Level dollar

Amortization period

30 years, open

Asset valuation method

Market Value of Assets

Price inflation

3 percent

Salary increases, including wage inflation

3.25 percent to 18.50 percent

Initial health care cost trend rates

Medicare Supplement Claims

7.75 percent

Pre-Medicare

Ultimate health care cost trend rates

UNION PUBLIC SCHOOL DISTRICT Notes to the Required Supplementary Information For the Year Ended June 30, 2018

Medicare Supplement Claims Pre-Medicare

5.00 percent

Year of ultimate trend rates

Medicare Supplement Claims

2022

Pre-Medicare

Long-term investment rate of return, net of pension plan investment expense, including

3.56 percent

price inflation

SUPPLEMENTARY INFORMATION

This page left blank intentionally.

UNION PUBLIC SCHOOL DISTRICT Schedule of Expenditures of Federal Awards For the Year Ended June 30, 2018

Federal Grantor/ Pass-through Grantor/ Program Title	Catalog of Federal Domestic Assistance No.	Pass-through Entity Identifying Number	Federal Expenditures
U.S. Department of Agriculture			
Passed-through Mississippi Department of Education:			
Child nutrition cluster:			
School breakfast program	10.553	185MS326N1099	\$ 163,220
National school lunch program	10.555	185MS326N1099	472,280
Total child nutrition cluster			635,500
Total passed-through Mississippi Department of Education			635,500
Total U.S. Department of Agriculture			635,500
U.S. Department of Education		,	
Passed-through Mississippi Department of Education:			
Title I - grants to local educational agencies	84.010	ES010A170024	263,087
Career and technical education - basic grants to states	84.048	VO48A170024	8,004
Rural education	84.358	ES358B170024	16,815
Supporting effective instruction - state grants	84.367	ES367A170023	10,000
Student support and academic enrichment program	84.424	ES424A170025	9,788
Total			307,694
Special education cluster:			
Special education - grants to states	84.027	H027A170108	205,770
•	84.173	H173A170113	4,954
Total special education cluster			210,724
Total passed-through Mississippi Department of Education			518,418
Total U.S. Department of Education			518,418
U.S. Department of Health and Human Services			
Passed-through Mississippi Department of Education:			·
Medical assistance program	93.778	1805MS5ADM	37,817
Total passed-through Mississippi Department of Education			37,817
Total U.S. Department of Health and Human Services			37,817
-	•		
Total for All Federal Awards			\$ 1,191,735

The notes to the Supplementary Information are an integral part of this schedule.

UNION PUBLIC SCHOOL DISTRICT Notes to the Supplementary Information For the Year Ended June 30, 2018

(1) Basis of Presentation

The accompanying schedule of expenditures of federal awards (the "Schedule") includes the federal award activity of the School District under programs of the federal government for the year ended June 30, 2017. The information in this Schedule is presented in accordance with the requirements of Title 2 U.S. Code of Federal Regulations Part 200, Uniform Administrative Requirements, Cost Principles, and Audit Requirements for Federal Awards (Uniform Guidance). Because the Schedule presents only a selected portion of the operations of the School District, it is not intended to and does not present the financial position, changes in net position, or cash flows of the School District.

(2) Summary of Significant Accounting Policies

Expenditures reported on the Schedule are reported on the modified accrual basis of accounting. Such expenditures are recognized following the cost principles contained in the Uniform Guidance, wherein certain types of expenditures are not allowable or are limited as to reimbursement. Negative amounts shown on the Schedule represent adjustments or credits made in the normal course of business to amounts reported as expenditures in prior years.

(3) Indirect Cost Rate

The School District has not elected to use the 10-percent de minimis indirect cost rate allowed under the Uniform Guidance.

(4) For each federal grant passed though the Mississippi Department of Education, the school district has elected to use the pass-through entity identifying number as provided by the Mississippi Department of Education for the most recent and significant grant year.

UNION PUBLIC SCHOOL DISTRICT Schedule of Instructional, Administrative and Other Expenditures - Governmental Funds For the Year Ended June 30, 2018

Expenditures	Total	Instruction and Other Student Instructional Expenditures	General Administrative	School Administration	Other
Salaries and fringe benefits Other	\$ 6,234,923 2,215,864	5,006,959 461,518	326,653 167,570	437,230 21,034	464,081 1,565,742
Total	8,450,787	5,468,477	494,223	458,264	2,029,823
Total number of students	925				
Cost per student	\$ 9,136	5,912	534	495	2,194

Notes to the schedule.

Instruction and Other Student Instructional Expenditures - includes the activities dealing directly with the interaction between teachers and students. Included here are the activities of teachers, teachers aides or classroom assistants of any type.

General Administration - includes expenditures for the following functions: Support Services - General Administration and Support Services - Business.

School Administration - includes expenditures for the following function: Support Services - School Administration.

Other - includes all expenditure functions not included in Instruction or Administration Categories.

Total number of students - the ADA report submission for month 9, which is the final submission for the fiscal year.

This page left blank intentionally.

OTHER INFORMATION

This page left blank intentionally.

Statement of Revenues, Expenditures and Changes in Fund Balances

General Fund

Last Four Years

UNAUDITED

		2018	2017*	2016*	2015*
Revenues					
Local sources	\$	1,209,812	1,205,763	1,227,399	1,112,728
State sources		5,488,547	5,419,690	5,416,678	5,364,448
Federal sources		72,243	102,946	140,782	51,212
Sixteenth section sources		33,937	16,464	110,208	84,095
Total Revenues		6,804,539	6,744,863	6,895,067	6,612,483
Expenditures					
Instruction		4,199,486	4,145,675	4,195,157	3,941,114
Support services		2,250,923	2,360,471	2,386,226	2,553,137
Sixteenth section		5,194	7,132	6,467	13,887
Facilities acquisition and construction		0	0	107,325	0
Total Expenditures		6,455,603	6,513,278	6,695,175	6,508,138
Excess (Deficiency) of Revenues					
Over (Under) Expenditures		348,936	231,585	199,892	104,345
Other Financing Sources (Uses)					
Sale of transportation equipment		0	0	0	1,600
Operating transfers in		40,990	45,719	56,698	55,707
Other financing sources		0	0	1,940	0
Operating transfers out	÷	(16,640)	(94,648)	(89,392)	(34,859)
Other financing uses		0	0	0	(61,752)
Total Other Financing Sources (Uses)		24,350	(48,929)	(30,754)	(39,304)
Net Change in Fund Balances		373,286	182,656	169,138	65,041
Fund Balances					
Beginning of Period		4,123,681	3,941,025	3,771,887	3,706,846
End of Period		4,496,967	4,123,681	3,941,025	3,771,887

^{*} Source - Prior year audit reports.

UNION PUBLIC SCHOOL DISTRICT Statement of Revenues, Expenditures and Changes in Fund Balances

All Governmental Funds Last Four Years

UNAUDITED

	2018	2017*	2016*	2015*
Revenues				
Local sources	\$ 1,400,532	1,390,647	1,413,445	1,309,154
State sources	5,865,850	5,691,746	5,533,052	5,472,794
Federal sources	1,032,819	1,031,768	1,418,620	1,157,220
Sixteenth section sources	34,117	16,649	110,409	84,303
Total Revenues	 8,333,318	8,130,810	8,475,526	8,023,471
Expenditures				
Instruction	4,821,875	4,644,699	4,864,853	4,437,948
Support services	3,020,366	2,929,418	2,750,385	2,848,665
Noninstructional services	530,104	520,613	490,870	528,158
Sixteenth section	6,869	9,912	19,049	16,742
Facilities acquisition and construction	0	0	107,325	0
Debt service			•	
Principal	42,000	112,000	60,000	58,000
Interest	29,573	6,742	7,042	9,362
Other	. 0	8,722	0	0
Total Expenditures	 8,450,787	8,232,106	8,299,524	7,898,875
Excess (Deficiency) of Revenues				
Over (Under) Expenditures	 (117,469)	(101,296)	176,002	124,596
Other Financing Sources (Uses)				
Proceeds of loans	0	807,000	0	0
Sale of transportation equipment	0	0	0	1,600
Operating transfers in	57,630	140,367	146,090	127,744
Other financing sources	0	0	1,940	0
Operating transfers out	(57,630)	(140,367)	(146,090)	(127,744)
Other financing uses	0	0	0	(61,752)
Total Other Financing Sources (Uses)	 0	807,000	1,940	(60,152)
Net Change in Fund Balances	(117,469)	705,704	177,942	64,444
Fund Balances				•
Beginning of Period	5,035,728	4,330,817	4,152,900	4,086,586
Increase (Decrease) in reserve for inventor	 (6,863)	(793)	(25)	1,870
End of Period	\$ 4,911,396	5,035,728	4,330,817	4,152,900
•.				

Source - Prior year audit reports.

REPORTS ON INTERNAL CONTROLS AND COMPLIANCE

This page left blank intentionally.

CHARLES L. SHIVERS, CPA, LLC

Certified Public Accountant

Post Office Box 2775 Ridgeland, MS 39158 Phone: 601.941.6649 Email: clscpa@bellsouth.net

INDEPENDENT AUDITOR'S REPORT ON INTERNAL CONTROL OVER FINANCIAL REPORTING AND ON COMPLIANCE AND OTHER MATTERS BASED ON AN AUDIT OF FINANCIAL STATEMENTS PERFORMED IN ACCORDANCE WITH GOVERNMENT AUDITING STANDARDS

Independent Auditor's Report

Superintendent and School Board Union Public School District

I have audited, in accordance with the auditing standards generally accepted in the United States of America and the standards applicable to financial audits contained in *Government Auditing Standards* issued by the Comptroller General of the United States, the financial statements of the governmental activities, each major fund, and the aggregate remaining fund information of Union Public School District, as of and for the year ended June 30, 2018, and the related notes to the financial statements, which collectively comprise Union Public School District's basic financial statements, and have issued my report thereon dated July 9, 2019.

Internal Control Over Financial Reporting

In planning and performing my audit of the financial statements, I considered Union Public School District's internal control over financial reporting (internal control) to determine the audit procedures that are appropriate in the circumstances for the purpose of expressing my opinions on the financial statements, but not for the purpose of expressing an opinion on the effectiveness of Union Public School District's internal control. Accordingly, I do not express an opinion on the effectiveness of Union Public School District's internal control.

A deficiency in internal control exists when the design or operation of a control does not allow management or employees, in the normal course of performing their assigned functions, to prevent, or detect and correct, misstatements on a timely basis. A material weakness is a deficiency, or a combination of deficiencies, in internal control, such that there is a reasonable possibility that a material misstatement of the entity's financial statements will not be prevented, or detected and corrected on a timely basis. A significant deficiency is a deficiency, or a combination of deficiencies, in internal control that is less severe than a material weakness, yet important enough to merit attention by those charged with governance.

My consideration of internal control was for the limited purpose described in the first paragraph of this section and was not designed to identify all deficiencies in internal control that might be material weaknesses or significant deficiencies. Given these limitations, during my audit I did not identify any deficiencies in internal control that I consider to be material weaknesses. However, material weaknesses may exist that have not been identified.

Compliance and Other Matters

As part of obtaining reasonable assurance about whether Union Public School District's financial statements are free from material misstatement, I performed tests of its compliance with certain provisions of laws, regulations, contracts, and grant agreements, noncompliance with which could have a direct and material effect on the determination of financial statement amounts. However, providing an opinion on compliance with those provisions was not an objective of my audit, and accordingly, I do not express such an opinion. The results of my tests disclosed no instances of noncompliance or other matters that are required to be reported under *Government Auditing Standards*.

Purpose of this Report

The purpose of this report is solely to describe the scope of my testing of internal control and compliance and the results of that testing, and not to provide an opinion on the effectiveness of the entity's internal control or on compliance. This report is an integral part of an audit performed in accordance with *Government Auditing Standards* in considering the entity's internal control and compliance. Accordingly, this communication is not suitable for any other purpose.

Charles I Shivers, CPA, LIC

Charles L. Shivers, CPA, LLC Ridgeland, MS July 9, 2019

CHARLES L. SHIVERS, CPA, LLC

Certified Public Accountant

Post Office Box 2775 Ridgeland, MS 39158 Phone: 601.941.6649 Email: clscpa@bellsouth.net

INDEPENDENT AUDITOR'S REPORT ON COMPLIANCE FOR EACH MAJOR FEDERAL PROGRAM AND REPORT ON INTERNAL CONTROL OVER COMPLIANCE REQUIRED BY THE UNIFORM GUIDANCE

Independent Auditor's Report

Superintendent and School Board Union Public School District

Report on Compliance for Each Major Federal Program

I have audited Union Public School District's compliance with the types of compliance requirements described in the *OMB Compliance Supplement* that could have a direct and material effect on each of Union Public School District's major federal programs for the year ended June 30, 2018. Union Public School District's major federal programs are identified in the summary of auditor's results section of the accompanying Schedule of Findings and Questioned Costs.

Management's Responsibility

Management is responsible for compliance with federal statutes, regulations, and the terms and conditions of its federal awards applicable to its federal programs.

Auditor's Responsibility

My responsibility is to express an opinion on compliance for each of Union Public School District's major federal programs based on my audit of the types of compliance requirements referred to above. I conducted my audit of compliance in accordance with auditing standards generally accepted in the United States of America; the standards applicable to financial audits contained in Government Auditing Standards, issued by the Comptroller General of the United States; and the audit requirements of Title 2 U.S. Code of Federal Regulations Part 200, Uniform Administrative Requirements, Cost Principles, and Audit Requirements for Federal Awards (Uniform Guidance). Those standards and the Uniform Guidance require that I plan and perform the audit to obtain reasonable assurance about whether noncompliance with the types of compliance requirements referred to above that could have a direct and material effect on a major federal program occurred. An audit includes examining, on a test basis, evidence about Union Public School District's compliance with those requirements and performing such other procedures as I considered necessary in the circumstances.

I believe that my audit provides a reasonable basis for my opinion on compliance for each major federal program. However, my audit does not provide a legal determination of Union Public School District's compliance.

Opinion on Each Major Federal Program

In my opinion, Union Public School District complied, in all material respects, with the types of compliance requirements referred to above that could have a direct and material effect on each of its major federal programs for the year ended June 30, 2018.

Other Matters

The results of my auditing procedures disclosed instances of noncompliance, which are required to be reported in accordance with Uniform Guidance and which are described in the accompanying Schedule of Findings and Questioned Costs as items [2018-001]. My opinion on the major federal program is not modified with respect to these matters

Union Public School District's response to the noncompliance findings identified in my audit is described in the accompanying Auditee's Corrective Action Plan. Union Public School District's response was not subjected to the auditing procedures applied in the audit of compliance and, accordingly, I express no opinion on the response.

Report on Internal Control Over Compliance

Management of Union Public School District is responsible for establishing and maintaining effective internal control over compliance with the types of compliance requirements referred to above. In planning and performing my audit of compliance, I considered Union Public School District's internal control over compliance with the types of requirements that could have a direct and material effect on each major federal program to determine the auditing procedures that are appropriate in the circumstances for the purpose of expressing an opinion on compliance for each major federal program and to test and report on internal control over compliance in accordance with the Uniform Guidance, but not for the purpose of expressing an opinion on the effectiveness of internal control over compliance. Accordingly, I do not express an opinion on the effectiveness of Union Public School District's internal control over compliance.

A deficiency in internal control over compliance exists when the design or operation of a control over compliance does not allow management or employees, in the normal course of performing their assigned functions, to prevent, or detect and correct, noncompliance with a type of compliance requirement of a federal program on a timely basis. A material weakness in internal control over compliance, such that there is a reasonable possibility that material noncompliance with a type of compliance requirement of a federal program will not be prevented, or detected and corrected, on a timely basis. A significant deficiency in internal control over compliance is a deficiency, or a combination of deficiencies, in internal control over compliance with a type of compliance requirement of a federal program that is less severe than a material weakness in internal control over compliance, yet important enough to merit attention by those charged with governance.

My consideration of internal control over compliance was for the limited purpose described in the first paragraph of this section and was not designed to identify all deficiencies in internal control over compliance that might be material weaknesses or significant deficiencies and therefore, material weaknesses or significant deficiencies may exist that were not identified. I did not identify any deficiencies in internal control over compliance that I consider to be material weaknesses. However, I identified certain deficiencies in internal control over compliance, as described in the accompanying Schedule of Findings and Questioned Costs as items [2018-001] that I consider to be a material weakness.

Union Public School District's response to the internal control over compliance findings identified in my audit are described in the accompanying Auditee's Corrective Action Plan. Union Public School District's response was not subjected to the auditing procedures applied in the audit of compliance and, accordingly, I express no opinion on the response.

The purpose of this report on internal control over compliance is solely to describe the scope of my testing of internal control over compliance and the results of that testing based on the requirements of the Uniform Guidance. Accordingly, this report is not suitable for any other purpose.

Charles L. Shivers, CPA, LLC

Charles L Shivers

Ridgeland, MS July 9, 2019 INDEPENDENT AUDITOR'S REPORT ON COMPLIANCE WITH STATE LAWS AND REGULATIONS

CHARLES L. SHIVERS, CPA, LLC

Certified Public Accountant

Post Office Box 2775 Ridgeland, MS 39158 Phone: 601.941.6649 Email: clscpa@bellsouth.net

INDEPENDENT AUDITOR'S REPORT ON COMPLIANCE WITH STATE LAWS AND REGULATIONS

Superintendent and School Board Union Public School District

I have audited the financial statements of the governmental activities, each major fund, and the aggregate remaining fund information of the Union Public School District as of and for the year ended June 30, 2018, which collectively comprise Union Public School District's basic financial statements and have issued my report thereon dated July 9, 2019. I conducted my audit in accordance with auditing standards generally accepted in the United States of America and the standards applicable to financial audits contained in *Government Auditing Standards*, issued by the Comptroller General of the United States.

Section 37-9-18(3)(a), Miss. Code Ann. (1972), states in part, "the auditor shall test to insure that the school district is complying with the requirements of Section 37-61-33(3)(a)(iii), Miss. Code Ann. (1972), relating to classroom supply funds." As required by the state legal compliance audit program prescribed by the Office of the State Auditor, I have also performed procedures to test compliance with certain other state laws and regulations. However, providing an opinion on compliance with all state laws and regulations was not an objective of my audit and, accordingly, I do not express such an opinion.

The results of my procedures performed to test compliance with the requirements of Section 37-61-33(3)(a)(iii), Miss. Code Ann. (1972), disclosed no instances of noncompliance.

Section 37-9-18(3)(b), Miss. Code Ann. (1972), states in part, "the auditor shall test to insure correct and appropriate coding at the function level. The audit must include a report showing the correct and appropriate functional level expenditure codes in expenditures by the school district."

The results of my procedures performed to test compliance with the requirements of Section 37-9-18(3)(b), Miss. Code Ann. (1972), disclosed no instances of noncompliance related to incorrect or inappropriate functional level expenditure coding.

As required by the state legal compliance audit program prescribed by the Office of the State Auditor, I have also performed procedures to test compliance with certain other state laws and regulations. However, providing an opinion on compliance with all state laws and regulations was not an objective of my audit and, accordingly, I do not express such an opinion.

The results of procedures performed to test compliance with certain other state laws and regulations and my audit of the financial statements did not disclose any instances of noncompliance with other state laws and regulations.

This report is intended solely for the information and use of the school board and management, entities with accreditation overview, federal awarding agencies, the Office of the State Auditor and pass-through entities and is not intended to be and should not be used by anyone other than these specified parties.

Charles L Shivers, CPA, LLC

Charles L. Shivers, CPA, LLC Ridgeland, MS July 9, 2019

SCHEDULE OF FINDINGS AND QUESTIONED COSTS

UNION PUBLIC SCHOOL DISTRICT Schedule of Findings and Ouestioned Costs For the Year Ended June 30, 2018

Section I: Summary of Auditor's Results

Financial Statements:

1. Unmodified Type of auditor's report issued on the basic financial statements:

2. Noncompliance material to the basic financial statements noted? No

3. Internal control over financial reporting:

a. Material weaknesses identified?

Significant deficiency identified that are not considered to be material weaknesses? None Reported

Federal Awards:

4. Type of auditor's report issued on compliance for major federal programs: Unmodified

5. Internal control over major programs:

> a. Material weaknesses identified? Yes

Significant deficiency identified that are not considered to be material weaknesses? None Reported

6. Any audit finding(s) disclosed that are required to be reported in accordance with

2 CFR 200.516(a)? Yes

7. Federal program identified as major program:

Child nutrition cluster

CFDA #:

10.553

CFDA #:

10,555

8. \$750,000 The dollar threshold used to distinguish between type A and type B programs:

9. Auditee qualified as a low-risk auditee? No

Section II: Financial Statement Findings

The results of my tests did not disclose any findings related to the financial statements that are required to be reported under the Government Auditing Standards.

Section III: Federal Award Findings and Questioned Costs

The results of my tests disclosed the following material weakness and matter of noncompliance.

2018-001

Program CFDA No.: 10.553, 10.555 CFDA program title: Child Nutrition Cluster

Passed through the Mississippi Department of Education

Compliance Requirement: Special Provisions – Paid Lunch Equity

CRITERIA: The school district is required to perform the paid lunch calculation annually for the Child Nutrition Cluster to determine whether the prices charged for student paid meals meets the requirement of the program.

CONDITION: At the end of the 2017 fiscal year, the federal program director failed to complete the paid lunch equity calculation to determine whether the prices charged for student paid meals for the 2018 fiscal year met the requirements of the program.

CAUSE: The cause of the condition was a failure to perform a required procedure.

EFFECT: The effect of the condition resulted in noncompliance with program requirements.

UNION PUBLIC SCHOOL DISTRICT Schedule of Findings and Questioned Costs For the Year Ended June 30, 2018

QUESTIONED COST: None


PREVALENCE: This is considered an isolated matter. REPEAT FINDING: This is not a repeat finding.

RECOMMENDATION: It is recommended that procedures be implemented to provide assurance that the paid lunch equity calculation is performed on an annual basis and prices charged for student paid meals are adjusted accordingly, if

necessary, to comply with program requirements.

VIEWS OF RESPONSIBLE OFFICIAL: In agreement.

AUDITEE'S CORRECTIVE ACTION PLAN



• Cultivating life-long learners who will compete in an ever-changing global society •

Mr. Tyler Hansford, Superintendent

Corrective Action Plan

July 9, 2019

As required by 2 CFR 200.511 (c), the Union Public School District has prepared and hereby submits the following corrective action plan for the findings included in the Schedule of Findings and Questioned Costs for the year ended June 30, 2018.

Finding 2018-001

Corrective Action Plan

- a. Contact person responsible for corrective action:

 Ruth Gainey, Director of Child Nutrition, 601-774-8257
- b. Description of correction action to be taken:

The Director of Child Nutrition will perform the paid lunch calculation annually for the Child Nutrition Cluster and submit the results to the Superintendent of Education on or before June 30, along with any recommendations for adjustments to the prices of student paid meals for the upcoming school year. The Board of Trustees shall consider any recommendations for increased meal prices at its regular July board meeting.

c. Anticipated completion date of corrective action: June 1, 2019

Sincerely,

Tyler C. Hansford

Superintendent of Education